

Johnson County, Kansas Community Health Needs Assessment

SMMC Primary Service Area June 2013



Community Health Needs Assessment Table of Contents

I Executive Summary II Methodology

- a) CHNA Scope & Purpose
- b) Local Collaborating CHNA parties...the identity of any and all organizations with which the organization collaborated and third parties that engaged to assist with the CHNA.
- c) CHNA & Town Hall Research Process... a description of the process & methods used to conduct the CHNA, a description of how the organization considered the input of persons representing the community, and an explanation of the process/criteria used in prioritizing such needs.
- d) Community Profile (Demographics/Economics)... a description of the community served by the facility and how the community was determined. TABS 1-2

III Community Health Status

- a) Town Hall CHNA Findings: Areas of Strengths & Areas to Change and/or Improve."
- b) County Health Area of Future Focus... a prioritized description of all of the community needs identified by the CHNA.
- c) Historical Health Statistics TAB 3-10

IV Inventory of Existing County Health Resources

a) Physician Manpower, Health Service Offerings, Detail Inventory of HC providers and Detail Listing local DOH.... a description of the existing health care facilities and other resources within the community available to meet the needs identified through the CHNA.

V Detail Exhibits

- a) Patient Origin & AHS Access to Care Data
- b) Town Hall Attendees, Notes & Feedback... who those persons are (with qualifications)
- c) Public Notice & News
- d) Primary Research Detail

I. Executive Summary

[SMMC community Health Needs Assessment]

I. Executive Summary

A community health assessment is a systematic method of identifying unmet health care needs of a population and identifying possible interventions to meet those needs.

This community health assessment provided the opportunity to:

- Assess the population's health status
- Highlight areas of unmet need
- Present the community's perspectives
- Provide improvement suggestions for possible interventions

The report includes secondary data from national, state and local databases and when appropriate and possible, comparative information is presented. It also includes primary data from Shawnee Mission Medical Center's Primary Service Area residents (23 zip code areas; 20 zips located in Johnson County and 3 zips in Wyandotte County KS) that encompasses the community's perspective.

Creating healthy communities requires a high level of mutual understanding and collaboration with community individuals and public health partner groups. The development of this assessment brings together community health leaders and providers along with local residents to research, prioritize county health needs and to document community health delivery successes. This health assessment will serve as the foundation for community health improvement efforts for next three years. This CHNA was a joint project among SMMC leadership, PSA community health leadership, Johnson County Department of Health & Environment and VVV Research & Development INC. from Olathe, KS

Key Demographic and Socioeconomic Profile findings:

- The population for SMMC's PSA equals 351,992 (Yr 2011) with a 5 year projected growth rate of 5.3%. SMMC's underserved area equals 91,370 residents with a 5 year growth rate of only 1.9%. SMMC's underserved area represents 5 zip code areas i.e. 66202, 66203, 66101, 66102 and 66103.
- SMMC's underserve area has 18.4% of all households making under \$15,000 per year versus 9.0% for all SMMC's PSA households.
- 13.6% of SMMC PSA's population identifies as Hispanic
- SMMC PSA's per capita income is \$34,854, considerably higher than SMMC's underserved area's per capita income of \$20,038

<u>Town Hall Community Health "Strengths" Cited from Shawnee Mission Medical</u> Center Primary Service Area (PSA) Johnson & Wyandotte Counties KS

- Availability & access of HC services
- Supportive Johnson County law enforcement
- School emphasis on wellness and prevention
- Good Quality of life
- Easy access to fresh fruits and vegetables
- Opportunities for physical activity; parks and trails
- Physicians (good selection)
- Health screenings / Good immunization rates
- Competition among health care providers; incentivizes health care systems to perform
- Lower smoking rates than other counties
- Higher education levels / Safe drivers
- Greater opportunity for charity care because we're a wealthier county more opportunity to provide

<u>CHNA "Health Priorities" Cited – SMMC PSA Johnson Co. KS.</u> Following is a summary list of Town Hall community needs. These needs will each be addressed in a CHNA Comprehensive Implementation Plan prepared by SMMC's PSA stakeholders

| | Johnson County KS (SMM) | C PS | A) | |
|-------|--|------------------------------------|--------------------------|----------|
| | Town Hall Community Health Needs Priori | ties N | = 27 | |
| # | HC Topics cited to either change or improve | Votes | % | Accum |
| | Total Town Hall Votes | 100 | 100% | |
| 1 | Better education on eating habits & nutrition * | 14 | 14.0% | 14.0% |
| 2 | More opportunity for – emphasize physical activity & wellness. * | 14 | 14.0% | 28.0% |
| 3 | Recruiting and retaining good doctors and nurses | 12 | 12.0% | 40.0% |
| 4 | Behavioral Health Service i.e. social work, psychology, counseling * | 11 | 11.0% | 51.0% |
| 5 | Need for additional Holistic Wellness programs | 9 | 9.0% | 60.0% |
| 6 | More doctors taking Medicaid * | 8 | 8.0% | 68.0% |
| 7 | Aging population; how to access Senior services (especially those who live alone) | 6 | 6.0% | 74.0% |
| 8 | Integrated data patient registration; common provider check ins | 5 | 5.0% | 79.0% |
| 9 | Uninsured funding * | 5 | 5.0% | 84.0% |
| Note: | * Johnson County Department of Health & Environment Co Improvement Plan YR 2011 Priorities: 1) Physical Activity / I Healthcare and 3) Substance Abuse / Mental Health. ** Of Intragration of Health services among providers, lack of av bilingual patient education, domestic violence and oral health | Nutrition ther item vareness | , 2) Acces s receivin | g votes: |

Key Community Health Needs Assessment Conclusions from secondary research)

- KS HEALTH RANKINGS: According to the 2012 RWJ County Health Rankings study, Johnson County ranks number one in the majority of areas of State of Kansas ranking (of 105 counties). Johnson County's lowest two rankings were in Morbidity – Quality of Life (11th) and Physical Environment – Environmental Quality (63rd).
- TAB 1: Johnson County's population has slightly increased over last 4 years (5.4%) Year 2006 to 2010. The number of persons per square mile in Johnson County is 1150
 very dense population compared to other Kansas counties. The percentage of people
 living 200% above the poverty level is also higher (84.4% to 65.5%) than Big 6 KS
 Norm composed of Johnson, Wyandotte, Douglas, Shawnee, Riley and Sedgwick
 counties.
- TAB 2: Johnson County unemployment is lower than KS state and Big 6 KS norm by 1 percent (5.3%). The percentage of families (3.6%) and children (7.1%) living below poverty level are lower as well.
- TAB 3: The percentage of students who graduate high school in Johnson County is higher than the state norm and Big 6 (87.7%). The percentage of students eligible for the free lunch program is much lower than the state norm (15.5% as compared to 47.4%).
- TAB 4: The percentage of low birth weight is similar to the state norm and other counties (6.3%). The percentage of births with prenatal care in the first three months (87.2%) and the percentage of mothers who initiate breastfeeding (85.8%) are both higher.
- TAB 5: Total hospital inpatient discharges (approximately 53,000) in Johnson County have fluctuated minimally over last 3 years. Surgical percentage has decreased slightly from 26.6% in FFY 2009 to 25.9% in FFY 2011.
- TAB 6: The number of persons served along with dollars spent on mental health, food assistance & energy assistance in Johnson County has increased substantially from 2009-2011. For example, food assistance rose from 13,996 (persons served) in Year 2009 to 21,932 in Year 2011.
- TAB 7: The percentage of excessive drinking (18%) and adults who are binge drinkers (16.7%) are higher than the state norm and Big 6 KS Norm. The percentage of obesity (24%) and physical inactivity (17%) are lower.
- TAB 8: Johnson County has a lower rate of uninsured (10%) compared to KS state and Big 6 KS norms (15%).
- TAB 9: Leading causes of death in Johnson County is Cancer and Heart disease.
 Mortality rates are higher than norm for Atherosclerosis.
- TAB 10: The percentage of adults 18 and older who received a flu shot during the past 12 months is slightly higher than the state norm (46.1%).

[SMMC community Health Needs Assessment]

II. Methodology a. CHNA Scope and Purpose

The new federal Patient Protection and Affordable Care Act requires that each registered 501(c)3 hospital conduct a Community Health Needs Assessment (CHNA) at least once every three years and adopt a strategy to meet community health needs. Any hospital who has filed a 990 is required to conduct a CHNA. IRS Notice 2011-52 was released in late fall of 2011 to give notice and request comments.

JOB #1: Meet/Report IRS 990 Required Documentation

- **1.** a <u>description of the community served</u> by the facility and how the community was determined;
- 2. a description of the process and methods used to conduct the CHNA;
- **3.** the <u>identity of any and all organizations</u> with which the organization collaborated and third parties that it engaged to assist with the CHNA;
- **4.** a <u>description of how</u> the organization considered the input of persons representing the community (e.g., through meetings, focus groups, interviews, etc.), who those persons are, and their qualifications;
- **5.** a <u>prioritized description of all of the community needs</u> identified by the CHNA and an explanation of the process and criteria used in prioritizing such needs; and
- **6.** a <u>description of the existing health care facilities and other resources within the community available to meet the needs identified through the CHNA.</u>

Section 501(r) provides that a CHNA must take into account input from persons who represent the broad interests of the community served by the hospital facility, including individuals with special knowledge of or expertise in public health. Under the Notice, the persons consulted must also include: Government agencies with current information relevant to the health needs of the community and representatives or members in the community that are medically underserved, low-income, minority populations, and populations with chronic disease needs. In addition, a hospital organization may seek input from other individuals and organizations located in or serving the hospital facility's defined community (e.g., health care consumer advocates, academic experts, private businesses, health insurance and managed care organizations, etc.).

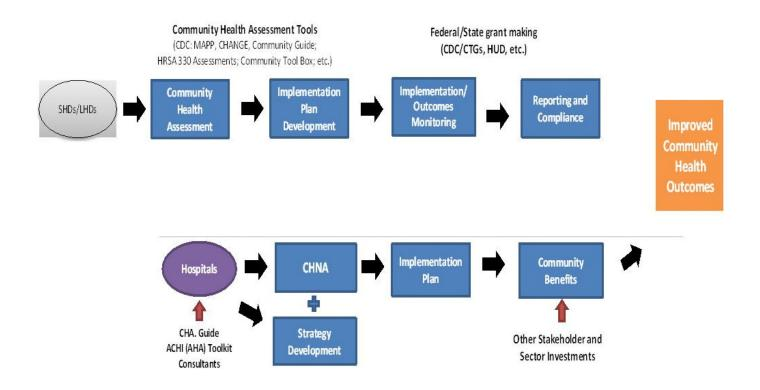
JOB #2: Making a CHNA Widely Available to the Public

The Notice provides that a CHNA will be considered to be "conducted" in the taxable year that the written report of the CHNA findings is made widely available to the public. The Notice also indicates that the IRS intends to pattern its rules for **making a CHNA** "widely available to the public" after the rules currently in effect for Form 990. Accordingly, an organization would make a **facility's written report** widely available by posting the final report on its website either in the form of (1) the report itself, in a readily accessible format, or (2) a link to another organization's website, along with instructions for accessing the report on that website. The Notice clarifies that an organization must post the CHNA for each facility until the date on which its subsequent CHNA for that facility is posted.

JOB #3: Adopt an Implementation Strategy by Hospital

Section 501(r) requires a hospital organization to adopt an implementation strategy to meet the needs identified through each CHNA. The Notice defines an "implementation strategy" as a written plan that addresses each of the needs identified in a CHNA by either (1) describing how the facility plans to meet the health need, or (2) identifying the health need as one that the facility does not intend to meet and explaining why the facility does not intend to meet it. A hospital organization may develop an implementation strategy in collaboration with other organizations, which must be identified in the implementation strategy. As with the CHNA, a hospital organization that operates multiple hospital facilities must have a separate written implementation strategy for each of its facilities.

Great emphasis has been given to work hand-in-hand with leaders from both hospitals and the local county health department. A common approach has been adopted to create the CHNA, leading to aligned implementation plans and community reporting.



IRS Notice 2011-52 Overview

Applicability of CHNA Requirements to "Hospital Organizations"

The CHNA requirements apply to "hospital organizations," which are defined in Section 501(r) to include (1) organizations that operate one or more state-licensed hospital facilities, and (2) any other organization that the Treasury Secretary determines is providing hospital care as its principal function or basis for exemption.

Under Section 501(r), a hospital organization is required to conduct a CHNA for each of its hospital facilities once every three taxable years. The CHNA must take into account input from persons representing the community served by the hospital facility and must be made widely available to the public. The CHNA requirements are effective for taxable years beginning after March 23, 2012. As a result, a hospital organization with a June 30 fiscal year end must conduct an initial CHNA for each of its hospital facilities by June 30, 2013, either during the fiscal year ending June 30, 2013 or during either of the two previous fiscal years.

Determining the Community Served

A CHNA must identify and assess the health needs of the **community served** by the hospital facility. Although the Notice suggests that geographic location should be the primary basis for defining the community served, it provides that the organization may also take into account the target populations served by the facility (e.g., children, women, or the aged) and/or the facility's principal functions (e.g., specialty area or targeted disease). A hospital organization, however, will not be permitted to define the community served in a way that would effectively circumvent the CHNA requirements (e.g., by excluding medically underserved populations, low-income persons, minority groups, or those with chronic disease needs).

Persons Representing the Community Served

Section 501(r) provides that a CHNA must take into account input from **persons who represent the broad interests of the community** served by the hospital facility, including individuals with special knowledge of or expertise in public health. Under the Notice, the persons consulted must also include: (1) government agencies with current information relevant to the health needs of the community and (2) representatives or members of medically underserved, low-income, and minority populations, and populations with chronic disease needs, in the community. In addition, a hospital organization may seek input from other individuals and organizations located in or serving the hospital facility's defined community (e.g., health care consumer advocates, academic experts, private businesses, health insurance and managed care organizations, etc.).

Required Documentation
The Notice provides that a hospital organization will be required to separately document the CHNA for each of its hospital facilities in a written report that includes the following information: 1) a description of the community served by the facility and how the community was determined; 2) a description of the process and methods used to conduct the CHNA; 3) the identity of any and all organizations with which the organization collaborated and third parties that it engaged to assist with the CHNA; 4) a description of how the organization considered the input of persons representing the community (e.g., through meetings, focus groups, interviews, etc.), who those persons are, and their qualifications; 5) a prioritized description of all of the community needs identified by the CHNA and an explanation of the process and criteria used in prioritizing such needs; and 6) a description of the existing health care facilities and other resources within the community available to meet the needs identified through the CHNA.

Making a CHNA Widely Available to the Public

The Notice provides that a CHNA will be considered to be "conducted" in the taxable year that the written report of the CHNA findings is made widely available to the public. The Notice also indicates that the IRS intends to pattern its rules for making a CHNA "widely available to the public" after the rules currently in effect for Forms 990. Accordingly, an organization would make a facility's written report widely available by posting on its website either (1) the report itself, in a readily accessible format, or (2) a link to another organization's website, along with instructions for accessing the report on that website. The Notice clarifies that an organization must post the CHNA for each facility until the date on which its subsequent CHNA for that facility is posted.

How and When to Adopt an Implementation Strategy

Section 501(r) requires a hospital organization to adopt an implementation strategy to meet the needs identified through each CHNA. The Notice defines an "implementation strategy" as a written plan that addresses each of the needs identified in a CHNA by either (1) describing how the facility plans to meet the health need, or (2) identifying the health need as one that the facility does not intend to meet and explaining why the facility does not intend to meet it. A hospital organization may develop an implementation strategy in collaboration with other organizations, which must be identified in the implementation strategy. As with the CHNA, a hospital organization that operates multiple hospital facilities must have a separate written implementation strategy for each of its facilities.

Under the Notice, an implementation strategy is considered to be "adopted" on the date the strategy is approved by the organization's board of directors or by a committee of the board or other parties legally authorized by the board to act on its behalf. Further, the formal adoption of the implementation strategy must occur by the end of the same taxable year in which the written report of the CHNA findings was made available to the public. For hospital organizations with a June 30 fiscal year end, that effectively means that the organization must complete and appropriately post its first CHNA no later than its fiscal year ending June 30, 2013, and formally adopt a related implementation strategy by the end of the same tax year. This final requirement may come as a surprise to many charitable hospitals, considering Section 501(r) contains no deadline for the adoption of the implementation strategy.

II Methodologyb) Collaborating CHNA parties

Working together to improve community health takes collaboration. Listed below is an in depth profile of the local hospitals & Health Department CHNA partners:

Shawnee Mission Medical Center

9100 W. 74th Street Shawnee Mission, KS 66204

Phone: 913-676-2000

CEO: Ken Bacon

Shawnee Mission Medical Center (SMMC) is a 504-bed facility with nearly 20,000 inpatient admissions and more than 200,000 outpatient admissions annually. SMMC has the busiest emergency department in Johnson County, the area's first accredited Chest Pain Emergency Center, a nationally recognized Center for Women's Health and delivers more babies each year than any other hospital in the metropolitan area. SMMC employs more than 2,900 local residents and supports an exceptional staff of 700 physicians representing 50 medical specialties, the largest medical staff in Kansas City. Visit us on the Web at *ShawneeMission.org*.

Mission Statement:

Improving Health Through Christian Service.

Vision Statement:

Shawnee Mission Medical Center will be a regional destination for wellness, hope and healing, attracting customers seeking unsurpassed clinical quality, exceptional value and compassionate care for the whole person, following the example of Christ's healing ministry.

Values:

Respect

Integrity

Service

Excellence

Stewardship

b) Collaborating CHNA Parties (continue)

<u>Government of Johnson County KS – Department of Health and</u> Environment

Director: Lougene Marsh

Locations: 11875 S. Sunset Drive, Suite 300 Olathe, KS 66061

11811 S. Sunset Drive, Suite 2700, Olathe, KS 66061

6000 Lamar, Suite 600 Mission, KS 66202

Vision: Leading the Way to a Healthier Community

Mission: To Prevent Disease and to Protect and Promote the Health of the Community

Services:

WIC (Women, Infants and Children)

WIC is a nutrition program that provides nutrition and health education, healthy food and other services to Kansas families who qualify. WIC stands for Women, Infants and Children.

WIC's goal is to help keep pregnant and breastfeeding women, new moms, and kids under age 5 healthy. To do this, WIC provides:

- Personalized nutrition information and support
- Checks to buy healthy food
- Tips for eating well to improve health
- Referrals for services that can benefit the whole family

WIC also offers immunization screening and referral, breastfeeding support, and nutrition and health classes on a variety of topics including meal planning, maintaining a healthy weight, picky eaters, caring for a new baby, shopping on a budget and more.

Child Care Licensing

The Johnson County Department of Health and Environment's Child Care Licensing division works with all child care providers in Johnson County. According to Kansas Child Care Licensing Law, anyone providing care for children other than those related by blood, marriage, or adoption, must be licensed with the Kansas Department of Health and Environment. Click on the links below for more information about child care licensing, classes and resources for child care providers and parents.

Immunization Program

Clients 18 years and younger with private health insurance are required to provide documentation of immunization coverage. Immunization questions? Call (913) 826-1261 and leave a message.

Immunization Clinic Hours (Olathe & Mission):

- Monday 8:00 a.m. 4:00 p.m.
- Tuesday 10:00 a.m. 6:30 p.m.
- Wednesday 8:00 a.m. 4:00 p.m.
- Thursday 8:00 a.m. 4:00 p.m.
- 1st, 3rd and 5th Friday 8:00 a.m. 4:00 p.m.
- 2nd and 4th Friday 8:00 a.m. 12:00 p.m.

Pregnancy Services

Pregnancy Testing/Family Planning

The Johnson County Department of Health and Environment assists individuals or couples with the timing and spacing of pregnancies; provides counseling and contraceptive services; assists with infertility and identifying other medical problems; and improves knowledge about reproduction and the prevention of sexually transmitted diseases. Family planning services are available on a walk-in basis.

Prenatal Services

Women who receive prenatal care experience healthier pregnancies. The Johnson County Department of Health and Environment has a skilled staff to meet the needs of both mother and baby prior to delivery. Prenatal services are available by appointment only at the Olathe clinic (11875 S. Sunset Drive, Ste. 300). In-home assessments, counseling and education are also available. Proof of Johnson County residency is required. **For information or an appointment, call (913) 826-1200.**

Postpartum Services

Registered Nurses from the Outreach Nurse Program are available for in-home, office or community site visits with new mothers and infants who live in Johnson County. Nurses provide physical assessments, weight checks and education/counseling. Proof of Johnson County residency is required. For information or an appointment, call (913) 826-1200.

<u>Targeted Case Management for Pregnant and Parenting</u> Adolescents

This program provides free case management for pregnant and parenting adolescents age 21 or younger who live in Johnson County and are enrolled in Medicaid. A case manager will help with setting and reaching goals in several life areas, including: daily living situations, education/training, employment, finances, key relationships, parenting, health, empowerment. For more information, call (913) 477-8367 or (913) 477-8440.

- Kansas Pertussis Reporting Form
- Kansas Varicella (Chickenpox) Reporting Form
- <u>List of Reportable Diseases in Kansas</u>
- <u>Kansas Notifiable Disease Form for healthcare providers, hospitals, and laboratories.</u>
- Disease Reporting for Clinicians
- Exclusion Recommendations
- Disease Regulations

Rabies and Animal Bites:

- Facts
- Testing
- Animal Bite Investigation report form
- Compendium of Animal Rabies Prevention & Control 2011

Other Services:

The Johnson County Department of Health and Environment offers a variety of programs and services to meet the health and wellness needs of the community. Click on the links below for more specific information about each one.

- Access to Healthy Food
- Administration & Billing
- Adolescent Health and Development
- Adult/Senior Services
- Blood Pressure Clinic Schedule 2012
- Blood Pressure Clinic Schedule 2013
- Chronic Disease Risk Reduction
- Community Health Assessment and Improvement Plan
- Continuing Nurse Education
- Emergency Preparedness
- Resources for Schools
- Safe Kids Johnson County
- Student Internships

b) Collaborating CHNA Parties (continue)

CREATION Health Vision 2015 is to demonstrate health & wellness value to communities through education, employee health improvement and the patient care process. This committee's work will support SMMC's Mission to be the regional leader for healthy living for associates, physicians, patients, employers and our community.

As a regional leader in promoting healthy living Creation Health will be a resource for:

- Creating programs and services for our communities based on the CREATION Health principles.
- Improving health by promotion and integration of healthy lifestyle programs and services that focus on:
 - Improving health and quality of life
 - Containing costs
 - Changing our culture

Top 5 Creative Health strategies:

- Provide delicious healthy food for all our communities: patients, associates, community
- Promote Associate Wellness
- Build relationships with our employers
- Promote Physician wellness program
- Create Integrated wellness program

SMMC CREATION Health Committee:

- Leslie Mackey chair (Mgr, Life Dynamics)
- Robin Harrold Executive
- Trevor Wright Executive
- Doug Spear Marketing Director
- Mark Stoddart Spiritual Wellness
- Lana Deason Compensation & Benefits Mgr
- Juliet Stoddart Associate Wellness Coordinator
- Cathy Diagiacinto
 — Director, Corporate Care & Urgent Care
- Susan Larcom Director, Nutrition Services

- Chris Laskero Quality Mgr, Nutrition Services
- Bill Crooks Good Foods Good Futures, Nutrition Services
- Michael Quarles
 Executive Chef, Nutrition Services
- Greg Sweat, MD–SMPG Medical Director
- Jane Murray, MD Holistic Health Consultant
- Megan Schlick, ND Naturopathic Doctor, SMHC
- Sandy Anderson, RN Diabetes Education Mgr
- Robin Patykiewicz Manager, Retail Services
- Troshynski-Brown, Stacia Physical Therapy



b) Collaborating CHNA Parties (continue)

Consultant Qualifications

VVV Research & Development, Inc.

Company Profile: 601 N. Mahaffie, Olathe, KS 66061-6431 (913) 302-7264

VINCE VANDEHAAR, MBA

Principal Consultant & Owner of VVV Research & Development, Inc.

VVV Research & Development, Inc. was incorporated on May 28th 2009. VVV Research & Development, consultants have in-depth experience helping hospitals work with local Health Departments to engage community residents & leaders to identify gaps between existing health community resources & needs, and construct detailed strategies to meet those needs - while still adhering to the hospital's mission and budget. Over the past 20 years, Vandehaar has completed over 35 comprehensive Baldrige aligned Community Health Needs Assessments and was contracted to facilitate this community health needs assessment.

Vince Vandehaar, MBA is actively involved in the Kansas City community. He is a member the Greater Kansas City Employee Benefits Association, the Society for Healthcare Strategy & Market Development, the American Marketing Association Kansas City Chapter, and Co-Chair of the AMA Kansas City Healthcare Special Interest Group. In addition to these roles, from 2000 to 2008, Vince served as the state chairman for MHA's Data Committee and was a member of KHA's Data Taskforce.

Collaborating Consultants

Amanda Burian - VVV Research & Development, INC Shelly Mathews – VVV Research & Development, INC Project Planning Analysts

c) CHNA & Town Hall Research Process

Shawnee Mission Medical Center's (SMMC) Community Health Needs Assessment process began in the summer of 2012. At that time an inquiry was made by Robin Harrold and Shannon Cates, from SMMC Administration to VVV Research & Development to explore the possibility of conducting a comprehensive IRS aligned CHNA. An introduction meeting was held on 9/4/12 with VVV Research & Development staff to review the following items: VVV Research & Development CHNA experience, CHNA requirements (in-depth regulations), CHNA development steps / options to meet IRS requirements, and next steps after option approval.

VVV CHNA Deliverables:

- Confirm Shawnee Mission Medical Center service area meets 75/25 % patient origin rule,
- Uncover/Document Basic Secondary Research Health of County. Organized by 10 TABS.
- Conduct Town Hall Meeting to discuss secondary data and uncover/prioritize county health needs,
- Report CHNA primary Research (with valid N), and
- Prepare and publish IRS-aligned CHNA report to meet requirements.

(NOTE: To ensure proper (75/25%) Town Hall representation, the following patient origin 3 years summary was generated. For SMMC, both Johnson and Wyandotte Counties (KS) zips noted below will need to be collected and reported to determine primary service area (PSA) health needs.)

| Shawnee I | Mission | Medical | Center | | | | | |
|-------------------|--------------|---------------|---------------|------------|--------------------|----------|------|-------|
| Defined ba | sed on | historic | al IP/OP | /ER p | atient origii | n | | |
| | Others | % | | | | | | |
| Inpatient | | | | | | | | |
| -FFY 2011 | 80.1% | 23932 | 14581 | 60.9% | 4594 | 19.2% | 4757 | 19.9% |
| -FFY 2010 | 79.6% | 24033 | 14839 | 61.7% | 4298 | 17.9% | 4896 | 20.4% |
| -FFY 2009 | 80.1% | 23097 | 14324 | 62.0% | 4184 | 18.1% | 4589 | 19.9% |
| Emergency | | | | | | | | |
| -FFY 2011 | 88.5% | 52132 | 34423 | 66.0% | 11710 | 22.5% | 5999 | 11.5% |
| -FFY 2010 | 89.1% | 47097 | 31853 | 67.6% | 10094 | 21.4% | 5150 | 10.9% |
| -FFY 2009 | 89.5% | 42806 | 29434 | 68.8% | 8893 | 20.8% | 4479 | 10.5% |
| NOTE: * SMMC ha | s 23 zips ma | king up their | PSA, 3 from W | yandotte a | and 20 from Johnso | n County | | |
| Source: KS Hos | spital Asso | <u> </u> | | | | | | |

The following chart (calendar of events) outlines approved Shawnee Mission Medical Center CHNA roles & responsibilities:

SMMC CHNA Project Calendar

VVV Research & Development INC Timeline & Roles 9/4/12

| Date (Start-Finish) | LEAD | Task |
|------------------------------|------------|--|
| Tues 9/4/12 | VVV / EW | Hold Kickoff CHNA meeting - @ SMMC |
| | | Determine Top SMMC PSA zips. Buy Household PSA area (SMMC) |
| Thurs 9/06/12 | VVV | either PO box addresses / proper |
| | | Prepare Draft Paper/online CHNA survey. Send out paper file for |
| Wed 9/12/12 | VVV | review |
| | | Create Name/Address file of CHNA local participants. Determine |
| Wed 9/12/12 | SMMC | interest level of area healthcare leaders. |
| | | Find KHA CD's. Send copy of Hospital report (documentation |
| Due by Friday 9/7/12 NOON. | | patient draw PSA) 2009-11 IP/OP reports PO101E, PO202E, |
| Send xls to VVV | SMMC | PO103zip, OP TOT223E. |
| 04 0040 | | Prepare unique files of Basic_CHNAInfo_SMMC. Start to collect |
| Sept 2013 | ALL | Community Resource data. |
| | | Prepare/send out PR story to local media announcing upcoming |
| | | Town Halls plus survey (4). Send hospital/Dept of HLTH invite to |
| | | REQUIRED local list (Each hospital will use your data file and use |
| 09/27/13 | VVV | VVV letter on your letterhead). |
| | | FIELD WORK: Mail CHNA Primary Research (Paper survey with |
| Surveys Out 1/5/13, due back | | online link) to PSA residents. Send 2500 per PSA want 500+ |
| by Oct 31,13 | VVV | returns. |
| | | Conduct conf call. Review Secondary Health Info Data items for |
| 11/09/13 | VVV / SMMC | your PSA. |
| L | | Conduct SMMC Town Hall meeting. Conduct Community |
| Tues Nov 13th 5:30-7pm @ | A.11 | Roundtables - Review Basic CHNA info RANK priorities. |
| Matt Ross Comm CTR | All | |
| On or before 2/14/13 | VVV | Complete Analysis - Draft #1 CHNA - |
| | | |
| On or before 3/31/13 | VVV | Produce & Release CHNA report Post online. |
| | | Hold Board Meetings discuss CHNA needs, adopt an |
| After 3/31/13 | SMMC | implementation strategy and communicate YOUR plan. |
| | | 1 - |

To meet IRS aligned CHNA requirements, a four-phase methodology was reviewed and approved as follows:

Phase I – Discovery: Conduct a 30 minute conference call with CHNA hospital client and County Health Department. Review / confirm CHNA calendar of events, explain / coach client to complete required participants database and schedule / organize all Phase II activities.

Phase II – QUANTIFY Community Need:

A) Conduct secondary research to uncover the following historical community health status for PSA. Use KS Health Matters, a joint venture between KHA and KHDE, Vital Statistics, County Health Rankings, etc. to document "current state" of county health organized as follows:

| KANSAS HEALTH Matters |
|--|
| TAB 1. Demographic Profile |
| TAB 2. Economic/Business Profile |
| TAB 3. Educational Profile |
| TAB 4. Maternal and Infant Health Profile |
| TAB 5. Hospitalization / Providers Profile |
| TAB 6. Behavioral Health Profile |
| TAB 7. Risk Indicators & Factors |
| TAB 8. Uninsured Profile |
| TAB 9. Mortality Profile |
| TAB 10. Preventative Quality Measures |

B) Gather historical primary research to uncover public health needs, practices and perceptions for hospital primary service areas. Note: Use existing Johnson County Department of Health & Environment Community Health Improvement Plan YR 2012-17 findings to supplement secondary research.

<u>Phase III – QUALIFY Community Need</u>: Conduct 90 minute Town Hall meeting with required county PSA residents. (Note: At SMMC's Town Hall meeting, CHNA secondary data was reviewed, facilitated group discussions occurred, and a group ranking activity to determine the most important community health needs was administered. SMMC Town Hall attendees represented minority populations, medically underserved and low income community areas.)

<u>Phase IV - Complete data analysis & create comprehensive Community Health</u> <u>Needs Assessment.</u> Post CHNA report findings to meet IRS CHNA criteria.

After consideration of CHNA stakeholders (sponsoring hospital & local health department) the CHNA Basic option was selected with the following project schedule:

| Phase I: Discovery | September 2012 |
|---|-------------------|
| Phase II: Secondary/Primary Research | Sept-Oct 2012 |
| Phase III: Town Hall Meeting | November 13, 2012 |
| Phase IV: Prepare / Release CHNA report | February 2013 |

Detail CHNA development steps include:

| Steps to Conduct C | ommunity Health Needs Assessment |
|---|---|
| | Development Steps |
| Step # 1 Commitment | Determine interest level of area healthcare leaders (Hospital, Health Dept, Mental Health Centers, Schools, Churches, Physicians etc), hold community meeting. |
| | Propers brief Community Health Needs Assessment Plan |
| Step # 2 Planning | Prepare brief Community Health Needs Assessment Plan - list goals, objectives, purpose, outcome, roles, community involvement, etc. Hold Community Kick-off meeting. |
| | |
| Step # 3 Secondary Research | Collect & Report Community Health Published Facts. Gather data health practice data from published secondary research sources i.e. census, county health records, behavioral risk factors surveillance, etc. |
| | Conduct Community Roundtable (Qualitative Research). |
| Step # 4a Primary Research | Review Secondary Research (Step3) with Community Stakeholders. Gather current opinions and identify health needs. |
| Step # 4b Primary Research <optional></optional> | Collect Community Opinions. (Quantitative Research). Gather current opinions (Valid sample size) regarding community health needs and healthcare practices. If appropriate, conduct Physician Manpower Assessment to determine FTE Physician need by specialty. |
| Steps# 5 Reporting | Prepare/Present comprehensive Community Health Needs Assessment report (to community leaders) with Recommended Actions to improve health. < Note: Formal report will follow IRS Notice 2011-52 regs > |

Overview of Town Hall Community Priority Setting Process

Each community has a wealth of expertise to be tapped for CHNA development. For this reason, a town hall is the perfect forum to gather community insight and provide an atmosphere to objectively consensus build and prioritize county health issues.

All Town Hall priority-setting and scoring processes involve the input of key stakeholders in attendance. Individuals and organizations attending the Town Halls were critically important to the success of the CHNA. The following list outlines partners invited to Town Hall: local hospital, public health community, mental health community, free clinics, community-based clinics, service providers, local residents, community leaders, opinion leaders, school leaders, business leaders, local government, faith-based organizations and persons (or organizations serving them), people with chronic conditions, uninsured community members, low income residents, and minority groups.


Johnson County's Town Hall, sponsored on behalf of Shawnee Mission Medical Center, and was held over dinner on Tuesday November 13st, 2012 at Matt Ross Community Center, Overland Park KS. Vince Vandehaar, Shelley Mathews and Amanda Burian facilitated this 1 $\frac{1}{2}$ hour session with over thirty required community attendees. (Note: a detail roster of Town Hall attendees is listed in Section V a.)

The following Town Hall agenda was conducted:

- 1. Welcome & Introductions
- 2. Review purpose for the CHNA Town Hall and roles in the process
- 3. Present / Review of historical County Health Indicators (10 TABS)
- 4. Facilitate Town Hall participant discussion of data (probe health strengths / concerns). Reflect on size and seriousness of any health concerns sited and discuss current community health strengths.
- 5. Engage Town Hall participants to rank health needs (using 4 dots to cast votes on priority issues). Tally & rank top community health concerns cited.
- 6. Close meeting by reflecting on the health needs / community voting results. Inform participants on "next steps".

At the end of each Town Hall session, VVV encouraged all community members to continue to contribute ideas to both hospital and health department leaders via email or personal conversations.

< NOTE: To review detail Town Hall discussion content, please turn to Section V for detail notes of session and activity card content reporting of open end comments.>





Community Health Needs Assessment (CHNA) Town Hall Discussion Agenda

- I. Opening/Introductions (10 min.)
- II. Review CHNA Purpose and Process (10 min.)
- III. Review Current County "Health Status" Secondary data by 10 TAB categories Primary Research JO CO SMMC surveys N= 626 (35 min.)
- IV. Collect Community Health Perspectives Hold community voting activity: Determine MOST important health areas (30 min.)
- V. Close/Next Steps (5 min.)

Much more than medicine.



Introduction: **Background and Experience**



Vince Vandehaar, MBA VVV Research & Development INC Olathe KS 913 302-7264

Professional Consulting Services: Strategic Planning, Marketing Management, Business Research & Development Focus: Strategy, Research, Deployment

Adjunct Professor – Marketing/Health Administration – 24+ years Webster University (1988-present) Rockhurst University (2010-present)

Past Experience: Tower Perrin Tillinghast, BCBSKC, Saint Luke's Health

Amanda Burian, MBA Business Development Analyst Shelley Mathews, MHA Business Development Analyst

Much more than medicine.

SHAWNEE MISSION 55 HER

Town Hall Participation (You)

- ALL attendees welcome to share. Parking Lot
- There are no right or wrong answers.
- Only one person speaks at a time.
- Please give truthful responses.
- Have a little fun along the way.

Much more than medicine.

SHAWNEE MISSION 5 MEDICAL CEN



I. Introductions: A conversation with the community. Community members and organizations invited to CHNA Town Hall

Consumers: Uninsured/underinsured people, Members of at-risk populations, Parents, caregivers and other consumers of health care in the community, and Consumer advocates.

Community leaders and groups: The hospital organization's board members, Local clergy and congregational leader Presidents or chairs of civic or service classe. Chairmer of commerce, veterans organizations, Lions, Rotary, etc., Representa-from businesses – owners/COS of large businesses (local or large corporations with local branches), Business peop merchants (e.g., who sell tobacco, clasholo, or other drugh, Representatives from organized labor, Political, appointed elected officials, Foundations, United Way organizations. And other "community leaders."

Public and other organizations: Public health officials, Directors or staff of health and human service organizations City/Community planners and development officials, individuals with business and economic development experience, Welfare and social service agency staff plousing advocates - administrators of housing programs: homeless shelters, low-income-family housing and senior housing Education officials and staff - school superintenders), principals and staff-school, separatements, principals and staff-school, separatements, principals and staff school superintenders, principals and staff-step, public staffey officials, Staff from state and area agencies on aging, Law enforcement agencies - Chiefs of police, Local colleges and universities, Coalitions working on health or other issues.

homes and home-based and community-based services, Leaders from Catholic Charities and other faith-based service providers, Mental health providers, Oral health providers, Health insurers, Parish and congregational nursing programs, Other health

Much more than medicine."

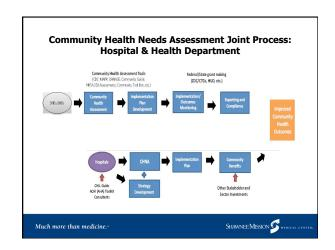
SHAWNEE MISSION 55 HEDE

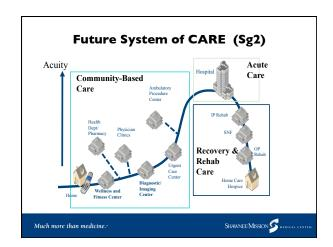
II. Review CHNA Purpose & Process Why conduct Community Health Needs Assessment?

- To determine health-related trends and issues of the community.
- To understand/evaluate health delivery programs in place.
- To develop strategies to address unmet health needs.
- To meet Federal requirements both local hospital and Health Department.

Much more than medicine.

SHAWNEE MISSION 5 NED



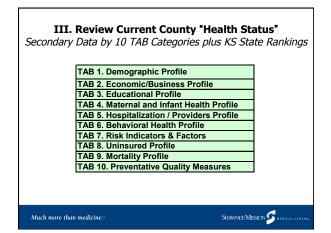



Required Written Report IRS 990 Documentation

- A <u>description of the community served</u>
- A <u>description of the CHNA process</u>
- The <u>identity of any and all organizations & third parties</u> which collaborated to assist with the CHNA
- A <u>description of how</u> the organization considered the input of persons representing the community (e.g., through meetings, focus groups, interviews, etc.), who those persons are, and their qualifications
- A <u>prioritized description of all of the community needs</u> identified by the CHNA
- A description of the existing health care facilities and other resources within the community available to meet the needs identified through the CHNA.

Much more than medicine."

SHAWNEE MISSION 55 MEDICAL CENT





IV. Community Health Perspectives Your Thoughts and Opinions?

- 1. Tomorrow: What is occurring or might occur that affects the health of our community?
- 2. Today: What are the strengths of our community that contribute to health?
- 3. Today: Are there health care services in your community/neighborhood that you feel need to be improved and/or changed?

SHAWNEE MISSION 5 MEDICAL C

Have We Forgotten Anything?

- A.Aging Services
- B.Chronic Pain Management
- c.Dental Care/Oral Health
- D. Developmental Disabilities
- E.Domestic Violence,
- F.Early Detection & Screening
- _{G.}Environmental Health
- ${\tt q.}\textbf{Exercise}$
- н.Family Planning I.Food Safety J.Health Care Coverage к.Health Education
- L.Home Health

- м.Hospice
- N.Hospital Services
- o.Maternal, Infant & Child Health
- P.Nutrition
- R.Pharmacy Services
- s.Primary Health Care
- T.Public Health
- u.School Health v.Social Services
- w.Specialty Medical Care Clinics
- x.Substance Abuse y.Transportation
- z. Other _

SHAWNEE MISSION 55 HEDIO

Community Health Needs Assessment

Next Steps

Vince Vandehaar, MBA 913-302-7264 vw@VandehaarMarketing.com

Much more than medicine.

SHAWNEE MISSION 5 MEDICAL



d. Community Profile (a description of community served)

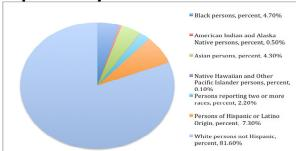
Johnson County KS Community Profile

Demographics

The population of Johnson County KS was estimated to be 552,991 in 2011, and had a 1.6% increase in population from 2010–2011.¹ SMMC's PSA represents 23 zips, with 20 located in Johnson County and 3 in Wyandotte County KS. *SMMC's underserved area represents 5 zip code areas i.e. 66202, 66203, 66101, 66102 and 66103.* The population for SMMC's PSA equals 351,992 (Yr 2011) with a 5 year growth rate of 5.3%. SMMC's underserved area equals 91,370 with a 5 year growth rate of only 1.9%. (Note: The following detail chart documents SMMC's PSA demographics per zip. SMMC's underserve area has 18.4% of all households making under \$15,000 per year versus 9.0% for all SMMC's PSA households.)

Johnson County KS covers 473.38 square miles and this area is home to Overland Park Arboretum and Botanical Gardens, Wonderscope Children's Museum of Kansas City, Deanna Rose Children's Farmstead, Johnson County Museum, Kansas City Jewish Museum of Contemporary Art, Johnson County Community College, and Mid-America Sports Complex.² The county has an overall population density of 1,149.6 persons per square mile, compared to the State average of 34.9 persons per square mile. The county is located in eastern Kansas and its economy is based on Educational, health and social services (18.9%), Professional, scientific, management, administrative, and waste management services (13.5%), Retail trade (12.0%), Finance, insurance, real estate, and rental and leasing (10.1%).³ The county was founded in 1855 and the county seat is Olathe.⁴





The major highway transportation US Highway 69, US Highway 50, I-35 and I-435, Route 10. Air transportation includes New Century Aircenter, Hermon Farm Airport, Cedar Air Park and Gardner Municipal Airport

Homeownership in Johnson County (71.6%) is just slightly better than the state average (69.0%). Median price of an owner-occupied home in Johnson County is \$ 211,800 as compared to than the state median value of \$125,500.

Employment in Johnson County resulted in a median household income of \$74,761 from 2007-2011 versus the state median household income of \$50,594.⁵ As of October 2012 the average unemployment rate in Johnson was 4.8%.

| | Detail Demographic Profile - SMMC PSA Z=23 | | | | | | | | | |
|----|--|-------------------------|-----------|-------------|---------|-------|-----------|---------|------|------------|
| | | | | Population: | | | Household | ds | НН | Per Capita |
| # | ZIP | NAME | County | Yr2011 | Yr2016 | Chg | Yr2011 | Yr2016 | Size | Income 11 |
| 1 | 66101 | KANSAS CITY | WYANDOTTE | 13,273 | 13,192 | -0.6% | 4,743 | 4,632 | 2.7 | \$11,751 |
| 2 | 66102 | KANSAS CITY | WYANDOTTE | 27,840 | 28,375 | 1.9% | 9,183 | 9,228 | 3.0 | \$13,270 |
| 3 | 66103 | KANSAS CITY | WYANDOTTE | 14,021 | 13,839 | -1.3% | 6,120 | 6,018 | 2.3 | \$16,996 |
| 4 | 66202 | MISSION | JOHNSON | 16,364 | 17,244 | 5.4% | 8,138 | 8,612 | 2.0 | \$31,317 |
| 5 | 66203 | SHAWNEE | JOHNSON | 19,872 | 20,446 | 2.9% | 8,551 | 8,819 | 2.3 | \$26,845 |
| 6 | 66204 | OVERLAND PARK | JOHNSON | 18,552 | 19,721 | 6.3% | 8,705 | 9,266 | 2.1 | \$29,470 |
| 7 | 66205 | MISSION | JOHNSON | 13,362 | 14,408 | 7.8% | 6,163 | 6,659 | 2.2 | \$37,599 |
| 8 | 66206 | LEAWOOD | JOHNSON | 10,371 | 10,967 | 5.7% | 4,220 | 4,428 | 2.4 | \$42,979 |
| 9 | 66207 | OVERLAND PARK | JOHNSON | 13,315 | 14,211 | 6.7% | 5,541 | 5,959 | 2.4 | \$40,018 |
| 10 | 66208 | PRAIRIE VILLAGE | JOHNSON | 20,779 | 22,124 | 6.5% | 9,140 | 9,756 | 2.3 | \$42,211 |
| 11 | 66210 | OVERLAND PARK | JOHNSON | 18,540 | 19,241 | 3.8% | 8,550 | 8,945 | 2.2 | \$43,347 |
| 12 | 66212 | OVERLAND PARK | JOHNSON | 31,739 | 33,994 | 7.1% | 14,160 | 15,225 | 2.2 | \$31,194 |
| 13 | 66214 | OVERLAND PARK | JOHNSON | 11,078 | 11,468 | 3.5% | 4,923 | 5,112 | 2.2 | \$32,081 |
| 14 | 66215 | LENEXA | JOHNSON | 24,830 | 25,725 | 3.6% | 10,449 | 10,912 | 2.3 | \$36,089 |
| 15 | 66216 | SHAWNEE | JOHNSON | 25,321 | 27,014 | 6.7% | 9,509 | 10,244 | 2.6 | \$35,210 |
| 16 | 66217 | SHAWNEE | JOHNSON | 4,709 | 4,946 | 5.0% | 2,041 | 2,171 | 2.3 | \$44,934 |
| 17 | 66218 | SHAWNEE | JOHNSON | 8,030 | 8,926 | 11.2% | 2,558 | 2,812 | 3.1 | \$33,376 |
| 18 | 66219 | LENEXA | JOHNSON | 10,318 | 11,323 | 9.7% | 4,300 | 4,737 | 2.4 | \$40,647 |
| 19 | 66220 | LENEXA | JOHNSON | 7,395 | 8,477 | 14.6% | 2,496 | 2,838 | 3.0 | \$49,923 |
| 20 | 66226 | SHAWNEE | JOHNSON | 12,913 | 13,724 | 6.3% | 4,071 | 4,294 | 3.2 | \$32,249 |
| 21 | 66227 | LENEXA | JOHNSON | 4,664 | 5,123 | 9.8% | 1,786 | 1,959 | 2.6 | \$34,070 |
| 22 | 66211 | LEAWOOD | JOHNSON | 4,706 | 5,012 | 6.5% | 2,334 | 2,539 | 2.0 | \$61,203 |
| 23 | 66018 | DE SOTO | JOHNSON | 5,969 | 6,119 | 2.5% | 2,110 | 2,168 | 2.8 | \$26,256 |
| | Und | erserved Area Totals -S | SMMC PSA | 91,370 | 93,096 | 1.9% | 36,735 | 37,309 | 2.5 | \$20,036 |
| | | Totals -SMMC PS | A | 331,992 | 349,500 | 5.3% | 137,681 | 145,165 | 2.4 | \$34,854 |

| | | | | Population: | 2011: | | Age1530 | | | Females |
|----|-------|------------------------|-----------|-------------|--------|-------|---------|--------|---------|----------|
| # | ZIP | NAME | County | Yr2011 | POP65p | % | GenX | MALES | FEMALES | Age20_35 |
| 1 | 66101 | KANSAS CITY | WYANDOTTE | 13273 | 1183 | 8.9% | 4031 | 6731 | 6542 | 1880 |
| 2 | 66102 | KANSAS CITY | WYANDOTTE | 27840 | 2085 | 7.5% | 8620 | 14036 | 13804 | 4046 |
| 3 | 66103 | KANSAS CITY | WYANDOTTE | 14021 | 898 | 6.4% | 5593 | 7298 | 6723 | 2712 |
| 4 | 66202 | MISSION | JOHNSON | 16364 | 2141 | 13.1% | 5569 | 7844 | 8520 | 3028 |
| 5 | 66203 | SHAWNEE | JOHNSON | 19872 | 2999 | 15.1% | 5472 | 9596 | 10276 | 2848 |
| 6 | 66204 | OVERLAND PARK | JOHNSON | 18552 | 2394 | 12.9% | 6403 | 8811 | 9741 | 3403 |
| 7 | 66205 | MISSION | JOHNSON | 13362 | 1833 | 13.7% | 3860 | 6395 | 6967 | 2139 |
| 8 | 66206 | LEAWOOD | JOHNSON | 10371 | 2049 | 19.8% | 1582 | 4971 | 5400 | 844 |
| 9 | 66207 | OVERLAND PARK | JOHNSON | 13315 | 3022 | 22.7% | 2566 | 6330 | 6985 | 1219 |
| 10 | 66208 | PRAIRIE VILLAGE | JOHNSON | 20779 | 3516 | 16.9% | 5104 | 9698 | 11081 | 2711 |
| 11 | 66210 | OVERLAND PARK | JOHNSON | 18540 | 2105 | 11.4% | 5555 | 8950 | 9590 | 2827 |
| 12 | 66211 | LEAWOOD | JOHNSON | 4706 | 1299 | 27.6% | 851 | 2176 | 2530 | 394 |
| 13 | 66212 | OVERLAND PARK | JOHNSON | 31739 | 5332 | 16.8% | 9133 | 15217 | 16522 | 4626 |
| 14 | 66214 | OVERLAND PARK | JOHNSON | 11078 | 1452 | 13.1% | 3499 | 5383 | 5695 | 1730 |
| 15 | 66215 | LENEXA | JOHNSON | 24830 | 3948 | 15.9% | 6656 | 11851 | 12979 | 3269 |
| 16 | 66216 | SHAWNEE | JOHNSON | 25321 | 3154 | 12.5% | 5825 | 12269 | 13052 | 2806 |
| 17 | 66217 | SHAWNEE | JOHNSON | 4709 | 627 | 13.3% | 1164 | 2274 | 2435 | 606 |
| 18 | 66218 | SHAWNEE | JOHNSON | 8030 | 371 | 4.6% | 1761 | 4013 | 4017 | 1152 |
| 19 | 66219 | LENEXA | JOHNSON | 10318 | 461 | 4.5% | 3428 | 5016 | 5302 | 1812 |
| 20 | 66220 | LENEXA | JOHNSON | 7395 | 482 | 6.5% | 1347 | 3714 | 3681 | 848 |
| 21 | 66226 | SHAWNEE | JOHNSON | 12913 | 588 | 4.6% | 2758 | 6475 | 6438 | 1743 |
| 22 | 66227 | LENEXA | JOHNSON | 4664 | 486 | 10.4% | 983 | 2308 | 2356 | 610 |
| 23 | 66018 | DE SOTO | JOHNSON | 5969 | 642 | 10.8% | 1484 | 3004 | 2965 | 662 |
| | Und | erserved Area Totals - | SMMC PSA | 91,370 | 9,306 | 10.2% | 29,285 | 45,505 | 45,865 | 14,514 |
| | | Totals -SMMC PS | Α | 331,992 | 42,425 | 12.8% | | | 170,636 | 47,253 |

| | Detail Demographic Profile - SMMC PSA Z=23 | | | | | | | | | | |
|----|--|-------------------------|-----------|------------------|--------|--------|--------|---------|-----------|-----------|--|
| | | | | Population 2011: | | | | Hholds | Average | HH % | |
| # | ZIP | NAME | County | White | Black | Hisp | ASIAN | Yr2011 | HH Inc11 | Under 15k | |
| 1 | 66101 | KANSAS CITY | WYANDOTTE | 4772 | 4567 | 5706 | 472 | 4743 | \$30,641 | 40.6% | |
| 2 | 66102 | KANSAS CITY | WYANDOTTE | 12314 | 6601 | 12964 | 1073 | 9183 | \$39,857 | 22.5% | |
| 3 | 66103 | KANSAS CITY | WYANDOTTE | 8067 | 1887 | 5282 | 537 | 6120 | \$38,938 | 22.1% | |
| 4 | 66202 | MISSION | JOHNSON | 13782 | 918 | 1692 | 518 | 8138 | \$62,812 | 8.0% | |
| 5 | 66203 | SHAWNEE | JOHNSON | 16688 | 1174 | 2561 | 369 | 8551 | \$61,590 | 9.0% | |
| 6 | 66204 | OVERLAND PARK | JOHNSON | 15057 | 1112 | 2540 | 519 | 8705 | \$61,915 | | |
| 7 | 66205 | MISSION | JOHNSON | 12144 | 309 | 1034 | 213 | 6163 | \$81,481 | 5.8% | |
| 8 | 66206 | LEAWOOD | JOHNSON | 9980 | 62 | 202 | 147 | 4220 | \$105,054 | 4.1% | |
| 9 | 66207 | OVERLAND PARK | JOHNSON | 12458 | 231 | 468 | 286 | 5541 | \$95,428 | 4.5% | |
| 10 | 66208 | PRAIRIE VILLAGE | JOHNSON | 19897 | 187 | 716 | 255 | 9140 | \$95,489 | 4.7% | |
| 11 | 66210 | OVERLAND PARK | JOHNSON | 15463 | 974 | 1042 | 1287 | 8550 | \$93,583 | 5.3% | |
| 12 | 66211 | LEAWOOD | JOHNSON | 4344 | 105 | 108 | 154 | 2334 | \$121,509 | 2.9% | |
| 13 | 66212 | OVERLAND PARK | JOHNSON | 26223 | 2038 | 3411 | 1025 | 14160 | \$69,762 | 7.9% | |
| 14 | 66214 | OVERLAND PARK | JOHNSON | 8701 | 936 | 1482 | 391 | 4923 | \$72,007 | 7.8% | |
| 15 | 66215 | LENEXA | JOHNSON | 20917 | 1433 | 2345 | 722 | 10449 | \$84,731 | 4.3% | |
| 16 | 66216 | SHAWNEE | JOHNSON | 21436 | 1572 | 1649 | 1004 | 9509 | \$92,951 | 6.1% | |
| 17 | 66217 | SHAWNEE | JOHNSON | 4093 | 304 | 222 | 105 | 2041 | \$103,053 | 2.3% | |
| 18 | 66218 | SHAWNEE | JOHNSON | 7183 | 262 | 379 | 310 | 2558 | \$104,773 | 1.3% | |
| 19 | 66219 | LENEXA | JOHNSON | 8560 | 808 | 512 | 436 | 4300 | \$97,533 | 3.2% | |
| 20 | 66220 | LENEXA | JOHNSON | 6769 | 127 | 221 | 311 | 2496 | \$147,910 | 0.2% | |
| 21 | 66226 | SHAWNEE | JOHNSON | 11742 | 399 | 555 | 318 | 4071 | \$102,293 | 3.3% | |
| 22 | 66227 | LENEXA | JOHNSON | 4227 | 98 | 180 | 203 | 1786 | \$88,972 | 7.7% | |
| 23 | 66018 | DE SOTO | JOHNSON | 5384 | 40 | 799 | 30 | 2110 | \$73,715 | 7.2% | |
| | Und | erserved Area Totals -S | SMMC PSA | 55,623 | 15,147 | 28,205 | 2,969 | 36,735 | \$46,768 | 18.4% | |
| | | Totals -SMMC PS | A | 264,817 | 26,104 | 45,271 | 10,655 | 137,681 | \$84,195 | 9.0% | |

Source: ERSA Demographics



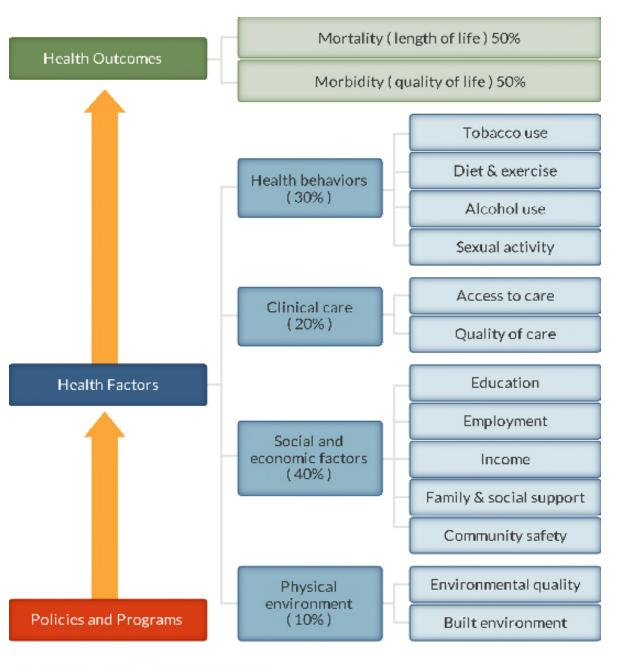
[SMMC community Health Needs Assessment]

II. Community Health Status

a. Historical Health Statistics

Health Status Profile – Johnson County KS (SMMC PSA)

This section of the CHNA reviews published quantitative community health indicators and results of our recent CHNA Town Hall. To produce this profile, VVV Research & Development staff analyzed data from multiple sources. This analysis focuses on a set of published health indicators organized by ten areas of focus (10 TABS), results from the 2012 County Health Rankings and conversations from Town Hall primary research. (Note: The Robert Wood Johnson Foundation collaborates with the University of Wisconsin Population Health Institute to release annual *County Health Rankings*. As seen below in model, these rankings are based on a number of health factors.)



2012 State Health Rankings

| C | ounty Health Rankings | | | | |
|-----|---------------------------------|--|-------------------|--------|---------------------|
| # | KS Rank of 105 counties | Definitions | Johnson County | Trend | Big 6 KS Norm |
| 1 | Physical Environment | Environmental quality (Air/Water quality, Foods etc) | 63 | | 77 |
| 2 | Health Factors | | 1 | | 44 |
| а | Clinical Care | Access to care / Quality of Care | 1 | | 18 |
| b | Social & Econ Factors | Education, Employment, Income, Family/Social support, Community Safety | 1 | | 59 |
| 3 | Health Outcomes | | 2 | | 41 |
| а | Health Behaviors | Tobacco Use, Diet/Exercise, Alcohol Use, Sexual Activitiy | 1 | | 36 |
| b | Morbidity | Quality of life | 11 | | 49 |
| С | Mortality | Length of life | 4 | | 40 |
| htt | p://www.countyhealthrankings.or | g | | | |
| Big | g 6 KS Norm: Johnson, Wyando | <mark>otte, Douglas, Shawnee, Riley a</mark> | nd Sedgw | ick co | unties. |

Primary Research Findings

SMMC also requested primary research to be conducted. In September of 2012, 3000 SMMC PSA area households were randomly selected to participate in either an online and/or mail CHNA survey. (Note: Of the 3000 SMMC PSA households were selected, 606 replies with 437 living in SMMC PSA.

| CHNA Returns by zip | | | | Total CHNA N=606 | % | |
|------------------------|-------|--------|------|------------------------|-------|-----------|
| CITY | ZIP | 0 | | Replies | % | County |
| CHNA Survey Totals - | | 139791 | 3000 | 437 | 14.6% | County |
| MISSION | 66202 | 8138 | 175 | 24 | 13.7% | JOHNSON |
| SHAWNEE | 66203 | 8551 | 180 | 36 | 20.0% | JOHNSON |
| OVERLAND PARK | 66204 | 8705 | 189 | 44 | 23.3% | JOHNSON |
| MISSION | 66205 | 6163 | 136 | 11 | 8.1% | JOHNSON |
| LEAWOOD | 66206 | 4220 | 90 | 10 | 11.1% | JOHNSON |
| OVERLAND PARK | 66207 | 5541 | 121 | 14 | 11.5% | JOHNSON |
| PRA IRIE VILLA GE | 66208 | 9140 | 199 | 27 | 13.6% | JOHNSON |
| OVERLAND PARK | 66210 | 8550 | 182 | 19 | 10.4% | JOHNSON |
| LEAWOOD | 66211 | 2334 | 52 | 7 | 13.5% | JOHNSON |
| OVERLAND PARK | 66212 | 14160 | 310 | 64 | 20.6% | JOHNSON |
| OVERLAND PARK | 66214 | 4923 | 104 | 12 | 11.5% | JOHNSON |
| LENEXA | 66215 | 10449 | 222 | 41 | 18.5% | JOHNSON |
| SHA WNEE | 66216 | 9509 | 209 | 43 | 20.6% | JOHNSON |
| SHA WNEE | 66217 | 2041 | 44 | 5 | 11.3% | JOHNSON |
| SHA WNEE | 66218 | 2558 | 57 | 9 | 15.7% | JOHNSON |
| LENEXA | 66219 | 4300 | 96 | 9 | 9.3% | JOHNSON |
| LENEXA | 66220 | 2496 | 58 | 11 | 19.0% | JOHNSON |
| SHA WNEE | 66226 | 4071 | 87 | 18 | 20.6% | JOHNSON |
| LENEXA | 66227 | 1786 | 40 | 11 | 27.6% | JOHNSON |
| DE SOTO | 66018 | 2110 | 44 | 3 | 6.8% | JOHNSON |
| KANSAS CITY | 66101 | 4743 | 94 | 8 | 8.5% | WYANDOTTE |
| KANSAS CITY | 66102 | 9183 | 188 | 6 | 3.2% | WYANDOTTE |
| KANSAS CITY | 66103 | 6120 | 123 | 5 | 4.1% | WYANDOTTE |

Following are key question findings regarding public feelings & opinions toward health delivery and the need for further health education/services in SMMC primary services area. Each table reports scores for SMMC PSA, Johnson/Wyandotte counties in general and a baseline CHNA norm from other 2012 VVV clients. As seen below overall community health scores are very high for SMMC PSA i.e. 93.3% (top 2 boxes Very Good / Good scores) to CHNA Norm (82.5%).

| Comn | Community Healthcare Needs Assessment 2012 | | | | | | | | | | |
|---|--|-------|------------------------|--------|----------------------|--------|----------------------------------|--------|-------|--|--|
| In general, how would you rate the overall quality of the healthcare delivered to your community? | CHNA NORM N=2891 | % | Total CHNA N=606 | % | SMMC PSA N=469 | % | SMMC U_Serve (Z=5) N=87 | % | Trend | | |
| Very Good | 950 | 34.3% | 319 | 51.0% | 238 | 52.9% | 39 | 47.0% | | | |
| Good | 1335 | 48.2% | 273 | 43.6% | 191 | 42.4% | 39 | 47.0% | | | |
| Fair | 404 | 14.6% | 29 | 4.6% | 17 | 3.8% | 4 | 4.8% | | | |
| Poor | 69 | 2.5% | 3 | 0.5% | 2 | 0.4% | 1 | 1.2% | | | |
| Very Poor | 13 | 0.5% | 2 | 0.3% | 2 | 0.4% | 0 | 0.0% | | | |
| Totals | 2771 | | 626 | 100.0% | 450 | 100.0% | 83 | 100.0% | | | |

| Community Healthcare Needs Assessment | Poor / Very Poor % | | | | | |
|---|------------------------|------------------------|----------------------|-------------------------------|-------|--|
| How satisfied are you with each of the following? | NORM CHNA N=2891 | Total CHNA N=606 | SMMC PSA N=469 | SMMC U_Serve (Z=5) N=87 | Trend | |
| a) Ambulance Service | 3.0% | 0.6% | 0.8% | 0.0% | | |
| b) Child Care | 11.2% | 2.2% | 2.3% | 2.2% | | |
| c) Chiropractor | 3.8% | 3.6% | 2.8% | 2.2% | | |
| d) Dentists | 7.8% | 1.7% | 1.4% | 2.6% | | |
| e) Emergency Room | 7.1% | 3.0% | 2.8% | 5.4% | | |
| f) Eye Doctor / Optometrist | 3.7% | 1.8% | 1.4% | 3.9% | | |
| g) Family Planning Services | 10.4% | 4.0% | 3.2% | 0.0% | | |
| h) Home Health | 7.8% | 3.2% | 2.4% | 0.0% | | |
| i) Hospice | 6.1% | 2.0% | 1.9% | 2.6% | | |
| j) Inpatient Services | 5.0% | 0.7% | 0.9% | 0.0% | | |
| k) Mental Health Services | 20.4% | 10.1% | 9.9% | 12.2% | | |
| I) Nursing Home | 13.5% | 7.8% | 7.1% | 5.7% | | |
| m) Outpatient Services | 3.5% | 1.5% | 1.6% | 1.4% | | |
| n) Pharmacy | 2.0% | 1.3% | 1.1% | 0.0% | | |
| o) Primary Care | 4.4% | 1.7% | 1.4% | 0.0% | | |
| p) Public Health Department | 4.8% | 4.3% | 0.0% | 3.9% | | |
| q) School Nurse | 7.1% | 3.2% | 2.3% | 0.0% | | |
| r) Specialist Physician care | 8.3% | 2.1% | 2.1% | 4.3% | | |

| Community Healthcare Needs Assessment 2012 | Poor | | | |
|---|------------------------|------------------------|----------------------|-------|
| How satisfied are you with each of the following? | NORM CHNA N=2891 | Total CHNA N=606 | SMMC PSA N=469 | Trend |
| a) Ambulance Service | 3.0% | 0.6% | 0.8% | |
| b) Child Care | 11.2% | 2.2% | 2.3% | |
| c) Chiropractor | 3.8% | 3.6% | 2.8% | |
| d) Dentists | 7.8% | 1.7% | 1.4% | |
| e) Emergency Room | 7.1% | 3.0% | 2.8% | |
| f) Eye Doctor / Optometrist | 3.7% | 1.8% | 1.4% | |
| g) Family Planning Services | 10.4% | 4.0% | 3.2% | |
| h) Home Health | 7.8% | 3.2% | 2.4% | |
| i) Hospice | 6.1% | 2.0% | 1.9% | |
| j) Inpatient Services | 5.0% | 0.7% | 0.9% | |
| k) Mental Health Services | 20.4% | 10.1% | 9.9% | |
| I) Nursing Home | 13.5% | 7.8% | 7.1% | |
| m) Outpatient Services | 3.5% | 1.5% | 1.6% | |
| n) Pharmacy | 2.0% | 1.3% | 1.1% | |
| o) Primary Care | 4.4% | 1.7% | 1.4% | |
| p) Public Health Department | 4.8% | 4.3% | 0.0% | |
| q) School Nurse | 7.1% | 3.2% | 2.3% | |
| r) Specialist Physician care | 8.3% | 2.1% | 2.1% | |

| Community Healthcare Needs Assessment 2012 | Poor | | | |
|--|------------------------|------------------------|----------------------|-------|
| How well do you feel our local health care providers are doing in addressing the health needs of the following age groups? | NORM CHNA N=2891 | Total CHNA N=606 | SMMC PSA N=469 | Trend |
| Infants | 6.6% | 1.1% | 0.6% | |
| Age 1 - 12 | 5.3% | 1.3% | 1.2% | |
| Age 13 -17 | 5.8% | 1.7% | 1.9% | |
| Age 18 - 44 | 5.6% | 1.5% | 1.4% | |
| Age 45 - 64 | 6.2% | 2.4% | 2.7% | |
| Age 65 - 84 | 9.3% | 4.9% | 6.0% | |
| Over 85 | 11.7% | 7.8% | 10.5% | |

| Community Healthcare Needs Assessment 2012 | | | | | | | | | |
|--|--------|--------|-------|--------|-------|--------|---------|--------|-------|
| In your opinion, what areas need | CHNA | | | | | | ѕммс | | |
| additional education or attention in | 2012 | | Total | | SMMC | | U_Serve | | |
| our community? (Check all that | NORM | | CHNA | | PSA | | (Z=5) | | |
| apply) | N=2891 | % | N=606 | % | N=469 | % | N=87 | % | Trend |
| a) Abuse / Violence | 1020 | 5.3% | 235 | 5.6% | 202 | 5.9% | 39 | 5.8% | |
| b) Aging (Dementia) | 1192 | 6.2% | 247 | 5.9% | 215 | 6.3% | 41 | 6.1% | |
| c) Alcohol | 1152 | 6.0% | 184 | 4.4% | 154 | 4.5% | 28 | 4.2% | |
| d) Alternative Medicine | 648 | 3.4% | 174 | 4.2% | 139 | 4.1% | 25 | 3.7% | |
| e) Child Care | 642 | 3.3% | 94 | 2.3% | 74 | 2.2% | 17 | 2.5% | |
| f) Chronic Diseases | 669 | 3.5% | 154 | 3.7% | 122 | 3.6% | 30 | 4.5% | |
| g) Family Planning / Birth Control | 698 | 3.6% | 154 | 3.7% | 121 | 3.5% | 26 | 3.9% | |
| h) Lead Exposure | 178 | 0.9% | 34 | 0.8% | 26 | 0.8% | 6 | 0.9% | |
| i) Mental Illness | 890 | 4.6% | 231 | 5.5% | 195 | 5.7% | 38 | 5.7% | |
| j) Neglect | 585 | 3.0% | 123 | 2.9% | 99 | 2.9% | 19 | 2.8% | |
| k) Nutrition | 1089 | 5.7% | 265 | 6.3% | 216 | 6.3% | 41 | 6.1% | |
| I) Obesity | 1642 | 8.6% | 359 | 8.6% | 299 | 8.8% | 59 | 8.8% | |
| m) Ozone | 123 | 0.6% | 49 | 1.2% | 38 | 1.1% | 8 | 1.2% | |
| n) Pain Management | 717 | 3.7% | 125 | 3.0% | 98 | 2.9% | 20 | 3.0% | |
| o) Poverty | 745 | 3.9% | 172 | 4.1% | 141 | 4.1% | 31 | 4.6% | |
| p) Preventative Healthcare | 1074 | 5.6% | 280 | 6.7% | 228 | 6.7% | 38 | 5.7% | |
| q) Sexually Transmitted Diseases | 498 | 2.6% | 120 | 2.9% | 91 | 2.7% | 23 | 3.4% | |
| r) Suicide | 770 | 4.0% | 160 | 3.8% | 129 | 3.8% | 24 | 3.6% | |
| s) Teen Pregnancy | 972 | 5.1% | 164 | 3.9% | 128 | 3.8% | 25 | 3.7% | |
| t) Tobacco Use | 949 | 4.9% | 177 | 4.2% | 145 | 4.2% | 35 | 5.2% | |
| u) Uninsured | 919 | 4.8% | 235 | 5.6% | 195 | 5.7% | 37 | 5.5% | |
| v) Vaccinations | 435 | 2.3% | 108 | 2.6% | 81 | 2.4% | 10 | 1.5% | |
| w) Water Quality | 546 | 2.8% | 60 | 1.4% | 49 | 1.4% | 11 | 1.6% | |
| x) Wellness Education | 915 | 4.8% | 237 | 5.7% | 199 | 5.8% | 39 | 5.8% | |
| Other (please specify) | 278 | 1.4% | 33 | 0.8% | 28 | 0.8% | 2 | 0.3% | |
| TOTALS | 19181 | 100.0% | 4174 | 100.0% | 3412 | 100.0% | 672 | 100.0% | |

| Community Healthcare Needs Assessment 2012 | | | | | | | |
|--|--------|--------|-------|--------|-------|--------|-------|
| how would you rate your | CHNA | | Total | | SMMC | | |
| overall health in general | NORM | | CHNA | | PSA | | |
| now? | N=2891 | % | N=606 | % | N=469 | % | Trend |
| Much better than a year ago | 332 | 12.7% | 73 | 13.4% | 60 | 13.0% | |
| About the same | 2184 | 83.6% | 456 | 83.8% | 389 | 84.0% | |
| Much Worse than a year ago | 98 | 3.7% | 15 | 2.8% | 14 | 3.0% | |
| Totals | 2614 | 100.0% | 544 | 100.0% | 463 | 100.0% | |

| | CHNA | | Total | | SMMC | | |
|--|--------|-------|-------|-------|-------|-------|-------|
| | NORM | | CHNA | | PSA | | |
| Are you? | N=2891 | % Yes | N=606 | % Yes | N=469 | % Yes | Trend |
| Eating right daily (fruits/vegs/breads | 2210 | 70.2% | 376 | 69.1% | 332 | 71.7% | |
| Using tobacco products weekly | 1487 | 10.5% | 34 | 6.7% | 31 | 6.7% | |
| Exercising 2-3 times weekly | 2182 | 67.9% | 366 | 67.5% | 322 | 69.4% | |
| Excessive Alcohol Consumption | 1443 | 2.1% | 45 | 8.6% | 44 | 9.5% | |
| Receiving an annual flu shot | 426 | 78.5% | 426 | 78.5% | 356 | 76.4% | |

| | CHNA | | Total | | SMMC | | |
|------------------------------|--------|-------|-------|-------|-------|-------|-------|
| Do you follow these health | NORM | | CHNA | | PSA | | |
| practices? | N=2891 | % Yes | N=606 | % | N=469 | % | Trend |
| lf over 50, have you had a | | | | | | | |
| colonoscopy? | 1433 | 70.8% | 245 | 78.8% | 224 | 79.7% | |
| If male over 50, do you have | | | | | | | |
| annual prostate exams? | 600 | 67.7% | 70 | 72.2% | 68 | 73.1% | |
| If female over 40, do you | | | | | | | |
| have annual mammograms? | 1485 | 79.4% | 277 | 82.0% | 240 | 81.9% | |
| If female, do you have a pap | | | | | | | |
| smear every other year? | 1719 | 73.0% | 349 | 84.3% | 285 | 82.8% | |
| of moderately intense | | | | | | | |
| physical activity? | 2109 | 63.4% | 352 | 65.5% | 307 | 67.2% | |

| Community I | Healthca | re Nee | ds Ass | sessmer | t 2012 | | _ |
|---|------------------------|--------|------------------------|---------|----------------------|--------|-------|
| Over the past 2 years, did you or your household receive health care services outside of your county? | CHNA NORM N=2891 | % | Total CHNA N=606 | % | SMMC PSA N=469 | % | Trend |
| Yes | 1418 | 52.8% | 147 | 25.6% | 119 | 25.5% | |
| No | 1266 | 47.2% | 427 | 74.4% | 347 | 74.5% | |
| Totals | 2684 | | 574 | 100.0% | 466 | 100.0% | |
| Does our community need any additional healthcare providers? | CHNA NORM N=2891 | % | Total CHNA N=606 | % | SMMC PSA N=469 | % | Trend |
| Yes (See detail Section V) | 1272 | 56.4% | 171 | 34.1% | 142 | 34.0% | |
| No | 983 | 43.6% | 330 | 65.9% | 276 | 66.0% | |
| Totals | 2255 | | 501 | 100.0% | 418 | 100.0% | |

| Community I | Healthca | re Nee | ds Ass | sessmer | nt 2012 | | |
|----------------------------------|----------|---------|--------|---------|---------|--------|-------|
| • | CHNA | 10 1100 | | | | | |
| Does your household have a | | | Total | | SMMC | | |
| provider you use for primary | NORM | 2. | CHNA | | PSA | | |
| care? | N=2891 | % | N=606 | % | N=469 | % | Trend |
| Yes (See detail Section V) | 2261 | | 473 | 88.1% | 407 | 89.1% | |
| No | 315 | 12.2% | 64 | 11.9% | 50 | 10.9% | |
| Totals | 2576 | | 537 | 100.0% | 457 | 100.0% | |
| | | | | | | | |
| | CHNA | | Total | | SMMC | | |
| Have you had a physical in the | NORM | | CHNA | | PSA | | |
| past 12 months? | N=2891 | % | N=606 | % | N=469 | % | Trend |
| Yes | 2012 | 77.7% | 442 | 81.3% | 372 | 80.3% | |
| No | 579 | 22.3% | 102 | 18.8% | 91 | 19.7% | |
| Totals | 2591 | | 544 | 100.0% | 463 | 100.0% | |
| | | | | | | | |
| In several beautiful discussions | CUNA | | | | | | |
| In general, how would you best | CHNA | | Total | | SMMC | | |
| describe your health? (Choose | NORM | | CHNA | | PSA | | |
| one) | N=2891 | % | N=606 | % | N=469 | % | Trend |
| Very Good | 646 | 24.6% | 182 | 33.4% | 165 | 35.6% | |
| Good | 1527 | 58.1% | 306 | 56.1% | 252 | 54.3% | |
| Fair | 388 | 14.8% | 47 | 8.6% | 37 | 8.0% | |
| Poor | 53 | 2.0% | 7 | 1.3% | 7 | 1.5% | |
| Very Poor | 12 | 0.5% | 3 | 0.6% | 3 | 0.6% | |
| Totals | 2626 | | 545 | 100.0% | 464 | 100.0% | |

Secondary Research

When considering the state of community health, it's important to review published health data by topic area. Below is a summary of key TABS of information collected:

Tab 1 Demographic Profile

| # | Population History - Vital Statistics | % Change 2006-2010 | YR 2006 | YR 2007 | YR 2008 | YR 2009 | YR 2010 |
|----|---------------------------------------|--------------------|---------|-------------|----------|---------|---------|
| 1 | Johnson County Population | 5.4% | 516,285 | 525,938 | 535,000 | 542,737 | 544,179 |
| # | People QuickFacts | Johnson Co | Trend | State of KS | Big 6 KS | | |
| | Population, 2010 | 544,179 | rrenu | 2,853,118 | | | |
| _ | Persons under 5 years, percent, 2010 | 7.0% | | 7.1% | | ŧ | |
| | Persons under 18 years, percent, 2010 | 26.0% | | 25.2% | | ł | |
| | Persons 65 years and over, percent, | | | | | | |
| 4 | 2010 | 11.2% | | 13.3% | 10.8% | | |
| 5 | Female, percent, 2010 | 51.1% | | 50.3% | 50.2% | | |
| 6 | White persons, percent, 2010 (a) | 88.2% | | 87.4% | 82.0% | | |
| 7 | Black persons, percent, 2010 (a) | 4.7% | | 6.1% | 9.8% | | |
| | Persons of Hispanic or Latino origin, | | | | | | |
| 8 | percent, 2010 (b) | 7.3% | | 10.8% | 11.8% | | |
| | Persons per square mile, 2010 | 1150 | | 35 | 563 | | |
| 10 | Living in same house 1 year & over, | 84.0% | | 82.2% | 78.4% | | |
| | Foreign born persons, percent, 2006- | | | | | | |
| 11 | 2010 | 7.9% | | 6.3% | 7.8% | | |

| | | Detail D | emogra | aphic | Profi | le · | - SM | MC PSA Z | =23 | | |
|----|-------|-----------------|-------------|---------|-------|------|-------|---------------|--------|--------|-------|
| | | | Population: | | | | | | Popula | tion: | |
| # | ZIP | NAME | Yr2011 | Yr2016 | Chg | # | ZIP | NAME | Yr2011 | Yr2016 | Chg |
| T | otals | -SMMC PSA | 222,650 | 234,243 | 5.2% | 12 | 66219 | LENEXA | 10,318 | 11,323 | 9.7% |
| 1 | 66216 | SHAWNEE | 25,321 | 27,014 | 6.7% | 13 | 66207 | OVERLAND PARK | 13,315 | 14,211 | 6.7% |
| 2 | 66212 | OVERLAND PARK | 31,739 | 33,994 | 7.1% | 14 | 66218 | SHAWNEE | 8,030 | 8,926 | 11.2% |
| 3 | 66203 | SHAWNEE | 19,872 | 20,446 | 2.9% | 15 | 66210 | OVERLAND PARK | 18,540 | 19,241 | 3.8% |
| 4 | 66204 | OVERLAND PARK | 18,552 | 19,721 | 6.3% | 16 | 66220 | LENEXA | 7,395 | 8,477 | 14.6% |
| 5 | 66215 | LENEXA | 24,830 | 25,725 | 3.6% | 17 | 66103 | KANSAS CITY | 14,021 | 13,839 | -1.3% |
| 6 | 66202 | MISSION | 16,364 | 17,244 | 5.4% | 18 | 66217 | SHAWNEE | 4,709 | 4,946 | 5.0% |
| 7 | 66208 | PRAIRIE VILLAGE | 20,779 | 22,124 | 6.5% | 19 | 66227 | LENEXA | 4,664 | 5,123 | 9.8% |
| 8 | 66226 | SHAWNEE | 12,913 | 13,724 | 6.3% | 20 | 66018 | DE SOTO | 5,969 | 6,119 | 2.5% |
| 9 | 66214 | OVERLAND PARK | 11,078 | 11,468 | 3.5% | 21 | 66206 | LEAWOOD | 10,371 | 10,967 | 5.7% |
| 10 | 66102 | KANSAS CITY | 27,840 | 28,375 | 1.9% | 22 | 66101 | KANSAS CITY | 13,273 | 13,192 | -0.6% |
| 11 | 66205 | MISSION | 13,362 | 14,408 | 7.8% | 23 | 66211 | LEAWOOD | 4,706 | 5,012 | 6.5% |

Tab 1 Demographic Profile (Con't)

| | Indicator | | | | |
|----|---------------------------------------|------------|-------|-------------|-----------|
| # | http://www.countyhealthrankings.org | Johnson Co | Trend | State of KS | Big 6 KS |
| 1 | Children in single-parent households | 20% | | 28% | 31% |
| # | KansasHealthMatters.org Categories | Johnson Co | Trend | State of KS | Big 6 KS |
| 1 | Homeownership rate, 2006-2010 | 71.9% | | 69.4% | 61.0% |
| | Median value of owner-occupied | | | | |
| 2 | housing units, 2006-2010 | \$209,900 | | \$122,600 | \$145,233 |
| 3 | Households, 2006-2010 | 210,278 | | 1,101,672 | 99,861 |
| 4 | Persons per household, 2006-2010 | 2.5 | | 2.5 | 2.5 |
| | Per capita money income in past 12 | | | | |
| 5 | months (2010 dollars) 2006-2010 | \$37,882 | | \$25,907 | \$25,427 |
| 6 | Median household income, 2009 | \$73,733 | | \$49,424 | \$48,773 |
| 7 | People Living Below Poverty Level (%) | 5.5% | | 12.4% | 16.6% |
| 0 | People Living 200% Above Poverty | | | | |
| 0 | Level (%) | 84.4% | | 68.8% | 65.5% |
| 9 | People 65+ Living Below Poverty Level | | | | |
| _ | (%) | 4.9% | | 8.1% | 7.7% |
| 10 | People 65+ Living Alone (%) | 29.3% | | 30.1% | 31.3% |

Source U.S. Census Bureau: State and County QuickFacts. Data derived from Population Estimates, American Community Survey, Census of Population and Housing, Small Area Income and Poverty Estimates, State and County Housing Unit Estimates, County Business Patterns, Nonemployer Statistics, Economic Census, Survey of Business Owners, Building Permits, Consolidated Federal Funds Report

Tab 2 Economic Profile

| # | Business QuickFacts www.healthmatters.com | Johnson Co | Trend | State of KS | Big 6 KS |
|---|--|------------|-------|-------------|----------|
| 1 | Private nonfarm establishments, 2009 | 16,873 | | 74,301 | 40,571 |
| 2 | Private nonfarm employment, 2009 | 294,276 | | 1,127,160 | 718,148 |
| 3 | Private nonfarm employment, percent change 2000-2009 | 4.1% | | -0.1% | 0.6% |
| 4 | Nonemployer establishments, 2009 | 44,380 | | 183,642 | 99,819 |
| 5 | Total number of firms, 2007 | 57,046 | | 237,040 | 130,699 |
| 6 | Households with Public Assistance (%) | 1.5% | | 2.3% | 2.4% |
| | Homeownership (%) | 71.9% | | 62.6% | 55.9% |
| 8 | Foreclosure Rate (%) | 2.0% | | 3.5% | 3.4% |
| | http://www.countyhealthrankings.org | Johnson Co | Trend | State of KS | Big 6 KS |
| 1 | Unemployment % | 5.30% | | 6.20% | 6.6% |
| # | HealthMatters.com Categories | Johnson Co | Trend | State of KS | Big 6 KS |
| 1 | Average Monthly WIC Caseload (per 1,000 pop) | 12.9 | | 29.1 | 30.9 |
| 2 | Rate of Violent Crime (per 1,000 population) | 1.8 | | 4.0 | 4.6 |
| 3 | Liquor Store Density (per 1,000 population) | 17.5 | | 21.8 | 21.5 |
| 4 | Low-Income and >1 Mile from Grocery Store | 2.2% | | n/a | 9.57% |
| 5 | Households without a Vehicle (%) | 3.1% | | 5.2% | 5.8% |
| 6 | Families Living Below Poverty Level (%) | 3.6% | | 8.4% | 10.2% |
| 7 | Children Living Below Poverty Level (%) | 7.1% | | 16.2% | 18.1% |

Tab 3 Public Schools Health Delivery Profile. Currently school districts are providing on site primary health screenings and basic care.

| | | Shawnee | | | |
|----|--|-----------------|--|-----------------|----------|
| # | Indicators | Mission | Blue Vallley | Desoto | |
| 1 | Total # Public School Nurses | 47 | 37 | 13 | |
| 2 | School Nurse is part of the IEP team | yes | yes | Yes | |
| 3 | School Wellness Plan (Active) | yes | yes | Yes | |
| 4 | VISION: # Screened / Referred to Prof / Seen by Professional | 18021/2345/NA | kdg- 2,4,5,7,9,11th grade-14,500-still screening | 3350/335/67 | |
| 5 | HEARING: # Screened / Referred to Prof / Seen by Professional | , , | same as above- except 4th grade still screening, 12,500 | 3377/6/0 | |
| | ORAL HEALTH: # Screened / Referred to Prof / Seen by Professional | 5502/130/NA | Dental card returned from own dentist- | | |
| 7 | SCOLIOSIS: # Screened / Referred to Prof / Seen by Professional | Not recommended | Not recommended | Not recommended | |
| 8 | chronic health concerns | NA | 14,200 | 4988 | |
| | School has a suicide prevention program | yes | yes | Yes | |
| 10 | Compliance on required vaccinations (%) | 99% | 98% | 93% | |
| # | KansasHealthmatters.org Categories | Johnson Co | Trend | State of KS | Big 6 KS |
| 1 | Student-to-Teacher Ratio (% Student / Teacher) | 15.2% | | 13.7% | 15.1% |
| 2 | Students Eligible for the Free Lunch Program (%) | 15.5% | | 47.4% | 35.9% |
| 3 | Poverty Status by School Enrollment (%) | 5.3% | | n/a | 11.8% |

TAB 4 Maternal and Infant Health Profile. Tracking maternal & infant care patterns are vital in understanding the foundation of family health.

| | Indicator http://www.countyhealthrankings.org | Johnson | Trend | State of KS | Big 6 KS |
|-----|---|--------------|----------|-------------|----------|
| 1 | Low birthweight | 6.3% | | 7.2% | 7.1% |
| # | Vital Statistics: Maternal and Infant Health Profile, 2010 | Johnson | Trend | State of KS | Big 6 KS |
| 1 | Total Live Births, 2006 | 7,722 | | 40,896 | 3,910 |
| 2 | Total Live Births, 2007 | 7,904 | | 41,951 | 4,004 |
| 3 | Total Live Births, 2008 | 7,843 | | 41,815 | 3,976 |
| 4 | Total Live Births, 2009 | 7,656 | | 41,388 | 3,927 |
| 5 | Total Live Births, 2010 | 7,390 | | 40,439 | 3,847 |
| 6 | Total Live Births, 2006-2010 - Five year Rate (%) | 14.4% | | 14.7% | 15.2% |
| 8 | Percent Premature (<37 weeks) | 8.4% | | 8.7% | 9.0% |
| 9 | Births with Prenatal Care in First 3 Months | 87.2% | | 75.1% | 76.0% |
| 10 | Percentage of Mothers Who Initiate Breastfeeding | 85.8% | | 77.2% | 78.9% |
| 11 | Mothers Who Smoke Any Time During Pregnancy | 5.8% | | 14.6% | 12.9% |
| Sou | rce: Kansas Department of Health, 2010 http://kic.kdhe.state.ks | .us/kic/birt | h_table. | .html | |

TAB 5 Hospitalization/Provider Profile Understanding provider access and disease patterns are fundamental in healthcare delivery. Listed below are several vital county statistics.

| | | Johnson | Tuend | State of | |
|---|--|------------|-------|----------|----------|
| # | KansasHealthMatters.org Categories | Co | Trend | KS | Big 6 KS |
| 1 | Injury Hospital Admission Rate (per 100,000 pop) 2007-2009 | 873.0 | | 546.3 | 898.0 |
| 2 | Heart Disease Hospital Admission Rate (per 100,000 Pop) 2007-2009 | 315.2 | | 625.6 | 373.1 |
| 3 | Congestive Heart Failure Hospital Admission Rate (per 100,000 Pop) 2007-2009 | 182.69 | | 308.1 | 202.0 |
| 4 | Chronic Obstructive Pulmonary Disease (COPD) Hospital Admission Rate (per 100,00) 2007-2009 | 90.8 | | 189.3 | 119.4 |
| 5 | Bacterial Pneumonia Hospital Admission Rate (per 100,000) 2007-2009 | 203.9 | | 372.2 | 209.5 |
| 7 | Ratio of Population to Primary Care Physicians (Popper Physician) | 2076 | | 1751 | 4581 |
| 8 | Staffed Hospital Bed Ratio (per 1,000 Pop) 2009 | 2.5 | | 3.5 | 3.2 |
| | | | | | |
| | Indicator http://www.countyhealthrankings.org | Johnson Co | Trend | KS | Big 6 KS |
| 1 | Preventable hospital stays | 59 | | 70 | 54 |

TAB 5 Hospitalization/Provider Profile (Continue)

| # | KS Hospital Assoc PO103 | J | ohnson Cour | ty KS (Total) | | | |
|-----------------------------|--|---|---|---|-------|--|--|
| | K5 Hospital Assoc PO105 | FFY2009 | FFY2010 | FFY2011 | Trend | | |
| 1 | Total Discharges | 52,213 | 53,074 | 52,822 | | | |
| 2 | Total IP Discharges-Age 0-17 | 2,807 | 2,729 | 2,693 | | | |
| 3 | Total IP Discharges-Age 18-29 | 5,280 | 5,199 | 5,125 | | | |
| 4 | Total IP Discharges-Age 30-44 | 9,663 | 9,961 | 10,115 | | | |
| 5 | Total IP Discharges-Age 45-64 | 5,462 | 5,652 | 5,715 | | | |
| 6 | Total IP Discharges-Age 65+ | 11,325 | 11,634 | 12,058 | | | |
| 7 | Psychiatric | 2,277 | 2,640 | 2,579 | | | |
| 8 | Obstetric | 7,906 | 7,824 | 7,295 | | | |
| 9 | Newborn | 7,493 | 7,435 | 7,242 | | | |
| 10 | Surgical % | 26.6% | 26.7% | 25.9% | | | |
| | | | | | | | |
| # | Vancas Hasnital Assas DO101 | SMMC | | | | | |
| # | Kansas Hospital Assoc PO101 | FFY2009 | FFY2010 | FFY2011 | Trend | | |
| 1 | Total Discharges | 23097 | 24033 | 23932 | | | |
| 2 | Total IP Discharges-Age 0-17 | 53 | 49 | 31 | | | |
| 3 | Total IP Discharges-Age 18-29 | 2212 | 2233 | 2297 | | | |
| | | 2312 | 2233 | 2297 | | | |
| 4 | Total IP Discharges-Age 30-44 | 4469 | 4712 | 4735 | | | |
| 4 5 | Total IP Discharges-Age 30-44 Total IP Discharges-Age 45-64 | | | | | | |
| 5 6 | | 4469 | 4712 | 4735 | | | |
| 5 6 7 | Total IP Discharges-Age 45-64 | 4469 2359 | 4712 2411 | 4735 2408 | | | |
| 5 6 7 8 | Total IP Discharges-Age 45-64 Total IP Discharges-Age 65+ | 4469 2359 4273 | 4712 2411 4209 | 4735 2408 4286 | | | |
| 5 6 7 8 9 | Total IP Discharges-Age 45-64 Total IP Discharges-Age 65+ Psychiatric | 4469 2359 4273 2128 | 4712 2411 4209 2317 | 4735 2408 4286 2254 | | | |
| 5 6 7 8 | Total IP Discharges-Age 45-64 Total IP Discharges-Age 65+ Psychiatric Obstetric Newborn Surgical % | 4469 2359 4273 2128 3900 | 4712 2411 4209 2317 4176 | 4735 2408 4286 2254 4094 | | | |
| 5 6 7 8 9 | Total IP Discharges-Age 45-64 Total IP Discharges-Age 65+ Psychiatric Obstetric Newborn | 4469 2359 4273 2128 3900 3603 | 4712 2411 4209 2317 4176 3926 | 4735 2408 4286 2254 4094 3827 | | | |
| 5 6 7 8 9 | Total IP Discharges-Age 45-64 Total IP Discharges-Age 65+ Psychiatric Obstetric Newborn Surgical % | 4469 2359 4273 2128 3900 3603 | 4712 2411 4209 2317 4176 3926 | 4735 2408 4286 2254 4094 3827 | Trend | | |
| 5 6 7 8 9 10 | Total IP Discharges-Age 45-64 Total IP Discharges-Age 65+ Psychiatric Obstetric Newborn Surgical % Source: KHA PO101 | 4469 2359 4273 2128 3900 3603 27.0% | 4712 2411 4209 2317 4176 3926 27.1% | 4735 2408 4286 2254 4094 3827 26.9% | Trend | | |

TAB 6 Social & Rehab Services Profile. Behavioral health and rehabilitation care provide another important indicator of community health status. Below is a summary of the previous 3 years assistance:

| | | Johnson County | | | | | Trend |
|---------------------------------------|---------|----------------|---------|--------------|------------------------|--------------|-------|
| Source: Kansas Dept of | Per | sons Ser | ved | Ann | Annual Service Dollars | | |
| Social & Rehab Services | FY 2009 | FY 2010 | FY 2011 | FY 2009 | FY 2010 | FY 2011 | |
| Substance Abuse (PIHP) | 246 | 359 | 333 | \$440,031 | \$599,583 | \$ 678,118 | |
| Mental Health (PAHP) | 3,800 | 4,110 | 4,476 | \$8,515,086 | \$8,689,114 | \$9,874,655 | |
| Major Services (Average per Month) | | | | | | | |
| Temporary Assistance for Families | 2,136 | 2,635 | 2,786 | \$3,335,559 | \$3,784,053 | \$4,004,812 | |
| Child Care Assistance | 2,096 | 2,039 | 2,168 | \$10,929,024 | \$11,332,762 | \$11,195,415 | |
| Food Assistance | 13,996 | 18,378 | 21,932 | \$18,060,619 | \$27,517,590 | \$33,068,544 | |
| Energy Assistance (persons) | 6,207 | 7,119 | 9,245 | \$1,742,168 | \$1,282,538 | \$2,154,327 | |

TAB 7 Health Risk Profiles. Knowing community health risk factors and disease patterns can aid in the understanding "next steps" to improve health. Being overweight/obese; smoking, drinking in excess, not exercising etc can lead to poor health.

| | Indicator | | | | |
|---|--|-------------------|-------|--------|----------|
| | http://www.countyhealthrankings.org | Johnson Co | Trend | KS | Big 6 KS |
| 1 | Adult obesity | 24% | | 30.0% | 30% |
| 2 | Adult smoking | 14% | | 18.0% | 18% |
| 3 | Excessive drinking | 18% | | 15.0% | 17% |
| 1 | Inadequate social support | 12% | | 16.0% | 16% |
| 4 | Physical inactivity | 17% | | 24.0% | 23% |
| 2 | Poor mental health days | 2.4 | | 2.8 | 2.9 |
| 3 | Poor physical health days | 3.4 | | 3.0 | 3.2 |
| # | HealthMatters.com Categories | Johnson | Trend | KS | Big 6 KS |
| 1 | Increased Lead Risk in Housing Rate (%) | 7.8% | | NA | 19.4% |
| 2 | Percentage of Adults Who are Binge Drinkers (% | 16.7% | | 14.5% | 15.3% |
| 3 | Percentage of Adults Who are Obese (%) | 22.0% | | 28.8% | 27.3% |
| | Percentage of Adults Who Currently Smoke | | | | |
| 4 | Cigarettes (%) | 12.4% | | 17.8% | 17.4% |
| # | HealthMatters.com Categories | Johnson | Trend | KS | Big 6 KS |
| | Age-Adjusted Years of Potential Life Lost - | | | | |
| 1 | Suicide | 434.4 | | 467.1 | 465.2 |
| | Age-Adjusted Years of Potential Life Lost - | | | | |
| 2 | Traffic Injury | 220.9 | | 546.9 | 337.1 |
| | Age-Adjusted Years of Potential Life Lost - | | | | |
| 3 | Unintentional Injuries (Yrs p/ 100,000 Pop) | 522.2 | | 1106.2 | 868.8 |

TAB 8 Uninsured Profiles. Based on synthetic estimations, the number of insured is documented below. Also, the amount of charity care (last 3 years of free care) from area providers is trended below.

| # | http://www.countyhealthrankings.org | Johnson Co | Trend | KS | Big 6 KS |
|---|--|-------------------|-------|-------------|----------|
| 1 | Diabetic screening | 84.0% | | 85% | 84% |
| 2 | Limited access to healthy foods | 2.0% | | 7% | 6% |
| 3 | Mammography screening | 74.0% | | 67% | 70% |
| # | HealthMatters.com Categories | Johnson Co | Trend | State of KS | Big 6 KS |
| | Percent of Infants Fully Immunized at 24 Months | | | | |
| 1 | (%) | 72.8% | | 71.7% | 66.7% |
| | Percentage of Adults Ages 18 Years and Older Who | | | | |
| | Received A Flu Shot During the Past 12 Months | | | | |
| 2 | (%) | 46.1% | | 41.9% | 43.1% |
| 3 | Annual check-up visit to PCP (past year) | NA | | NA | NA |
| 4 | Annual check-up visit to Dentist (past year) | NA | | NA | NA |
| 5 | Annual check-up visit to Eye Doctor (past year) | NA | | NA | NA |

TAB 9 Mortality Profile. The leading causes of county deaths are listed below. Areas of higher than expected are so noted.

| | Causes of Death by County of Residence, | | | | |
|----|---|-------------------|-------|-------------|----------|
| # | KS 2010 | Johnson Co | Trend | State of KS | Big 6 KS |
| | Totals | 3,300 | | 24,421 | 11,108 |
| 1 | Cancer | 775 | | 5,357 | 2,504 |
| 2 | Heart disease | 595 | | 5,402 | 2,258 |
| 3 | Other causes | 446 | | 3,272 | 1,546 |
| 4 | Atherosclerosis | 282 | | 390 | 334 |
| 5 | Cerebrovascular disease (Stroke) | 192 | | 1,367 | 631 |
| 6 | Chronic lower respiratory diseases | 177 | | 1,581 | 686 |
| 7 | Alzheimer's disease | 104 | | 816 | 326 |
| 8 | All other accidents & adverse effects | 80 | | 838 | 381 |
| 9 | Suicide | 80 | | 408 | 219 |
| 10 | Other digestive diseases | 67 | | 600 | 270 |
| 11 | Diabetes | 66 | | 655 | 258 |
| 12 | Kidney disease (nephritis/nephrotic syndrome/nephrosis) | 62 | | 581 | 256 |
| 13 | Pneumonia & influenza | 55 | | 555 | 219 |
| 14 | Other respiratory diseases | 50 | | 324 | 159 |
| 15 | Motor vehicle accidents | 40 | | 470 | 164 |

NOTE: Johnson County Chronic Diseases – such as heart disease, stroke, cancer, diabetes, and arthritis – are among the most common, costly, and preventable of all health problems in the U.S. Four modifiable health risk behaviors—lack of physical activity, poor nutrition, tobacco use, and excessive alcohol consumption are responsible for much of the illness, suffering, and early death related to chronic diseases. Chronic diseases account for roughly 75% of health care costs each year.

| Leading Causes of Death – Kansas & Johnson County Age Adjusted Mortality Rate (per 100,000) 2007 – 2011 | | | | |
|--|----------------|--------|--|--|
| Cause of Death | Johnson County | Kansas | | |
| Cancer | 150.9 | 173.1 | | |
| Heart disease | 120.5 | 167.1 | | |
| Cerebrovascular disease (Stroke) | 38.4 | 43.2 | | |
| Chronic lower respiratory diseases | 35.8 | 50.7 | | |
| Alzheimer's disease | 23.2 | 24.7 | | |
| Accidents & adverse effects | 15.7 | 27.4 | | |
| Pneumonia & influenza | 13.1 | 18.9 | | |
| Diabetes | 13.4 | 21.6 | | |
| Suicide | 12.1 | 13.4 | | |
| Kidney disease | 12.7 | 17.9 | | |
| Motor vehicle accidents | 6.9 | 15.0 | | |
| Chronic liver disease & cirrhosis* | 4.6 | 7.9 | | |
| Total | 635.4 | 769.6 | | |

| Leading Causes of Death – Kansas & Johnson County Age Adjusted Mortality Rate (per 100,000) 2007 – 2011 | | | | |
|--|-------|-------|----------|--|
| Cause of Death | White | Black | Hispanic | |
| Cancer | 151.7 | 208.8 | 73.2 | |
| Heart disease | 121.3 | 119 | 53.1 | |
| Cerebrovascular disease (Stroke) | 38 | - | - | |
| Chronic lower respiratory diseases | 36.4 | - | - | |
| Alzheimer's disease | 23.4 | - | - | |
| Accidents & adverse effects | 16.5 | - | - | |
| Pneumonia & influenza | 13 | - | - | |
| Diabetes | 12.9 | - | - | |
| Suicide | 12.8 | - | - | |
| Kidney disease | 12.6 | - | - | |
| Motor vehicle accidents | 6.6 | - | - | |
| Chronic liver disease & cirrhosis* | 4.9 | - | - | |
| Total | 636.9 | 782.7 | 408.9 | |

TAB 10 Preventive Health Profile. The following table reflects future health of county. This information also is an indicator of community awareness of preventative measures.

| # | http://www.countyhealthrankings.org | Johnson Co | Trend | KS | Big 6 KS |
|---|--|-------------------|-------|-------------|----------|
| 1 | Diabetic screening | 84.0% | | 85% | 84% |
| 2 | Limited access to healthy foods | 2.0% | | 7% | 6% |
| 3 | Mammography screening | 74.0% | | 67% | 70% |
| # | HealthMatters.com Categories | Johnson Co | Trend | State of KS | Big 6 KS |
| | Percent of Infants Fully Immunized at 24 Months | | | | |
| 1 | (%) | 72.8% | | 71.7% | 66.7% |
| | Percentage of Adults Ages 18 Years and Older Who | | | | |
| | Received A Flu Shot During the Past 12 Months | | | | |
| 2 | (%) | 46.1% | | 41.9% | 43.1% |
| 3 | Annual check-up visit to PCP (past year) | NA | | NA | NA |
| 4 | Annual check-up visit to Dentist (past year) | NA | | NA | NA |
| 5 | Annual check-up visit to Eye Doctor (past year) | NA | | NA | NA |

IV. Inventory of Community Health Resources

[SMMC community Health Needs Assessment]

| Carlin | | Inventory of Health Services 2012 - Johnson County, KS | | | | |
|--|------|--|------|-----|-------|--|
| Insert | Cat | | | | Other | |
| Hosp | | | | | | |
| Hosp | | | | | | |
| Hosp | | | + | | | |
| Hosp | | | | | | |
| Hosp Birthing/LDR/LDRP Room | | | + | | | |
| Hosp Breast Cancer / Screening Yes YES | | | | | | |
| Hosp | | | | VEC | | |
| Hosp | | | 162 | TES | | |
| Hosp | | | Voc | + | | |
| Hosp | | | + | | | |
| Hosp | | | | | | |
| Hosp | | | | Vas | | |
| Hosp | | | | 163 | | |
| Hosp | | | | | | |
| Hosp | | | + | | | |
| Hosp | | | 163 | + | Yes | |
| Hosp Diagnostic Radioisotope Facility | | | Yas | + | 163 | |
| Hosp Diagnostic/Invasive Catheterization Yes Hosp Electron Beam Computed Tomography (EBCT) Yes Yes Yes Yes Hosp Invariance Enrollment Assistance Services Yes Yes Yes Hosp Extracorporeal Shock Wave Lithotripter (ESWL) Yes Yes Hosp Fertility Clinic Yes Yes Hosp Fertility Clinic Yes Yes Hosp Fertility Clinic Yes Yes Hosp Genetic Testing/Counseling Yes Yes Hosp Genetic Testing/Counseling Yes Yes Hosp Heart Yes Yes Hosp Heart Yes Yes Hosp Hemodialysis Yes Yes Hosp Hemodialysis Yes Yes Hosp Hil/AlDSServices Yes Yes Hosp Intensity-Modulated Radiation Therapy (IGRT) Yes Intensity-Modulated Radiation Therapy (IMRT) 161 Yes Intensity-Modulated Radiation Therapy (IMRT) 161 Yes Intensity-Modulated Radiation Therapy (IMRT) 161 Yes Intensity-Modulated Care Unit Yes Intensity-Modulated Care Unit Yes Intermediate Care Unit Yes Intermediate Care Unit Yes Intermediate Care Unit Yes Yes Yes Intensity-Modulated Radiation Therapy (IMRT) 161 Yes Intermediate Care Unit Yes Yes Yes Intensity-Modulated Radiation Therapy (IMRT) 161 Yes Intermediate Care Unit Yes Yes Intermediate Care Unit Yes Yes Yes Yes Intensity Care Unit Yes Yes Yes Intensity Care Unit Yes Yes Yes Yes Yes Yes Intensity Care Unit Yes Yes Yes Yes Intensity Care Unit Yes Yes Yes Intensity Care Propagation (IMRI) | | | | + | | |
| Hosp Insurance Enrollment Assistance Services | | | | | | |
| Hosp | | | + | | | |
| Hosp Extracorporeal Shock Wave Lithotripter (ESWL) Yes | | | | Yes | | |
| Hosp Fertility Clinic Yes Hosp FullField Digital Mammography (FFDM) Yes Hosp FullField Digital Mammography (FFDM) Yes Hosp Geriatric Services Yes Hosp Heart Yes Hosp Hemodialysis Yes Yes Hosp Hemodialysis Yes Yes Hosp Hill/AlDSServices Yes Hosp Intensity Modulated Radiation Therapy (IGRT) Yes Intensity Modulated Radiation Therapy (IMRT) Yes Intermediate Care Unit Yes Yes Intermediate Care Unit Yes Yes Interventional Cardiac Catherterization Yes Yes Interventional Cardiac Catherterization Yes Yes Yes Hosp Liver Yes Yes Hosp Liver Yes Hosp Liver Yes Hosp Liver Yes Hosp MagneticResonance Imaging (MRI) Yes Hosp Mammograms Yes Yes Hosp Mobile Health Services Yes Multislice Spiral Computed Tomography (<64 slice CT) Yes Hosp Neonatal No Yes Yes Hosp Occupational Health Services Yes Hosp Occupational Health Services Yes Hosp Oncology Services Yes Hosp Orthopedic services Yes Hosp Orthopedic services Yes Hosp Orthopedic services Yes Hosp Orthopedic services Yes Hosp Palim Management Yes Yes Hosp Palim Management Yes Yes Hosp Positron Emission Tomography (PET) | | | | 103 | | |
| Hosp Genetic Testing/Counseling Yes Hosp Geriatric Services Yes Hosp Heart Yes Hosp Hemodialysis Yes Hosp Hil/AlDSServices Yes Hosp Inage-Guided Radiation Therapy (IGRT) Yes Hosp Inpatient Acute Care - Hospital services Yes Hosp Intensity-Modulated Radiation Therapy (IMRT) 161 Yes Hosp Intensive Care Unit Yes Hosp Internediate Care Unit Yes Hosp Interventional Cardiac Catherterization Yes Hosp Isolation room Yes Yes Hosp Liver Yes Hosp Lung Yes Hosp MagneticResonance Imaging (MRI) Yes Hosp Mobile Health Services Yes Hosp Multislice Spiral Computed Tomography (<64 slice CT) Yes Hosp Neurological services Yes Hosp Neurological services Yes Hosp Oncology Services Yes Hosp Oncology Services Yes Hosp Oncology Services Yes Hosp Onthopedic services Yes Hosp Oncology Services Yes Hosp Palimangement Yes Hosp Palimangement Yes Hosp Positron Emission Tomography (PET) Hosp Positron Emission Tomography (PET) | | | | | | |
| Hosp Genetic Testing/Counseling Yes Hosp Geriatric Services Yes Hosp Heart Yes Hosp Hemodialysis Yes Hosp Hemodialysis Yes Hosp Inage-Guided Radiation Therapy (IGRT) Yes Hosp Inpatient Acute Care - Hospital services Yes Hosp Intensity-Modulated Radiation Therapy (IMRT) 161 Yes Hosp Intensity-Modulated Radiation Therapy (IMRT) 161 Yes Hosp Internediate Care Unit Yes Hosp Interventional Cardiac Catherterization Yes Hosp Interventional Cardiac Catherterization Yes Hosp Isolation room Yes Yes Hosp Kidney Yes Hosp Lung Yes Hosp Lung Yes Hosp MagneticResonance Imaging (MRI) Yes Hosp Mobile Health Services Yes Hosp Multislice Spiral Computed Tomography (<64 slice CT) Yes Hosp Neurological services Yes Hosp Neurological services Yes Hosp Occupational Health Services Yes Hosp Occupational Health Services Yes Hosp Oncology Services Yes Hosp Oncology Services Yes Hosp Pain Management Yes Hosp Pain Management Yes Hosp Positron Emission Tomography (PET) Yes Hosp Positron Emission Tomography (PET/CT) Yes | | | | | | |
| Hosp Heart | | | + | | | |
| Hosp Heart | | | | | | |
| Hosp Hemodialysis Yes Wes HIV/AIDSServices Yes Image-Guided Radiation Therapy (IGRT) Yes Inpatient Acute Care - Hospital services Yes Intensity-Modulated Radiation Therapy (IMRT) 161 Yes Intensity Care Unit Yes Intensity Care Unit Yes Interventional Cardiac Catherterization Yes Interventional Cardiac Catherterization Yes Yes Yes Interventional Cardiac Catherterization Yes Yes Interventional Cardiac Catherterization Yes Interventional Cardiac Cather | | | | | | |
| Hosp HIV/AIDSServices Yes Hosp Image-Guided Radiation Therapy (IGRT) Yes Inpatient Acute Care - Hospital services Yes Intensity-Modulated Radiation Therapy (IMRT) 161 Yes Intensity-Modulated Radiation Therapy (IMRT) 161 Yes Intermediate Care Unit Yes Intermediate Care Unit Yes Interventional Cardiac Catherterization Yes Yes Hosp Liver Yes Yes Hosp Liver Yes Yes Hosp Liver Yes Hosp Hosp MagneticResonance Imaging (MRI) Yes Hosp MagneticResonance Imaging (MRI) Yes Hosp Mobile Health Services Yes Hosp Multislice Spiral Computed Tomography (<64 slice CT) Yes Hosp Multislice Spiral Computed Tomography (<64+ slice CT) Yes Hosp Neurological services Yes Hosp Obstetrics / Prenatal Yes Yes Hosp Obstetrics / Prenatal Yes Yes Hosp Orcology Services Yes Hosp Orthopedic services Yes Hosp Outpatient Surgery Yes Hosp Palinative Care Program Yes Hosp Palinative Care Program Yes Hosp Positron Emission Tomography (PET) | | | + | | | |
| Hosp Image-Guided Radiation Therapy (IGRT) Hosp Inpatient Acute Care - Hospital services Hosp Intensity-Modulated Radiation Therapy (IMRT) 161 Hosp Intensity Care Unit Hosp Internediate Care Unit Hosp Interventional Cardiac Catherterization Hosp Isolation room Yes Hosp Kidney Hosp Liver Hosp Lung Hosp Lung Hosp MagneticResonance Imaging (MRI) Hosp MagneticResonance Imaging (MRI) Hosp Multislice Spiral Computed Tomography (<64 slice CT) Hosp Multislice Spiral Computed Tomography (<64+ slice CT) Hosp Neonatal Hosp Neurological services Hosp Neurological services Hosp Obstetrics / Prenatal Hosp Occupational Health Services Hosp Oncology Services Hosp Orthopedic services Hosp Pain Management Hosp Palliative Care Program Hosp Physical Rehabilitation Hosp Physical Rehabilitation Hosp Positron Emission Tomography (PET) Hosp Positron Emission Tomography (PET/CT) Yes Hosp Positron Emission Tomography (PET/CT) | | | 1.00 | | Yes | |
| Hosp Inpatient Acute Care - Hospital services Hosp Intensity-Modulated Radiation Therapy (IMRT) 161 Hosp Intensive Care Unit Hosp Intermediate Care Unit Hosp Interventional Cardiac Catherterization Hosp Isolation room Hosp Kidney Hosp Liver Hosp Lung Hosp Lung Hosp MagneticResonance Imaging (MRI) Hosp Mobile Health Services Hosp Multislice Spiral Computed Tomography (<64 slice CT) Hosp Multislice Spiral Computed Tomography (<64+ slice CT) Hosp Neonatal Hosp Neurological services Hosp Obstetrics / Prenatal Hosp Occupational Health Services Hosp Orthopedic services Hosp Orthopedic services Hosp Onthopedic services Hosp Palinative Care Program Hosp Physical Rehabilitation Hosp Positron Emission Tomography (PET) | | | Yes | | | |
| Hosp Intensity-Modulated Radiation Therapy (IMRT) 161 Hosp Intensive Care Unit Hosp Intermediate Care Unit Hosp Interventional Cardiac Catherterization Hosp Isolation room Kidney Hosp Liver Hosp Liver Hosp Lung Hosp MagneticResonance Imaging (MRI) Hosp Mammograms Hosp Mobile Health Services Hosp Multislice Spiral Computed Tomography (<64 slice CT) Hosp Neonatal Hosp Neonatal Hosp Neurological services Hosp Obstetrics / Prenatal Hosp Occupational Health Services Hosp Oncology Services Hosp Onthopedic services Hosp Onthopedic services Hosp Othopedic services Hosp Palinative Care Program Hosp Pediatric Hosp Physical Rehabilitation Hosp Positron Emission Tomography (PET) Hosp Positron Emission Tomography (PET) Yes Hosp Positron Emission Tomography(PET) Yes | | | | | | |
| Hosp Intensive Care Unit Hosp Interwediate Care Unit Hosp Interventional Cardiac Catherterization Hosp Isolation room Hosp Isolation room Hosp Kidney Hosp Kidney Hosp Liver Hosp Lung Hosp MagneticResonance Imaging (MRI) Hosp Mammograms Hosp Mammograms Hosp Multislice Spiral Computed Tomography (<64 slice CT) Hosp Multislice Spiral Computed Tomography (<64+ slice CT) Hosp Neonatal Hosp Neurological services Hosp Obstetrics / Prenatal Hosp Occupational Health Services Hosp Oncology Services Hosp Onthopedic services Hosp Onthopedic services Hosp Outpatient Surgery Hosp Palinative Care Program Hosp Palilative Care Program Hosp Physical Rehabilitation Hosp Positron Emission Tomography (PET) Hosp Positron Emission Tomography (PET) Hosp Positron Emission Tomography (PET) Hosp Positron Emission Tomography/CT (PET/CT) | | | | | | |
| Hosp Intermediate Care Unit Hosp Interventional Cardiac Catherterization Hosp Isolation room Hosp Kidney Hosp Kidney Hosp Liver Hosp Lung Hosp MagneticResonance Imaging (MRI) Hosp Mammograms Hosp Mobile Health Services Hosp Multislice Spiral Computed Tomography (<64 slice CT) Hosp Multislice Spiral Computed Tomography (<64+ slice CT) Hosp Neonatal Hosp Neurological services Hosp Obstetrics / Prenatal Hosp Occupational Health Services Hosp Oncology Services Hosp Onthopedic services Hosp Onthopedic services Hosp Opthopedic services Hosp Palilative Care Program Hosp Pediatric Hosp Positron Emission Tomography (PET) Hosp Positron Emission Tomography (PET) Hosp Positron Emission Tomography (PET) Hosp Positron Emission Tomography/CT (PET/CT) | | | | | | |
| Hosp Interventional Cardiac Catherterization Yes Yes Yes Yes Hosp Kidney Yes Yes Yes Hosp Liver Yes Yes Hosp Lung Yes MagneticResonance Imaging (MRI) Yes MagneticResonance Imaging (MRI) Yes Mobile Health Services Yes Hosp Multislice Spiral Computed Tomography (<64 slice CT) Yes Hosp Multislice Spiral Computed Tomography (<64+ slice CT) Yes Hosp Neonatal No Yes Yes Hosp Neurological services Yes Hosp Obstetrics / Prenatal Yes Yes Yes Hosp Oncology Services Yes Hosp Oncology Services Yes Hosp Orthopedic services Yes Hosp Outpatient Surgery Yes Hosp Palliative Care Program Yes Hosp Palliative Care Program Yes Hosp Physical Rehabilitation Yes Positron Emission Tomography/CT (PET/CT) Yes Hosp Positron Emission Tomography/CT (PET/CT) | | | | | | |
| Hosp Isolation room Hosp Kidney Hosp Liver Hosp Lung Hosp MagneticResonance Imaging (MRI) Hosp Mammograms Hosp Mobile Health Services Hosp Multislice Spiral Computed Tomography (<64 slice CT) Hosp Multislice Spiral Computed Tomography (<64 slice CT) Hosp Neonatal Hosp Neurological services Hosp Neurological services Hosp Obstetrics / Prenatal Hosp Occupational Health Services Hosp Oncology Services Hosp Onthopedic services Hosp Outpatient Surgery Hosp Palin Management Hosp Pediatric Hosp Physical Rehabilitation Hosp Positron Emission Tomography (PET) Hosp Positron Emission Tomography/CT (PET/CT) Yes Hosp Positron Emission Tomography/CT (PET/CT) Yes Hosp Positron Emission Tomography/CT (PET/CT) | | | Yes | | | |
| Hosp Kidney Yes Hosp Liver Yes Hosp Lung Yes Hosp MagneticResonance Imaging (MRI) Yes Hosp Mammograms Yes Hosp Mobile Health Services Hosp Multislice Spiral Computed Tomography (<64 slice CT) Yes Hosp Multislice Spiral Computed Tomography (<64 slice CT) Yes Hosp Multislice Spiral Computed Tomography (<64 slice CT) Hosp Neonatal No Yes Hosp Neurological services Hosp Obstetrics / Prenatal Yes Yes Hosp Occupational Health Services Hosp Oncology Services Hosp Onthopedic services Hosp Onthopedic services Hosp Outpatient Surgery Hosp Pain Management Hosp Palliative Care Program Hosp Pediatric Hosp Physical Rehabilitation Festivation Hosp Positron Emission Tomography (PET) Festivation Yes Hosp Positron Emission Tomography/CT (PET/CT) Yes | | | Yes | Yes | | |
| Hosp Lung Hosp MagneticResonance Imaging (MRI) Hosp Mammograms Hosp Mobile Health Services Hosp Multislice Spiral Computed Tomography (<64 slice CT) Hosp Multislice Spiral Computed Tomography (<64 slice CT) Hosp Multislice Spiral Computed Tomography (<64 slice CT) Hosp Menatal No Yes Hosp Neurological services Hosp Obstetrics / Prenatal Yes Yes Hosp Occupational Health Services Hosp Oncology Services Hosp Orthopedic services Hosp Outpatient Surgery Hosp Pain Management Hosp Palliative Care Program Hosp Pediatric Hosp Physical Rehabilitation Hosp Positron Emission Tomography (PET) Hosp Positron Emission Tomography/CT (PET/CT) Yes | | Kidney | Yes | | | |
| Hosp Lung Hosp MagneticResonance Imaging (MRI) Hosp Mammograms Yes Hosp Mobile Health Services Hosp Multislice Spiral Computed Tomography (<64 slice CT) Hosp Multislice Spiral Computed Tomography (<64 slice CT) Hosp Multislice Spiral Computed Tomography (<64 slice CT) Hosp Neonatal No Yes Hosp Neurological services Hosp Obstetrics / Prenatal Yes Yes Hosp Occupational Health Services Hosp Oncology Services Yes Hosp Orthopedic services Yes Hosp Outpatient Surgery Hosp Pain Management Yes Hosp Palliative Care Program Hosp Pediatric Hosp Physical Rehabilitation Yes Hosp Positron Emission Tomography (PET) Hosp Positron Emission Tomography/CT (PET/CT) Yes | | | Yes | | | |
| Hosp MagneticResonance Imaging (MRI) Yes Hosp Mammograms Yes Hosp Mobile Health Services Yes Hosp Multislice Spiral Computed Tomography (<64 slice CT) Yes Hosp Menatal No Yes Hosp Neurological services Yes Yes Hosp Obstetrics / Prenatal Yes Yes Hosp Occupational Health Services Yes Yes Hosp Oncology Services Yes Yes Hosp Orthopedic services Yes Yes Hosp Pain Management Yes Yes Hosp Palliative Care Program Yes Yes Hosp Physical Rehabilitation Yes Hosp Hosp Positron Emission Tomography(PET) Yes Hosp Positron Emission Tomography(CT (PET/CT) Yes | | | | | | |
| Hosp Mobile Health Services Hosp Multislice Spiral Computed Tomography (<64 slice CT) Hosp Multislice Spiral Computed Tomography (<64 slice CT) Hosp Neonatal Hosp Neurological services Hosp Obstetrics / Prenatal Hosp Occupational Health Services Hosp Oncology Services Hosp Orthopedic services Hosp Outpatient Surgery Hosp Pain Management Hosp Palliative Care Program Hosp Physical Rehabilitation Hosp Positron Emission Tomography (PET) Hosp Positron Emission Tomography/CT (PET/CT) Yes Yes Yes Yes Yes Hosp Positron Emission Tomography/CT (PET/CT) Yes Hosp Positron Emission Tomography/CT (PET/CT) | | MagneticResonance Imaging (MRI) | Yes | | | |
| Hosp Multislice Spiral Computed Tomography (<64 slice CT) Hosp Multislice Spiral Computed Tomography (<64 slice CT) Hosp Neonatal Hosp Neurological services Hosp Obstetrics / Prenatal Hosp Occupational Health Services Hosp Oncology Services Hosp Orthopedic services Hosp Outpatient Surgery Hosp Pain Management Hosp Palliative Care Program Hosp Physical Rehabilitation Hosp Positron Emission Tomography/CT (PET/CT) Yes Yes Yes Hosp Positron Emission Tomography/CT (PET/CT) Yes Hosp Positron Emission Tomography/CT (PET/CT) | | | Yes | | | |
| HospMultislice Spiral Computed Tomography (<64+ slice CT)YesHospNeonatalNoYesHospNeurological servicesYesYesHospObstetrics / PrenatalYesYesHospOccupational Health ServicesYesYesHospOncology ServicesYesYesHospOrthopedic servicesYesYesHospOutpatient SurgeryYesYesHospPain ManagementYesYesHospPediatricYesYesHospPhysical RehabilitationYesYesHospPositron Emission Tomography (PET)YesYesHospPositron Emission Tomography/CT (PET/CT)Yes | | | Yes | | | |
| HospMultislice Spiral Computed Tomography (<64+ slice CT)YesHospNeonatalNoYesHospNeurological servicesYesYesHospObstetrics / PrenatalYesYesHospOccupational Health ServicesYesYesHospOncology ServicesYesYesHospOrthopedic servicesYesYesHospOutpatient SurgeryYesYesHospPain ManagementYesYesHospPediatricYesYesHospPhysical RehabilitationYesYesHospPositron Emission Tomography (PET)YesYesHospPositron Emission Tomography/CT (PET/CT)Yes | | | Yes | | | |
| Hosp Neurological services Hosp Obstetrics / Prenatal Hosp Occupational Health Services Hosp Oncology Services Hosp Orthopedic services Hosp Outpatient Surgery Hosp Pain Management Hosp Palliative Care Program Hosp Physical Rehabilitation Hosp Positron Emission Tomography/CT (PET/CT) Yes Yes Yes Yes Yes Yes Yes Ye | | | Yes | | | |
| Hosp Obstetrics / Prenatal Yes Yes Hosp Occupational Health Services Yes Hosp Oncology Services Yes Hosp Orthopedic services Yes Hosp Outpatient Surgery Yes Hosp Pain Management Yes Hosp Palliative Care Program Yes Hosp Pediatric Yes Hosp Physical Rehabilitation Yes Hosp Positron Emission Tomography (PET) Yes Hosp Positron Emission Tomography/CT (PET/CT) Yes | Hosp | Neonatal | No | | Yes | |
| Hosp Occupational Health Services Yes Hosp Oncology Services Yes Hosp Orthopedic services Yes Hosp Outpatient Surgery Yes Hosp Pain Management Yes Hosp Palliative Care Program Yes Hosp Pediatric Yes Hosp Physical Rehabilitation Yes Hosp Positron Emission Tomography (PET) Yes Hosp Positron Emission Tomography/CT (PET/CT) Yes | | | Yes | | | |
| Hosp Oncology Services Hosp Orthopedic services Hosp Outpatient Surgery Hosp Pain Management Hosp Palliative Care Program Hosp Pediatric Hosp Physical Rehabilitation Hosp Positron Emission Tomography (PET) Hosp Positron Emission Tomography/CT (PET/CT) Yes Yes Yes Yes Yes Yes | Hosp | | Yes | Yes | | |
| Hosp Orthopedic services Hosp Outpatient Surgery Hosp Pain Management Hosp Palliative Care Program Hosp Pediatric Hosp Physical Rehabilitation Hosp Positron Emission Tomography (PET) Hosp Positron Emission Tomography/CT (PET/CT) Yes Yes Yes Yes Yes | • | | Yes | | | |
| Hosp Outpatient Surgery Hosp Pain Management Hosp Palliative Care Program Hosp Pediatric Hosp Physical Rehabilitation Hosp Positron Emission Tomography (PET) Hosp Positron Emission Tomography/CT (PET/CT) Yes Yes Yes Yes Yes | | | Yes | | | |
| Hosp Pain Management Yes Hosp Palliative Care Program Yes Hosp Pediatric Yes Hosp Physical Rehabilitation Yes Hosp Positron Emission Tomography (PET) Yes Hosp Positron Emission Tomography/CT (PET/CT) Yes | | • | Yes | | | |
| Hosp Palliative Care Program Yes Hosp Pediatric Yes Hosp Physical Rehabilitation Yes Hosp Positron Emission Tomography (PET) Yes Hosp Positron Emission Tomography/CT (PET/CT) Yes | | | Yes | | | |
| Hosp Pediatric Yes Hosp Physical Rehabilitation Yes Hosp Positron Emission Tomography (PET) Yes Hosp Positron Emission Tomography/CT (PET/CT) Yes | Hosp | Pain Management | Yes | | | |
| Hosp Physical Rehabilitation Yes Hosp Positron Emission Tomography (PET) Yes Hosp Positron Emission Tomography/CT (PET/CT) Yes | Hosp | Palliative Care Program | Yes | | | |
| Hosp Positron Emission Tomography (PET) Hosp Positron Emission Tomography/CT (PET/CT) Yes Yes | • | | Yes | | | |
| Hosp Positron Emission Tomography/CT (PET/CT) Yes | | | Yes | | | |
| | | | Yes | | | |
| Hosp Psychiatric Services No Yes | | | Yes | | | |
| | Hosp | Psychiatric Services | No | | Yes | |

| | Inventory of Health Services 2012 - John | nson Co | unty, KS | |
|-------|--|----------|-----------|-------|
| Cat | HC Services Offered in county: Yes / No | Hospital | HLTH Dept | Other |
| Hosp | Radiology, Diagnostic | Yes | | |
| Hosp | Radiology, Therapeutic | Yes | | |
| Hosp | Reproductive Health | Yes | Yes | |
| Hosp | Robotic Surgery | | | Yes |
| Hosp | Shaped Beam Radiation System 161 | Yes | | |
| Hosp | Single Photon Emission Computerized Tomography (SPECT) | Yes | | |
| Hosp | Sleep Center | Yes | | |
| Hosp | Social Work Services | Yes | Yes | |
| Hosp | Sports Medicine | Yes | | |
| Hosp | Stereotactic Radiosurgery | Yes | | |
| Hosp | Swing Bed Services | Yes | | |
| | Transplant Services | | | |
| Hosp | Trauma Center | | | Yes |
| Hosp | Ultrasound | Yes | | |
| Hosp | Women's Health Services | Yes | Yes | |
| Hosp | Wound Care | Yes | | |
| SR | Adult Day Care Program | Yes | | |
| SR | Assisted Living | Yes | | |
| SR | Home Health Services | Yes | Yes | |
| SR | Hospice | Yes | | |
| SR | LongTerm Care | Yes | | |
| SR | Nursing Home Services | Yes | | |
| SR | Retirement Housing | Yes | | |
| SR | Skilled Nursing Care | Yes | | |
| ER | Emergency Services | Yes | | |
| ER | Urgent Care Center | Yes | | |
| ER | Ambulance Services | Yes | | |
| SERV | Alcoholism-Drug Abuse | | | Yes |
| | Blood Donor Center | Yes | | |
| | Chiropractic Services | | | Yes |
| | Complementary Medicine Services | Yes | | |
| | Dental Services | | | Yes |
| | Fitness Center | | | Yes |
| | Health Education Classes | Yes | Yes | |
| | Health Fair (Annual) | Yes | | |
| | Health Information Center | Yes | Yes | |
| SERV | Health Screenings | Yes | Yes | |
| | Meals on Wheels | | | Yes |
| | Nutrition Programs | Yes | Yes | |
| | Patient Education Center | Yes | | |
| SERV | Support Groups | Yes | | |
| | Teen Outreach Services | | Yes | |
| SERV | Tobacco Treatment/Cessation Program | | Yes | |
| SERV | Transportation to Health Facilities | Yes | | |
| OLIVE | | | | |

| Providers Delivering Care | | | | | |
|--------------------------------------|--------------|-----------------|------------------|--|--|
| SMMC Primary Service | e Area - Jo | hnson Cou | inty KS | | |
| | County | Shawnee Mission | Medical Center * | | |
| # of FTE Providers working in county | Office Based | MDs / DOs | PA / NP | | |
| Primary Care: | | | | | |
| Family Practice | 207.0 | 78.0 | 1.0 | | |
| Internal Medicine / Geriatrician | 134.0 | 30.0 | 1.0 | | |
| Obstetrics/Gynecology | 141.0 | 66.0 | 8.0 | | |
| Pediatrics | 71.0 | 57.0 | 1.0 | | |
| Medicine Specialists: | | | | | |
| Allergy/Immunology | 25.0 | 11.0 | | | |
| Cardiology | 76.0 | 18.0 | | | |
| Dermatology | 31.0 | 10.0 | | | |
| Endocrinology | 13.0 | 5.0 | | | |
| Gastroenterology | 49.0 | 22.0 | | | |
| Oncology/RADO | 43.0 | 18.0 | | | |
| Infectious Diseases | 4.0 | 7.0 | | | |
| Nephrology | 9.0 | 9.0 | | | |
| Neurology | 23.0 | 4.0 | | | |
| Psychiatry | 66.0 | 26.0 | | | |
| Pulmonary | 23.0 | 10.0 | | | |
| Rheumatology | 13.0 | 1.0 | | | |
| - thousand to be given by | 10.0 | | | | |
| Surgery Specialists: | | | | | |
| General Surgery / Colon / Oral | 55.0 | 16.0 | | | |
| Neurosurgery | 14.0 | 6.0 | | | |
| Ophthalmology | 91.0 | 31.0 | | | |
| Orthopedics | 66.0 | 16.0 | | | |
| Otolaryngology (ENT) | 21.0 | 13.0 | | | |
| Plastic/Reconstructive | 36.0 | 20.0 | | | |
| Thoracic/Cardiovascular/Vasc | 14.0 | 7.0 | | | |
| Urology | 32.0 | 10.0 | | | |
| Sidingy | 02.0 | 10.0 | | | |
| Hospital Based: | | | | | |
| Anesthesia/Pain | 90.0 | 16.0 | | | |
| Emergency | 48.0 | 18.0 | 12.0 | | |
| Radiology | 126.0 | 12.0 | | | |
| Pathology | 40.0 | 11.0 | | | |
| Hospitalist | 15.0 | 27.0 | | | |
| Neonatal/Perinatal | 9.0 | 9.0 | | | |
| Physical Medicine/Rehab | 30.0 | 11.0 | | | |
| Occ Medicine | 5.0 | 5.0 | | | |
| Podiatry | 25.0 | 0.0 | | | |
| Chiropractor | 66.0 | 0.0 | | | |
| Optometrist OD | 32.0 | 0.0 | | | |
| - Dentists | 109.0 | 0.0 | | | |
| TOTALS | 1852.0 | 600.0 | 23.0 | | |

^{*} Total credentialed doctors, physician assistants & nurse practioners with SMMC

General Online Healthcare Resources

Doctors and Dentists--General

<u>AMA Physician Select: Online Doctor Finder</u> (American Medical Association) <u>DocFinder</u> (Administrators in Medicine) <u>Find a Dentist</u> (Academy of General Dentistry) <u>Find a Dentist: ADA Member Directory</u> (American Dental Association) <u>Physician Compare</u> (Centers for Medicare & Medicaid Services)

Hospitals and Clinics--General

<u>Find a Health Center</u> (Health Resources and Services Administration) <u>Find a Provider: TRICARE Provider Directories</u> (TRICARE Management Activity) <u>Hospital Quality Compare</u> (Centers for Medicare & Medicaid Services)

Doctors and Dentists--Specialists

ACOG's Physician Directory (American College of Obstetricians and Gynecologists) ACR: Geographic Membership <u>Directory</u> (American College of Rheumatology) <u>American College of Surgeons Membership Directory</u> (American College of Surgeons) American Osteopathic Association D.O. Database (American Osteopathic Association) ASGE: Find a Doctor (American Society for Gastrointestinal Endoscopy) Cancer Genetics Services Directory (National Cancer Institute) Child and Adolescent Psychiatrist Finder (American Academy of Child and Adolescent Psychiatry) Dystonia: Find a Health Care Professional (Dystonia Medical Research Foundation) Expert Locator: Immunologists (Jeffrey Modell Foundation) Find a Dermatologic Surgeon (American Society for Dermatologic Surgery) Find a Dermatologist (American Academy of Dermatology) Find a Gastroenterologist (American College of Gastroenterology) Find a Gynecologic Oncologist (Society of Gynecologic Oncologists) Find a Hand Surgeon (American Society for Surgery of the Hand) Find a Hematologist (American Society of Hematology) Find a Neurologist (American Academy of Neurology) Find a Pediatric Dentist (American Academy of Pediatric Dentistry) Find a Pediatrician or Pediatric Specialist (American Academy of Pediatrics) Find a Periodontist (American Academy of Periodontology) Find a Physical Medicine & Rehabilitation Physician (American Academy of Physical Medicine and Rehabilitation) Find a Plastic Surgeon (American Society of Plastic Surgeons) Find a Podiatrist (American Podiatric Medical Association) Find a Thyroid Specialist (American Thyroid Association) Find a Urologist (American Urological Association) Find an ACFAS Physician (American College of Foot and Ankle Surgeons) Find an Allergist/Immunologist: Search (American Academy of Allergy, Asthma, and Immunology) Find an Endocrinologist (Hormone Health Network) Find an Eye M.D. (American Academy of Ophthalmology) Find an Interventional Radiologist (Society of Interventional Radiology) Find an Oncologist (American Society of Clinical Oncology) Find an Oral and Maxillofacial Surgeon (American Association of Oral and Maxillofacial Surgeons) Find an Orthopaedic Foot and Ankle MD (American Orthopaedic Foot and Ankle Society) Find an Otolaryngologist (ENT) (American Academy of Otolaryngology--Head and Neck Surgery) Finding an Eye Care Professional (National Eye Institute) GI Locator Service (American Gastroenterological Association)

Other Healthcare Providers

AMTA's Find a Massage Therapist (American Massage Therapy Association) Cancer Genetics Services Directory (National Cancer Institute) Find a Diabetes Educator (American Association of Diabetes Educators) Find a Genetic Counselor (National Society of Genetic Counselors) Find a Midwife (American College of Nurse-Midwives) Find a Nurse Practitioner (American Academy of Nurse Practitioners) Find a Physical Therapist (American Physical Therapy Association) Find a Professional: Online Directory of Audiology and Speech-Language Pathology Programs (American Speech-Language-Hearing Association) Find a Registered Dietitian (Academy of Nutrition and Dietetics) Find a Therapist (Anxiety Disorders Association of America) Find an Audiologist (American Academy of Audiology) Manual Lymphatic Drainage Therapists (National Lymphedema Network) National Register of Health Service Providers in Psychology (National Register of Health Service Providers in Psychology) NCCAOM: Find Nationally Certified Practitioners (National Certification Commission for Acupuncture and Oriental Medicine) Search for an Emergency Contraception Provider in the United States (Princeton University, Office of Population Research)

Hospitals and Clinics--Specialized

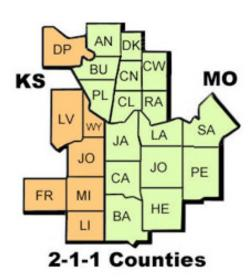
Accredited Birth Centers (Commission for the Accreditation of Birth Centers) Alzheimer's Disease Research Centers (National Institute on Aging) Cystic Fibrosis Foundation: Find a Chapter (Cystic Fibrosis Foundation) Cystic Fibrosis Foundation: Find an Accredited Care Center (Cystic Fibrosis Foundation) Dialysis Facility Compare (Centers for Medicare & Medicaid Services) FDA Certified Mammography Facilities (Food and Drug Administration) Find a Free Clinic (National Association of Free Clinics) Find an Indian Health Service Facility (Indian Health Service) Find Treatment Centers (American Cancer Society) Genetics Clinic Directory Search (University of Washington) Locate a Sleep Center in the United States by Zip Code (American Academy of Sleep Medicine) MDA ALS Centers (Muscular Dystrophy Association) Mental Health Services Locator (Substance Abuse and Mental Health Services Administration) NCI Designated Cancer Centers (National Cancer Institute) Neurofibromatosis Specialists (Children's Tumor Foundation) Post-Polio Directory 2011: Post-Polio Clinics, Health Professionals, Support Groups (Post-Polio Health International including International Ventilator Users Network) Spina Bifida Clinic Directory (Spina Bifida Association of America) Substance Abuse Treatment Facility Locator (Substance Abuse and Mental Health Services Administration) Transplant Center Search Form (BMT InfoNet) U.S. NMDP Transplant Centers (National Marrow Donor Program) VA Health Care Facilities Locator & Directory (Veterans Health Administration) Where to Donate Blood (AABB) Where to Donate Cord Blood (National Marrow Donor Program)

Other Healthcare Facilities and Services

Alzheimer's Disease Resource Locator (Fisher Center for Alzheimer's Research Foundation) American College of Radiology Accredited Facility Search (American College of Radiology) APA District Branch / State Association Directory (American Psychiatric Association) Directory of Organizations (Deafness and Communication Disorders) (National Institute on Deafness and Other Communication Disorders) Dog Guide Schools in the United States (American Foundation for the Blind) Eldercare Locator (Dept. of Health and Human Services) Find a Hospice or Palliative Care Program (National Hospice and Palliative Care Organization) Find Services (for People with Vision Loss) (American Foundation for the Blind) Find Urgent Care Centers by State (Urgent Care Association of America) Genetic Testing Laboratory Directory (University of Washington) Home Health Compare (Centers for Medicare & Medicaid Services) Medicare: Helpful Contacts (Centers for Medicare & Medicaid Services) Muscular Dystrophy Association Clinics and Services (Muscular Dystrophy Association) National Foster Care and Adoption Directory Search (Children's Bureau) Nursing Home Compare (Centers for Medicare & Medicaid Services) Organizations That Offer Support Services (National Cancer Institute) Poison Control Centers (American Association of Poison Control Centers) Resources and Information for Parents about Braille (American Foundation for the Blind) State-Based Physical Activity Program Directory (Centers for Disease Control and Prevention) TSA Chapters in the USA (Tourette Syndrome Association) Violence against Women: Resources by State (Dept. of Health and Human Services, Office on Women's Health) Where to Find Hair Loss Accessories and Breast Cancer Products (American Cancer Society)

SOURCE: MedlinePlus provides links to directories to help you find libraries, health professionals, services and facilities. NLM does not endorse or recommend the organizations that produce these directories, nor the individuals or organizations that are included in the directories.

United Way 2-1-1 Get Help. Give Help. My resource connection http://ims.jocogov.org/rc/



Need to find counseling? A health clinic? Job training? A food pantry? Want to volunteer or donate goods? Don't waste valuable time trying to find the right resource. By simply dialing 2-1-1 on your phone, you can make just one call to find or give help.

United Way 2-1-1 spans a 23-county area, including 7 counties in Kansas and 16 in Missouri, and has access to literally thousands of resources. And that comprehensive database is constantly being updated so you'll have accurate information. Plus, United Way 2-1-1 saves 9-1-1 for life and death emergencies.

United Way 2-1-1 is an easy-to-remember central phone number connecting people with available community resources and volunteer opportunities. You'll reach a trained, caring professional 7 days a week, 24 hours a day, 365 days a year. All for free, all confidential.

issues, particularly those requiring advocacy. The health care advocate can help with prescription assistance, medical supplies and equipment, medical transportation, referrals to community clinics, in-home health aid, support groups, immunizations and more.

For additional information about United Way's 2-1-1 services, call (816) 474-5112 or toll free at (866) 320-5764.

Johnson County KS Area Health Services Directory Table of Contents

Emergency Numbers

Police/Sheriff 911

Fire 911

Ambulance 911

Non-Emergency Numbers

| Johnson County Sheriff | 913-782-0720 |
|------------------------|--------------|
| Ambulance | 913-715-1950 |

Municipal Non-Emergency Numbers

| | Police/Sheriff | <u>Fire</u> |
|-----------------|----------------|--------------|
| Shawnee Mission | 913 631-2155 | 913 631-1080 |
| Overland Park | 913 895-6300 | 913 888-6066 |
| Lenexa | 913 477-7300 | 913 888-6380 |
| Olathe | 913 971-7500 | 913 971-6333 |
| Gardner | 913 856-7312 | 913 200-6784 |
| Spring Hill | 913 592-2700 | 913 681-2764 |

To provide updated information or to add new health and medical services to this directory, please contact:

Kansas Child/Adult Abuse and Neglect Hotline

800-922-5330

www.srskansas.org/hotlines.html

Domestic Violence Hotline

800-799-7233

www.ndvh.org

Emergency Management (Topeka)

785-274-1409

www.accesskansas.org/kdem

Federal Bureau of Investigation

866-483-5137

www.fbi.gov/congress/congress01/caruso100301.htm

Kansas Arson/Crime Hotline

800-KS-CRIME

800-572-1763

www.accesskansas.org/kbi

Kansas Bureau of Investigation

785-296-8200

www.accesskansas.org/kbi

Kansas Crisis Hotline (Domestic Violence/Sexual Assault)

888-END-ABUSE

www.kcsdv.org

Poison Control Center

800-222-1222

www.aapcc.org

Suicide Prevention Hotline

800-SUICIDE

http://hopeline.com

800-273-TALK

www.suicidepreventionlifeline.com

Toxic Chemical and Oil Spills

800-424-8802

www.epa.gov/region02/contact.htm

Allied Health

Heather Fowler, APRN Nephrology Associates 1295 E 151st Street / Suite 7 Olathe, KS 66062 (913)381-0622

Mark Pemberton, PA Neurosurg Assoc Of KS Chartered 20375 W 151st Street / Suite 205 Olathe, KS 66062 (913)829-3311

Denise Ayers, APRN Vascular Surgery Associates, PA 7420 Switzer Shawnee, KS 66203 (913)262-9201

Linda Beezley, APRN Vascular Surgery Associates, PA 7420 Switzer Shawnee, KS 66203 (913)262-9201

Julie Mills, APRN Vascular Surgery Associates, PA 7420 Switzer Shawnee, KS 66203 (913)262-9201

Stacy Ford, APRN Johnson County Ob/Gyn 7440 West Frontage Rd Shawnee, KS 66203 (913)236-6455

Jamie Boatman, APRN Sm Center For Pain Medicine 7315 Frontage Road / Suite 140 Shawnee Mission, KS 66204 (913)676-6843

Daphne Fry, APRN Sm Center For Pain Medicine 7315 Frontage Road / Suite 140 Shawnee Mission, KS 66204 (913)676-6843

Melanie Yunger, APRN Sm Center For Pain Medicine 7315 Frontage Road / Suite 140 Shawnee Mission, KS 66204 (913)676-6843

Kenneth Filsinger, PA-C Midwest Orthopaedics, P.A. 8800 W 75th St / Suite 350 Shawnee Mission, KS 66204 (913)362-8317

Christopher Welch, PA-C Midwest Orthopaedics, P.A. 8800 W 75th St / Suite 350 Shawnee Mission, KS 66204 (913)362-8317

Lisa Orrick, PA Midwest Medical Specialists, P.A. 8800 W 75th Street / Suite 140 Shawnee Mission, KS 66204 (913)722-5551

Erin Lovewell, APRN Sunflower Medical Group, PA 8800 W. 75th Street / Suite 300 Shawnee Mission, KS 66204 (913)722-4240

Nancy Delacruz, APRN Nephrology Physicians, PA 8901 W 74th Street / Suite 120 Shawnee Mission, KS 66204 (913)831-2430

Veronica Gavula, PA-C Neurosurg Assoc Of KS Chartered 9119 W 74th Street / Suite 260 Shawnee Mission, KS 66204 (913)432-1100

Constance Zuroske, APRN Neurosurg Assoc Of KS Chartered 9119 W 74th Street / Suite 260 Shawnee Mission, KS 66204 (913)432-1100

Kimberly Albright, APRN Women's Health Associates, P.A. 9119 W 74th Street / Suite 300 Shawnee Mission, KS 66204 (913)677-3113

Berdine Eby, APRN

Women's Health Associates, P.A. 9119 W 74th Street / Suite 300 Shawnee Mission, KS 66204 (913)677-3113

Heidi Peck, PA Women's Health Associates, P.A. 9119 W 74th Street / Suite 300 Shawnee Mission, KS 66204 (913)677-3113

Elizabeth Kearney, APRN Women's Clinic Of Johnson County 9119 W. 74th Street / Suite 268 Shawnee Mission, KS 66204 (913)491-4020

Glenna Quist, APRN Women's Clinic Of Johnson County 9119 W. 74th Street / Suite 268 Shawnee Mission, KS 66204 (913)491-4020

Gustav Riemer, PA Jeffrey Macmillan, MD 9119 West 74th Street / Suite 354 Shawnee Mission, KS 66204 (913)894-2121

Christopher Rose, PA-C William O. Reed, Jr, M.D. 9119 West 74th Street / Suite 354 Shawnee Mission, KS 66204 (913)432-7200

Beverly Wilson, APRN KC Cancer Center Sm Campus 9301 West 74th Street Shawnee Mission, KS 66204 (913)433-7622

Allison O'boynick, PA Kansas City Urology Care, P.A. 9301 West 74th Street / Suite 225 Shawnee Mission, KS 66204 (913)831-1003

Brice Weber, PA-C Kansas City Urology Care, P.A. 9301 West 74th Street / Suite 225 Shawnee Mission, KS 66204 (913)831-1003

Julie Brown, APRN Women's Care 9301 West 74th Street / Suite 325 Shawnee Mission, KS 66204 (913)384-4990

Kelly Jarczyk, APRN Women's Care 9301 West 74th Street / Suite 325 Shawnee Mission, KS 66204 (913)384-4990

Stacy Forrestt, PA-C Midwest Anesthesia Associates SMMC/Anesthesia Department / 9100 West 74th Street Shawnee Mission, KS 66204 (913)676-2679

Bella Birdashaw, APRN Emergency Specialists, P.A. (SMMC) SMMC/Emergency Department / 9100 West 74th Street Shawnee Mission, KS 66204 (913)676-2214

Lori Creasser, APRN Emergency Specialists, P.A. (SMMC) SMMC/Emergency Department / 9100 West 74th Street Shawnee Mission, KS 66204 (913)676-2214

Amanda Diskin, APRN Emergency Specialists, P.A. (SMMC) SMMC/Emergency Department / 9100 West 74th Street Shawnee Mission, KS 66204 (913)676-2214

Ashley Ferguson, APRN Emergency Specialists, P.A. (SMMC) SMMC/Emergency Department / 9100 West 74th Street Shawnee Mission, KS 66204 (913)676-2214

Michael Law, PA-C Emergency Specialists, P.A. (SMMC) SMMC/Emergency Department / 9100 West 74th Street Shawnee Mission, KS 66204 (913)676-2214

Laura Lindsey, PA-C Emergency Specialists, P.A. (SMMC) SMMC/Emergency Department / 9100 West 74th Street Shawnee Mission, KS 66204 (913)676-2214

Stephanie Marion, APRN Emergency Specialists, P.A. (SMMC) SMMC/Emergency Department / 9100 West 74th Street Shawnee Mission, KS 66204 (913)676-2214

Kirsten Mcguire, APRN Emergency Specialists, P.A. (SMMC) SMMC/Emergency Department / 9100 West 74th Street Shawnee Mission, KS 66204 (913)676-2214

Maria Petersen, APRN Emergency Specialists, P.A. (SMMC) SMMC/Emergency Department / 9100 West 74th Street Shawnee Mission, KS 66204 (913)676-2214

Margo Silva, APRN Emergency Specialists, P.A. (SMMC) SMMC/Emergency Department / 9100 West 74th Street Shawnee Mission, KS 66204 (913)676-2214

Karen Trees, APRN Emergency Specialists, P.A. (SMMC) SMMC/Emergency Department / 9100 West 74th Street Shawnee Mission, KS 66204 (913)676-2214

Derek Barnard, PA Premier Spine Care 5525 W 119th Street / Suite 210 Overland Park, KS 66209 (913)322-2700

Carrie Wixson, PA-C KC Spine & Sports Med Ctr 5701 W. 119th Street / Suite 308 Overland Park, KS 66209 (913)649-7300

Tamara Farmer, APRN Psychiatric Professional Assoc 10711 Barkley Leawood, KS 66211 (913)677-0500

Sarah Comegys, PA-C Pediatric Ortho Surgery Assoc 10730 Nall / Suite 202 Leawood, KS 66211 (913)451-0000

Edwina Parrish-Littlejohn, PA Precision Spine And Ortho Spec, Llc 10777 Nall / Suite 120 Leawood, KS 66211 (913)387-2800

Jennifer Riemer, PA-C Kansas City Ortho Institute 3651 College Blvd Leawood, KS 66211 (913)319-7632

Tracy Lown, PA-C Ortho And Sports Med Consultants 3651 College Blvd / Suite 100b Leawood, KS 66211 (913)362-0031

Ron Ross, PA Ortho And Sports Med Consultants 3651 College Blvd / Suite 100b Leawood, KS 66211 (913)362-0031

Lauren Zainfeld, PA-C

Ortho And Sports Med Consultants 3651 College Blvd / Suite 100b Leawood, KS 66211 (913)362-0031

Courtney Iverson, PA-C Ortho & Sports Med Consult. Chtd 3651 College Boulevard Leawood, KS 66211 9133197632

Jessica Huber, PA-C Gastrointestinal Associates, P.A. 10200 W 105th Street / Suite 200 Overland Park, KS 66212 (913)495-9600

Karen Luken, APRN Gastrointestinal Associates, P.A. 10200 W 105th Street / Suite 200 Overland Park, KS 66212 (913)495-9600

Susan Fajardo, PA Family Practice Associates 6345 Long Shawnee, KS 66216 (913)631-6400

Timothy Kalkman, PA-C Kansas City Sports Medicine 23401 Prairie Star Parkway Lenexa, KS 66227 (913)351-3005

Timothy Stallard, PA K.C. Bariatric, Llc 23401 Prairie Star Parkway / Suite 300 Lenexa, KS 66227 (913)677-6319

Audiologists

Timothy C Steele, President Associated Audiologists 12541 Foster St # 220 Overland Park, KS 66213 9134982827

Jim Cain, Owner Hearing Today Laboratory Inc 11954 W 95th St Lenexa, KS 66215 9138886336

Chiropractors

Don Reith Dr Don Reith DC 33255 Lexington Ave # B De Soto, KS 66018 9135833700

David A Matheny, Owner Matheny Chiropractic Office 122 E Park St Gardner, KS 66030 9138567067

David Hedman, Owner Hedman Chiropractic 1815 E Santa Fe St Gardner, KS 66030 9138842057

Tobi Jeurink, Owner Jeurink Family Chiro & Wllnss 325 E Main St # C Gardner, KS 66030 9138564595

Todd Winters, Owner Winters Chiropractic & Acpnctr 802 E Main St Gardner, KS 66030 9138568135

Tanya Schupbach, Owner Family Chiropractic Care 1500 E Kansas City Rd # 50 Olathe, KS 66061 9137642525

Jeremy Goodrum, Owner Key Dynamics Chiropractic 153 W 151st St # 150 Olathe, KS 66061 9133909355

C Droste, Manager Zafer Chiropractic Clinic 450 E Santa Fe St Olathe, KS 66061 9137806000

Leonard Heffernon, Principal Heffernon Chiropractic 573 E 126th Ter Olathe, KS 66061 9137686108

Stephanie Mealman, Owner Mealman Chiropractic 890 S Chestnut St Olathe, KS 66061 9137642850

Jena Jenssen, Owner Balanced Care Chiropractic 12049 S Strang Line Rd Olathe, KS 66062 9137684455

George Decker, Owner Decker Chiropractic Walk-In 13025 S Mur Len Rd # 100 Olathe, KS 66062 9138295111

Dennis W Miller, Owner Miller Chiropractic Health Ctr 13470 S Arapaho Dr # 150 Olathe, KS 66062 9137827260

Maria S Rapp Fulk Chiropractic Clinic 14101 S Mur Len Rd Olathe, KS 66062 9137646237

Jimmie D Williams Iii, Owner Williams Chiropractic Clinic 14101 S Mur Len Rd Olathe, KS 66062 9137649077

Clyde Morgan 1467 E 151st St Olathe, KS 66062 9137684909

Richard D Brown, Owner Back To Health & Wellness 1497 E 151st St Olathe, KS 66062 9138294909

Molly Meylor, Owner Procare Chiropractic 15024 S Blackbob Rd Olathe, KS 66062 9133931303

Brent L Kesler, Owner Olathe Chiropractic 15930 S Mur Len Rd Olathe, KS 66062 9137649393

Paul Schaal, Owner Schaal Health & Wellness Ctr 17520 S Cody St Olathe, KS 66062 9136851414 Kirk J Iodice Advanced Chiro & Rehab 20160 W 153rd St Olathe, KS 66062 9137642271

Cory Koch, Owner Koch Chiropractic 2139 E 151st St Olathe, KS 66062 9137680000

Brian Lane, Manager Lane Chiropractic 407 S Clairborne Rd # 201 Olathe, KS 66062 9137647722

John G Pickering, Owner Pickering Chiropractic 535 N Mur Len Rd Olathe, KS 66062 9133905533

Jere L Mills, Owner Mills Chiropractic & Wellness 601 N Mur Len Rd # 19 Olathe, KS 66062 9137645900

Troy Rockers, Manager Rockers Chiropractic 801 N Mur Len Rd # 102 Olathe, KS 66062 9132549495

Scott Knight, Owner Knight Chiropractic & Acpnctr Po Box 3418 Olathe, KS 66063 9133976900

Craig Baldwin, Owner Baldwin Chiropractic Health 21890 Old Kansas City Rd Spring Hill, KS 66083 9136862086

Matt Metcalf, Owner Metcalf Chiropractic 22450 S Harrison St # 101 Spring Hill, KS 66083 9135923541

Lois Webb 18515 Metcalf Ave # 1 Stilwell, KS 66085 9136812400

Brian Holdeman, Owner Freedom In Motion

Chiropractic 10100 W 87th St # 116 Overland Park, KS 66212 9138942070

Martin Decourcy, Owner Decourcy Chiropractic 10425 Marty St # 100 Overland Park, KS 66212 9133833031

Marty De Courcey, Owner Hackler Chiropractic 10425 Marty St # 100 Overland Park, KS 66212 9133833046

David Beisiegel, Owner Indian Creek Natural Medicine 10464 Metcalf Ave Overland Park, KS 66212 9136496677

Meagan Leahy, Owner Leahy Chiropractic 6540 W 95th St Overland Park, KS 66212 9133412825

Robert Kayser, Owner Kayser Chiropractic Wellness 6871 W 91st St Overland Park, KS 66212 9133415885

Melinda Trump, Owner Trump Chiropractic & Acpnctr 6871 W 91st St Overland Park, KS 66212 9133810740

Chris Leonardi, Owner Leonardi Chiropractic Inc 7070 W 107th St # 100 Overland Park, KS 66212 9133814357

Michael J Shara, Owner 7199 W 98th Ter Overland Park, KS 66212 9133412101

Grace Brewer 7199 W 98th Ter # 150 Overland Park, KS 66212 9136485700

Kevin R Mott, Owner Holistic Chiropractic Ctr 7199 W 98th Ter # 155 Overland Park, KS 66212 9133838881

Nathan D Bailey, Owner Bailey Chiropractic 8780 Mastin Ave # C Overland Park, KS 66212 9134928000

H Howard Hull Jr, Owner Hull Chiropractic Office 9341 W 87th St Overland Park, KS 66212 9138886789

R Wilson, Principal Jerry E Wilson DC 9712 W 97th St Overland Park, KS 66212 9135418825

Robert A Nab, Owner Nab Chiropractic 11960 W 119th St Overland Park, KS 66213 9133459229

Jonathan Wiggins, Partner Johnson Chiropractic & Acpnctr 12701 Metcalf Ave # 201 Overland Park, KS 66213 9138252550

Darcy Monti, Principal Renewed Life Chiropractic 8223 W 123rd Ter Overland Park, KS 66213 9136876604

Ralph Cardin, Owner Cardin Chiropractic 9159 W 133rd St Overland Park, KS 66213 9132398501

Blake Kivisto, Owner Kivisto Chiropractic 10628 W 87th St Overland Park, KS 66214 9138590282

Jacob Brittain, Owner Brittain Family Chiropractic 10841 W 87th St Overland Park, KS 66214 9138253900

Anthony Phillips, Partner Inside Sports Clinic 11301 W 88th St # 100 Overland Park, KS 66214 9138884845

Sean R Bennington, Owner Cornerstone Family Chiro 11542 W 95th St Overland Park, KS 66214 9134922225

Jesse D Walden 11652 W 75th St Overland Park, KS 66214 9138251235

Bryan Payne, Partner Chiropractic Injury & Wellness 11946 W 95th St Lenexa, KS 66215 9138880338

Thomas E Forbach 12800 W 87th Street Pkwy # 1 Lenexa, KS 66215 9138888414

Casey Merritt, Owner Merritt Chiropractic 12800 W 87th Street Pkwy # 200 Lenexa, KS 66215 9138886262

Frank Jiminez, Owner Integrity Chiropractic & Wllns 13200 W 95th St Lenexa, KS 66215 9138882066

Daphne Wickham, Owner Wickham Chiropractic 14910 W 87th Street Pkwy Lenexa, KS 66215 9134381115

Jade Meylor, Owner Meylor Chiropractic & Acpnctr 7922 Quivira Rd # A Lenexa, KS 66215 9132270909

Gail J Boyer, Owner Boyer Chiropractic 9770 Quivira Rd Lenexa, KS 66215 9134929290

Jared C Wisner, Owner Wisner Chiropractic 11720 W 135th St Overland Park, KS 66221 9138975485

Bruce E Swickard, Owner Swickard Chiropractic Clinic 15050 Antioch Rd # 102 Shawnee Mission, KS 66221 9138976717

Richard Snow, Owner Choice Of Health 9120 W 135th St # 205 Overland Park, KS 66221 9138140022

Thomas E Forbach, Owner 14201 Metcalf Ave Overland Park, KS 66223 9138149494

Jeff Psota, Owner Body Basics Chiropractic 14331 Metcalf Ave Overland Park, KS 66223 9136850023

Mark Calandro 7733 W 154th Ter # 1 Overland Park, KS 66223 9136811995

Jason Huffman, Owner Huffman Family Chiropractic 7811 W 151st St Shawnee Mission, KS 66223 9138518500

A Dunn, Owner Dunn Chiropractic 8024 W 151st St Overland Park, KS 66223 9138259281

Myron C Schmidt, Owner Schmidt Chiropractic Clinic 8310 W 151st St Shawnee Mission, KS 66223 9138972111

Clinics / Hospitals

Kristin Van Becelaere Gardner Vision Care 1725 E Santa Fe St Gardner, KS 66030 9138847316

Brian T Cook, Owner Cook Family Chiropractic 969 E Lincoln Ln Gardner, KS 66030 9138560244 Scott Chorny, Owner Permanent Headache Solutions Po Box 386 Gardner, KS 66030 9133904800

Michael Anderson, Exec Director Overland Park Regl Sleep Lab 11164 S Noble Dr # 100 Olathe, KS 66061 9133907064

Jon Andrade, President Heartland Medical Solutions 11333 S Parish St Olathe, KS 66061 9133905919

Joan Hinson 11583 S Northwood Dr Olathe, KS 66061 9134925782

Olathe Medical Ctr 20333 W 151st St Olathe, KS 66061 9137914200

Pat Katzer, Finance Exec Midwest Surgical Assoc 20375 W 151st St # 463 Olathe, KS 66061 9137828577

Richard Schumacher, Exec Director Da Vita Olathe Dialysis 732 W Frontier Ln Olathe, KS 66061 9133904937

Kim Miley, Owner Miley Chiropractic PA 13095 S Mur Len Rd # 170 Olathe, KS 66062 9133932611

Fred Clarke, Partner Life Chiropractic & Wellness 13849 S Mur Len Rd # E Olathe, KS 66062 9137647575

Julie Musick, Principal Mercy Children's Hospital 14943 S Summit St Olathe, KS 66062 9132348683 Karen Wright, Office Manager Nielson Family Dentistry 16500 Indian Creek Pkwy # 100 Olathe, KS 66062 9138298700

Nancy Hoppa, Administrator Diagnostic Imaging Ctr 1803 S Ridgeview Rd # 101 Olathe, KS 66062 9133977272

Kevin Hilger Hilger Chiropractic Clinic 1853 S Ridgeview Rd Olathe, KS 66062 9138291313

Charles E Fulk, Owner Fulk Chiropractic 2110 E Santa Fe St Olathe, KS 66062 9137646237

Leland W Klaassen PA 407 S Clairborne Rd # 203 Olathe, KS 66062 9137821335

Kent L Grassle 507 N Mur Len Rd Olathe, KS 66062 9137820873 Brett Dworkis, Owner Performance Chiropractic 708 S Rogers Rd # A Olathe, KS 66062 9137825000

Mike Malekyar, Owner Inner Wisdom Wellness Ctr 5807 Merriam Dr Shawnee, KS 66203 9137896965

Alan Morgan, Manager Cleveland Chiropractic College 10850 Lowell Ave Overland Park, KS 66210 8162340600

Jud Neal, CEO Western Missouri Radiological 10950 Grandview St # 200 Overland Park, KS 66210 9136424900

Ray N Conley, Administrator

Regional Imaging 8000 College Blvd Overland Park, KS 66210 9133383344

Keith Potter, CEO K C Urology 10701 Nall Ave # 100 Leawood, KS 66211 9133385585

Iris Jordan, Manager Opensided Mri Of Kansas 10955 Granada Ln Leawood, KS 66211 9134916736

W Christoph Cox, Partner Corinth Podiatry Group Inc 11111 Nall Ave # 208 Leawood, KS 66211 9134913311

Nancy Pierce, Manager Psychiatric & Counseling Assoc 11251 Nall Ave # 100 Leawood, KS 66211 9133277505

Thomas Boldry, President Surgery Center Of Leawood 11413 Ash St # 100 Leawood, KS 66211 9136619977

Ron Ellifrits, Marketing Comprehensive Health-Planned 4401 W 109th St # 100 Leawood, KS 66211 9133451400

Cindy A Daniels 5520 College Blvd # 370 Leawood, KS 66211 9136968865

Sally G Helton 5520 College Blvd # 370 Leawood, KS 66211 9136968844

Kristen De Hart, CEO Mid-America Rehabilitation 5701 W 110th St Leawood, KS 66211 9134912400

Randall O'Donnell, CEO Children's Mercy

5808 W 110th St Leawood, KS 66211 9136968000

Kari Lorenzen, Administrator Endoscopic Imaging Ctr 10200 W 105th St # 100 Overland Park, KS 66212 9134920800

Donna Newman, Manager Advanced Physical Therapy Ctr 10460 Mastin St # 150 Overland Park, KS 66212 9134927870

Jason L Pickel Family Health Ctr 10540 Barkley St # 210 Overland Park, KS 66212 9133815958

Scott Norman, President Millennium Medical Group Inc 10550 Marty St # 201 Overland Park, KS 66212 9133813124

Stephanie Becker, Owner Aspire Therapy Solutions 10580 Barkley St # 450 Overland Park, KS 66212 9135791809

Debbie Walker, Manager Passport Health Inc 8249 W 95th St # 105 Overland Park, KS 66212 9136526640

Brian Schnitta, Owner Natural Way Chiropractic 9150 Glenwood St Overland Park, KS 66212 9133851999

Valgean Schroll, Owner Advanced Skin Technologies 10316 W 119th Ter Overland Park, KS 66213 9133875476

Bradley M Woodle, Owner Advanced Sports Family Chrprct 12643 Metcalf Ave Overland Park, KS 66213 9136431771

Kelly Miles, Owner Healthy Bodies Healthy Minds 13404 W 121st St Overland Park, KS 66213 9133220279

Tori L Rebman, Owner Rebman Chiropractic & Nutri 7218 W 121st St Overland Park, KS 66213 9136488600

Angie Hoer, Marketing Marillac Center Inc 8000 W 127th St Overland Park, KS 66213 8165083354

Janet Cahill, Owner Lifes Pathways 8809 W 132nd PI Overland Park, KS 66213 9134066170

Koko Husain, Owner Star Chiropractic Family Clnc 11644 W 75th St # 102 Overland Park, KS 66214 9132489900

Timothy Wurst, Vice President Tvax Biomedical Llc 8006 Reeder St Overland Park, KS 66214 9134922221

Jeff Braun, President Medical Resources 8061 Flint St Overland Park, KS 66214 9132344641

Jay Sebelin, Administrator Surgicenter Of Johnson County 8800 Ballentine St Overland Park, KS 66214 9138944050

Gay Nord, CEO Overland Park Regional Med Ctr 10500 Quivira Rd Lenexa, KS 66215 9135415000

Karissa Cordas, Manager Children's Clinic 10600 Quivira Rd # 470 Lenexa, KS 66215 9138885198 Liz Prezant, Manager Quivira Internal Medicine 10601 Quivira Rd # 200 Lenexa, KS 66215 9135413340

Bob Bechard, President Us X-Ray 11201 Strang Line Rd Lenexa, KS 66215 9136520550

Tom Etter, Owner Etter Chiropractic 11240 Strang Line Rd Lenexa, KS 66215 9138297246

Nancy Champlin, Exec Director Autism Concepts Inc 11302 Strang Line Rd Lenexa, KS 66215 9136634100

Cheryl Hansen, Manager Columbia Diabetes Ctr 12200 W 106th St Lenexa, KS 66215 9135413296

Angie Leroux, Manager Concentra Medical Ctr 14809 W 95th St Lenexa, KS 66215 9138946664

Lisa Saunders, Administrator Concentra Medical Ctr 14831 W 95th St Lenexa, KS 66215 9138946601

Bob Badal, Marketing Da Vita Lenexa Dialysis 8630 Halsey St Lenexa, KS 66215 9138941100

Kenneth W Plumb 8700 Monrovia St # 302 Lenexa, KS 66215 9134925999

Kelly D Murphy 8700 Monrovia St # 310 Lenexa, KS 66215 9136347553

Stefanie M Spencer St Joseph Institute-The Deaf 8835 Monrovia St Lenexa, KS 66215 9133833535

Michaele Hearn, Manager Corporate Care 9040 Quivira Rd Lenexa, KS 66215 9134929675

Holly Martin, Manager Shawnee Mission Urgent Care 9040 Quivira Rd Lenexa, KS 66215 9138881151

Mark Franz, CEO Midwest Medical Svc Inc 8714 Deer Run St Shawnee Mission, KS 66220 9134223631

Nancy Bruner, Director Purehealth Medical Ctr 11400 W 135th St Overland Park, KS 66221 9138148800

Joleen Peterson, President Childrens Physical Therapy 9744 W 156th St Overland Park, KS 66221 9133396820

Victor Perez, Owner Renue Aesthetic Surgery 6300 W 143rd St # 210 Overland Park, KS 66223 9136851108

Dentists

Andrew Edwards Gardner Gentle Dental 434 W Main St Gardner, KS 66030 9138562333

Paul D Mabe, Principal D D S 971 E Lincoln Ln Gardner, KS 66030 9137075337

Meghan J Lindgren Po Box 486 Gardner, KS 66030 9138564465

Brent Von Behrens 11139 S Glenview Ln Olathe, KS 66061 9137806528

Daniel Bednarczyk Sunny Brook Dental 11164 S Noble Dr # 103 Olathe, KS 66061 9138297000

Oscar Boomsaad 121 N Chester St Olathe, KS 66061 9137824449

Laura E Brown 153 W 151st St # 130 Olathe, KS 66061 9137648883

Farrah Anderson Anderson Family Dentist 18130 W 119th St Olathe, KS 66061 9139487711

Larry J Gangel 24930 W 128th St Olathe, KS 66061 9137643232

Ross Headley, Principal Ross S Headley DDS 26165 W 111th PI Olathe, KS 66061 9137680006

William P Ryan Bradford Falls Dental 12710 S Pflumm Rd # 210 Olathe, KS 66062 9137645703

Lara L Tull 12710 S Pflumm Rd # 210 Olathe, KS 66062 9138291665

Yvonne Graf, Office Manager Fry Orthodontics 1295 E 151st St # 1 Olathe, KS 66062 9137648800

Thomas A Lovinggood 1295 E 151st St # 1 Olathe, KS 66062 9137821663

Ronald J Burgmeier Family Dentistry 13025 S Mur Len Rd # 250 Olathe, KS 66062 9137641169

Nick A Prater PA 13095 S Mur Len Rd # 160 Olathe, KS 66062 9137646222

Ray Rhoades Rhoades Family Dentistry 13400 S Blackbob Rd Olathe, KS 66062 9137828900

Samuel L Gutovitz 13470 S Arapaho Dr # 110 Olathe, KS 66062 9137800888

Travis L Howard 13772 S Blackbob Rd Olathe, KS 66062 9134698019

Jeremy Fry Fry Orthodontic Specialists 14184 W 121st Ter Olathe, KS 66062 9139048660

Steven L Brightwell DDS 14615 S Bond St Olathe, KS 66062 9138970389

Nancy Callaway, Office Manager Olathe Point Dental 14979 W 119th St Olathe, KS 66062 9137800080

Kayla Gorenc, Office Manager Dental Health Professionals 15010 S Blackbob Rd Olathe, KS 66062 9133908700

Jeremy Fry Fry Orthodontic Specialists 15060 S Blackbob Rd Olathe, KS 66062 9134699191

Karl A Breuckmann 15095 W 123rd St Olathe, KS 66062 9137826533

Jill C Jenkins 15151 S Blackbob Rd Olathe, KS 66062 9137645600

Debi Lindsey, Office Manager Oltjen Orthodontics PA 15159 S Blackbob Rd Olathe, KS 66062 9138298855

Rhonda Salazar, Office Manager Howell Family Dentistry 1576 S Mahaffie Cir Olathe, KS 66062 9133900077

Dayna Hunter, Office Manager Arbor Creek Dental 15990 S Bradley Dr Olathe, KS 66062 9133905300

Andrea Seela, Office Manager Young Orthodontics 15990 S Bradley Dr Olathe, KS 66062 9137686868

Catherine A Mowry Mowry Periodontics 16093 W 135th St Olathe, KS 66062 9133227286

Beth Saveston, Office Manager Olathe Endodontics 16093 W 135th St # A Olathe, KS 66062 9138290060

Steven D Green Midwest Oral & Maxillofacial 16093 W 135th St # B Olathe, KS 66062 9139487335

Crystal Hon, Office Manager Esthetic Enhancement 16103 W 135th St Olathe, KS 66062 9138299222

Cheryl H Daldrup 16624 W 132nd Cir Olathe, KS 66062 9137680737

Ira Neufeld Family Dental Care PA 1709 S Mur Len Rd Olathe, KS 66062 9137646440

Gloria Einhellig Einhellig Dentistry 1807 S Ridgeview Rd Olathe, KS 66062 9137820900

Jeffrey D Walmann 20168 W 153rd St Olathe, KS 66062 9138297668

Douglas W Crawford 2141 E 151st St Olathe, KS 66062 9137641018

Nickie L Perry 304 S Clairborne Rd # 100 Olathe, KS 66062 9137646367

Kim Resz, Office Manager Phye Family Dentistry PA 401 S Clairborne Rd # A Olathe, KS 66062 9137822231

Larry J Gangel 405 S Clairborne Rd # 3 Olathe, KS 66062 9137823382

R Paul Keim Jr 407 S Clairborne Rd Olathe, KS 66062 9137642403

Ellen Berry, Manager Health Partnership Clinic 407 S Clairborne Rd # 104 Olathe, KS 66062 9133939921

Kelly M Lineback 407 S Clairborne Rd # 200 Olathe, KS 66062 9137828838

Paul Rosel 509 N Mur Len Rd Olathe, KS 66062 9137820674

Kathryn Farruggia Appletree Cosmetic & Family 517 N Mur Len Rd Olathe, KS 66062 9137804084 Paul Rosel 601 N Mur Len Rd Olathe, KS 66062 9138294099

Nicholas W Kanakares Jr 601 N Mur Len Rd # 22 Olathe, KS 66062 9133979933

Loren Wilson, Office Manager Heidi Harman Orthodontics 601 N Mur Len Rd # 3 Olathe, KS 66062 9137827223

R Wayne Thompson Orthodontics 601 N Mur Len Rd # 4 Olathe, KS 66062 9137640880

Edward G Cantrell 601 N Mur Len Rd # 9 Olathe, KS 66062 9137649191

Shannon Russell, Office Manager Waters Davidson Family Dntstry 751 N Mur Len Rd # B Olathe, KS 66062 9137821330

Nevin Waters, DDS Waters Davidson Family Dntstry 751 N Mur Len Rd # B Olathe, KS 66062

Stephen Brotherson 751 N Mur Len Rd # B Olathe, KS 66062 9137820614

R D Wuthnow 9300 W 175th St Olathe, KS 66062 9138973597

Louis L Ott, Principal 9500 W 175th St Olathe, KS 66062 9138973611

Richard W Radke 9600 W 175th St Olathe, KS 66062 9138973600 Cheri Frost, Office Manager Pediatric Dental Specialists 975 N Mur Len Rd # A Olathe, KS 66062 9138290981

William E Bucher Bucher Family Dentistry 975 N Mur Len Rd # B Olathe, KS 66062 9137645114

Michael S Klein 975 N Mur Len Rd # C Olathe, KS 66062 9138294466

John T Fales Jr Fales Pediatric Dentristy Po Box 3718 Olathe, KS 66063 9137822207

Donna Eilenstine, Office Manager Spring Hill Dental Care 21900 S Webster St # A Spring Hill, KS 66083 9135922200

Andrea Seela, Office Manager Young Orthodontics 22438 S Harrison St Spring Hill, KS 66083 9134913400

Chellie Echols, Office Manager Spring Hill Family Dentistry 22450 S Harrison St # 102 Spring Hill, KS 66083 9135924149

Edward G Cantrell

402 N Webster St Spring Hill, KS 66083 9136862350

Robert W Biggs, Principal Biggs Robert & Sharon DDS 16113 Ash St Stilwell, KS 66085 9134021139

Bonna Yost, Office Manager First Star Farm 17885 Mission Rd Stilwell, KS 66085 9138513300 Bert W Oettmeier 18130 Windsor Dr Stilwell, KS 66085 9136819590

Dean P Dyer 11244 W 135th St Overland Park, KS 66221 9138976950

Luba Natanov, Office Manager Albert Dental 11532 W 135th St Overland Park, KS 66221 9139489488

Mark D Gilroy Gilroy Dental Care 11740 W 135th St Overland Park, KS 66221 9136811900

Patty Phillips, Office Manager Prairie Park Dental 12080 W 135th St Overland Park, KS 66221 9138147400

Jerri L Rice, Principal Jerri L Rice DDS 14120 Quivira Rd Overland Park, KS 66221 9138973340

Todd O'neil, Principal Todd M Oneil DDS 14801 Bond St Overland Park, KS 66221 9138512446

Patrice Amick, Office Manager Oral & Maxillofacial Surgery 8748 W 151st St Overland Park, KS 66221 9138973400

Karla Britain, Office Manager Stanley Fry Orthodontic Spec 8764 W 151st St Overland Park, KS 66221 9136855858

John Fasbinder, DDS Dental Surgery & Anesthesia 3700 West 83rd St #109 Prairie Village, KS 66208

Dietitians

Lorraine K Oberholtzer 18101 W 119th St Olathe, KS 66061 9137822197

Cheryl Carson, President C L Gerwick & Assoc Inc 10560 Barkley St # 340 Overland Park, KS 66212 9133833464

Maria L Boudreaux, Owner Maria L Boudreaux & Assoc 12019 Hemlock St Overland Park, KS 66213 9133817803

Health & Welfare Agencies

Jason Roth, Director National Kidney Foundation 6405 Metcalf Ave # 204 Mission, KS 66202 9132621551

Sandra Vader, Exec Director Community Health Charities 6405 Metcalf Ave # 315 Mission, KS 66202 9138317002

Debra Brook, Exec Director Alzheimer's Association 3846 W 75th St Prairie Village, KS 66207 9138313888

Catherine Rice, Exec Director International Tremor Fndtn Po Box 14005 Lenexa, KS 66285 9133413880

Health Services

Shellie Sulzberger, Owner Coding & Compliance Initiative 11409 S Gander St Olathe, KS 66061 9137681212

Michael Brown, Manager Physician Choice Natrl 24730 W 103rd Ter Olathe, KS 66061 9138299325

John Creal, Owner Infusystem 878 N Jan Mar Ct Olathe, KS 66061 9137802755

Janalea Hoffman, Owner Rhthmic Medicine 10425 W 177th Ter Olathe, KS 66062 9138515100

Mary L Kelso, President American National Health 11812 W 149th St Olathe, KS 66062 9138973418

David Nash, Principal Dr David Nash 15630 W 146th Ter Olathe, KS 66062 9137822785

Scott Moody, Principal Triad Inc 5216 W 166th St Stilwell, KS 66085 9132690770

Gail Shafton, President Cue Resources Inc 10643 W 115th PI Overland Park, KS 66210 9133380414

Patricia S Ireland 11011 King St # 140 Overland Park, KS 66210 9134511202

Norman G Wilcox, Principal Spring Hill Health Group Llc 11701 Nieman Rd Overland Park, KS 66210 9139452200

Paul Maccready, Principal Healthcare Administration 8500 W 110th St # 450 Overland Park, KS 66210 9136477929

Paul A Root, Principal Health Care Associated 8717 W 110th St # 500 Overland Park, KS 66210 9134694244

Whitney Courser, Vice President Nueterra Healthcare 11221 Roe Ave # 320 Leawood, KS 66211 8169313116 Paul Kramer, Principal Paul H Kramer 11516 Canterbury Cir Leawood, KS 66211 9134511197

Truett Swaim, Principal 11704 Canterbury Ct Leawood, KS 66211 9136633455

Carl N Stout 11707 Roe Ave Leawood, KS 66211 9133277028

Marion F Biondo, Principal 11717 Brookwood Ave Leawood, KS 66211 9134914747

Charles Sciolaro, Principal Charles M Sciolaro MD 3109 W 118th St # 101 Leawood, KS 66211 9134919847

Hillary Merryfield, Owner Service Dimensions Health Care 7211 W 98th Ter # 100 Overland Park, KS 66212 9136427900

Bruce Gardner, Principal Gardner Bio Medical Svc Inc 8533 W 90th Ter Overland Park, KS 66212 9133833286

Judy Martin, Owner Judy Martin 8715 W 93rd St Overland Park, KS 66212 9136480106

Walter Lewin, Owner Walter Lewin MD 8807 Riggs Cir Overland Park, KS 66212 9133851763

Kathy Kinder, Principal Kathy Kinder MD Llc 9801 W 100th Ter Overland Park, KS 66212 9139082554

Mathew Warren, Principal P A 12205 Knox St

Overland Park, KS 66213 9138977567

Kathleen Starr, Principal Starr Health Strategy Group 12847 Bluejacket St Overland Park, KS 66213 9135306519

Susan Wixon, Principal Girlfriends Wellness Exchange 12911 Eby Ln Overland Park, KS 66213 9134021675

Tom Spindler, Senior Vp Vha Mid-America 7415 W 130th St # 200 Overland Park, KS 66213 9133196200

Fredrick Manasseh, Principal Manasseh Fredrick Dr 10304 Garnett St Overland Park, KS 66214 9135995586

Libby Dalcamo, Principal Health Harmonix 20505 Crickett Ln Shawnee Mission, KS 66220 9137454024

David Rogers, Manager Screening Plus Llc 9645 Redbud Ln Shawnee Mission, KS 66220 9133839062

Janet D Byars, Principal Kansas City Marriage & Family 4901 W 136th St # 22 Overland Park, KS 66224 9138907281

Home Health Service

Chris Myers, Owner Avalon Home Health 1129 W Dennis Ave Olathe, KS 66061 9137809944

Debbie Brown, Director Amedisys Home Health Care 910 W Frontier Ln # 200 Olathe, KS 66061 9133976262

Brian Kelso, Owner

Heaven Sent Home Care 13914 S Kaw St Olathe, KS 66062 9133908758

Mike Hayden, President Alterna Care Infusion 15065 W 116th St Olathe, KS 66062 9139069260

Jessica Pappis, Manager Preferred Care At Home 15954 S Mur Len Rd # 363 Olathe, KS 66062 9137874642

Reba Paul, CEO Serene Care Inc 1801 E Stratford Rd Olathe, KS 66062 9132209397

Steve Roston, Manager Spectrum Home Svc 19947 W 162nd St Olathe, KS 66062 9132540004

Brad Evans, Administrator Hospice Advantage 6340 Glenwood St # 109 Mission, KS 66202 9138599582

Cindy Fahlgren, Exec Director Gentiva Health Svc 11011 King St # 115 Overland Park, KS 66210 9139060522

Karen Moore, President Health Mobility Inc 11425 Mastin St Overland Park, KS 66210 9134990766

Kami Sjoberg, Owner Right At Home 10977 Granada Ln # 230 Leawood, KS 66211 9133381919

Sharon Kleinschmidt, Administrator Carondelet Care Resources 11050 Roe Ave # 211 Leawood, KS 66211 9135294870

Tracy Lewandowski, Vice

President
Care Centrix
6130 Sprint Pkwy # 200
Leawood, KS 66211
9137495600

Karin Nielsen, Manager Brightstar Care 10100 W 87th St # 110 Overland Park, KS 66212 9135350255

Michael Doocy, Manager Maxim Healthcare Svc 10551 Barkley St # 308 Overland Park, KS 66212 9133850060

Alan Buberman, Manager Care Minders Home Care 10560 Barkley St # 380 Overland Park, KS 66212 9134002589

Christopher Roberts, Manager Community Living Opportunities 8518 Benson St Overland Park, KS 66212 9133416844

Erin Lampkin, Manager Integrity Home Care 8826 Santa Fe Dr # 209 Overland Park, KS 66212 9136851616

Jan Lewis, Director Catholic Charities Ne Kansas 9720 W 87th St Overland Park, KS 66212 9134332100

Louis S Warren, Owner Senior Helpers 7450 W 130th St # 170 Overland Park, KS 66213 9138514800

Lawrence G Wells, President Comprehensive Healthcare 11503 W 75th St # 201 Overland Park, KS 66214 9132683322

Kathy Murphy, Manager Critical Care Systems Inc 8053 Bond St Overland Park, KS 66214 9138940090 Jill Shores, Manager Alere Women's Health Care 8345 Lenexa Dr # 155 Overland Park, KS 66214 9133100191

Patrick Moloney, Manager Walgreens Infusion Svc 8940 Nieman Rd Overland Park, KS 66214 9135993745

Hospices

Char Shibel, Director Hospice Services Of Olathe Med 20333 W 151st St # 2-301 Olathe, KS 66061 9133248515

Tiffany James, Exec Director Catholic Charities Hospice 9740 W 87th St Overland Park, KS 66212 9137720463

Laboratories

Pamela Squire, President Carefore Medical Inc 11605 S Alden St Olathe, KS 66062 9133275445

Larry Mc Callon, Owner Woodland Dental Lab 407 S Clairborne Rd # 105 Olathe, KS 66062 9138294800

Tom Collins, Manager Heritage Labs Inc 560 N Rogers Rd Olathe, KS 66062 9137641045

Don Edmonsond, Owner Dental Concepts Inc Po Box 2785 Olathe, KS 66063 9138290242

Rachelle Kelly, Manager Antech Diagnostics 11950 W 110th St # B Overland Park, KS 66210 9135294392

Greg Kietges, President Physicians Reference Lab Llc 7800 W 110th St Overland Park, KS 66210 9133384070

Gilbert Teixeira, Owner Gilbert Dental Lab 9136 W 116th Ter Overland Park, KS 66210 9134510690

Cojun Kim, Manager Kupi Reproductive 10777 Nall Ave # 200 Leawood, KS 66211 9135883234

Julie Sager, Manager Lab Corp 11111 Nall Ave Leawood, KS 66211 9134698120

Dan Root, President
Dan Root Dental Laboratories
5201 College Blvd
Leawood, KS 66211
9134913555

Tim Rebori, Manager Arcpoint Labs Of Kansas City 10630 Metcalf Ave # B Overland Park, KS 66212 9136526868

Don Ely, Owner Valley View Dental Lab 8600 W 95th St Overland Park, KS 66212 9133818728

Henry Clark, Manager Total Sleep Diagnostic 12850 Metcalf Ave # 210 Overland Park, KS 66213 9138972413

Max Ambrosio, President Eurodent 8303 W 126th St # D Overland Park, KS 66213 9136859930

Bruce Lord, Owner Mission Dental Lab 10806 W 96th St Overland Park, KS 66214 9133817744

William Shaw, Owner Great Plains Laboratory 11813 W 77th St Overland Park, KS 66214 9133418949

Bruce Pouppirt, Partner Rate Llc 7601 Switzer St Overland Park, KS 66214 9139069844

Stan Kammerer, President A T Laboratories Inc 7917 Bond St Overland Park, KS 66214 9135993535

Alex Sokolovsky, Owner Dentek 8056 Reeder St Overland Park, KS 66214 9132621717

Matthew Council, Manager Severn Trent Labs 8407 Nieman Rd Overland Park, KS 66214 9138946706

Joan Carol, President
Whittco Inc
15389 Monrovia St
Overland Park, KS 66221
9138513464
Mental Health Services
Jeanine Gracy, Exec Director
Johnson County Regl
Prevention
1125 W Spruce St
Olathe, KS 66061
9137157880

Sharon Lawrenz, Exec Director Pathway To Hope 520 S Harrison St # 206 Olathe, KS 66061 9133978552

Brian Branch, Manager Lakemary Center Inc 671 N Somerset Ter Olathe, KS 66062 9138292701

Cynthia Schendel 8575 W 110th St Overland Park, KS 66210 9134511900

John Quick, CEO N D Health 9393 W 110th St # 600 Overland Park, KS 66210 9139828400

Holly Klein, Owner Holly Klein LSCW 10965 Granada Ln # 102 Leawood, KS 66211 9134002055

Dan Whitsitt
Dan Whitsitt LCPC
9036 W 95th St # 8
Overland Park, KS 66212
9134061649

Megan Edmonds, Director Kvc Behavioral Healthcare 7940 Marshall Dr Overland Park, KS 66214 9134998100 Nurses & Nurses' Registries R E Laing R E Laing 13951 W 158th St Olathe, KS 66062 9138291972

Natalie Schneider, Manager American Companion Care Llc 15461 S Acuff Ln Olathe, KS 66062 9133906300

Avis Eden, Director Parallon Workforce Mgmt Sltns 10955 Lowell Ave # 425 Overland Park, KS 66210 9133459006

Kathy Vaughn, Owner Professional Nursing Svc-KS 7400 College Blvd # 105 Overland Park, KS 66210 9136494401

Pat Moore, Owner Firstat Nursing Svc 8000 W 110th St # 115 Overland Park, KS 66210 9134515900

Tanya Trost, President Metropolitan Nursing 9393 W 110th St # 500 Overland Park, KS 66210 9132366710

Ron Zack, Owner Zack Group 6335 W 110th St Leawood, KS 66211 9134913562

Kathy Perry, President Favorite Healthcare Staffing 7255 W 98th Ter # 150 Overland Park, KS 66212 9133839733

Joy Dobler, Owner Superior Health Care Staffing 7299 W 98th Ter # 130 Overland Park, KS 66212 9133830991

Kim Ogden Kim Ogden 12330 Metcalf Ave # 550 Overland Park, KS 66213 8169427200

Arlene Matthews, President Care Dynamics Inc 12980 Metcalf Ave # 325 Overland Park, KS 66213 9133277976

Michelle Followell, Owner Midwest Vascular Access Llc 8207 Melrose Dr # 150 Overland Park, KS 66214 9135939557

Terri Hutton 8629 Bluejacket St # 102 Overland Park, KS 66214 9136770500

Hilda Erickson, Principal Hilda Erickson 10893 W 155th Ter Overland Park, KS 66221 9132627330

Nurses-Licensed

James F Peyton James F Peyton 11184 Antioch Rd # 327 Overland Park, KS 66210 8168201384

Nelda L Ebers Nelda L Ebers 10730 Nall Ave Leawood, KS 66211 8167635446

Gay Ann Colliton 12300 Metcalf Ave Overland Park, KS 66213 8163896030

Nurses-Practitioners

M T Sellers 22386 S Harrison St Spring Hill, KS 66083 9135922409

Catherine A Gordon 9209 W 110th St Overland Park, KS 66210 9139125860

Valerie A Jansen 10965 Granada Ln # 102 Leawood, KS 66211 9136633000

Tiwana C Allen 11729 Roe Ave Leawood, KS 66211 9133458404

Dennis Brown, Owner Care Staf 4400 W 109th St # 101 Leawood, KS 66211 9134982888

Kristi L Ott 5401 College Blvd # 110 Leawood, KS 66211 9134516261

Cheryl Smith, Owner Kansas City Home Care Inc 6400 W 110th St # 200 Leawood, KS 66211 9133414800

Cheryl L Daugherty 6509 W 103rd St Overland Park, KS 66212 9136493701

Dana C Hanson 11960 Quivira Rd # 100 Overland Park, KS 66213 9134027444

Martalea G Anselmo 7301 W 133rd St # 102 Overland Park, KS 66213 9138884567

Lucinda J Whitney 8000 W 127th St Overland Park, KS 66213 8165083300

Nutritionists

Dan Deweese, Site Manager

GNC 15163 W 119th St Olathe, KS 66062 9133900414

Gloria Hicks, Manager Johnson County Nutrition Ctr 401 N Madison St Spring Hill, KS 66083 9135923180

Charlene Morrison, Owner Midwest Nutrition 11836 Quivira Rd Overland Park, KS 66210 9136085192

Kathleen Cuddy, Manager Midwest Dairy Council 8645 College Blvd # 250 Overland Park, KS 66210 9133452225

Nancy Cimino, Owner GNC 4837 W 117th St Leawood, KS 66211 9133383244

John Ott, Site Manager GNC 11163 W 95th St Overland Park, KS 66214 9134920921

Eddie Gangriwala, Owner GNC 8716 W 135th St Overland Park, KS 66221 9136810349

Occupational Health & Safety Services

Becky Griffith, Owner Certified Hand Assoc 20375 W 151st St # 370 Olathe, KS 66061 9137804263

Jeff Kerns, CEO Examinetics 8900 Indian Creek Pkwy # 500 Overland Park, KS 66210 9137482000

Rick Murphy, Owner Healthy Solutions 6387 W 110th St Leawood, KS 66211 9133452223

Optometrists OD

Darin Nitschke, Owner Desoto Eye Care 33321 Lexington Ave De Soto, KS 66018 9135831991

Terry F Hawks, Partner Hawks Besler & Rogers 315 E Main St Gardner, KS 66030 9138566360

Trent Henderson, Principal Ridgeview Eye Care 10946 S Cornice St Olathe, KS 66061 9132319224

Justin Weigel, Owner In Sight Vision Ctr 11148 S Lone Elm Rd Olathe, KS 66061 9133906700

Neal D Troyer, Partner Troyer Weigel Eyecare 11148 S Lone Elm Rd Olathe, KS 66061 9133979200

Jacob Letourneau, Partner Eye Care Ridgeview 18122 W 119th St Olathe, KS 66061 9132618327

Melissa Hahn, Owner Olathe Family Vision 740 W Cedar St Olathe, KS 66061 9132540200

Matt Laurie, Owner 12120 S Strang Line Rd Olathe, KS 66062 9133979111

Jeff Weltmer, Owner Weltmer & Crawford 1295 E 151st St # 3 Olathe, KS 66062 9137824983

Matt Laurie, Manager 13600 S Alden St Olathe, KS 66062 9138299700

Wayne Hemphill, Owner

Olathe Family Vision 13839 S Mur Len Rd # A Olathe, KS 66062 9137825993

Wayne R Hemphill 14627 S Hagan St Olathe, KS 66062 9138298778

Joanna C Chamberlain, Partner Chamberlain Mc Donald Family 15052 S Blackbob Rd Olathe, KS 66062 9133904900

Mark Sikesef, Partner Eye Associates Of Olathe 15257 W 135th St Olathe, KS 66062 9137809696

Edwin E Rodriguez, Manager Eye Doctors Optometrists 15311 W 119th St Olathe, KS 66062 9137803200

Matt Lowenstein, Owner Matt Lowenstein OD 15345 W 119th St Olathe, KS 66062 9133939800

Ted J Rosentreter 16014 W Beckett Ln Olathe, KS 66062 9137829153

Paul Brinckman, Owner Brinckman Associates 16124 W 135th St Olathe, KS 66062 9137643937

Thomas Shelor, Owner Thomas R Shelor Optometrist 401 S Clairborne Rd Olathe, KS 66062 9137821213

Alan Hansen Hansen Family Eye Care 751 N Mur Len Rd # A Olathe, KS 66062 9137642020

Jeff Luthi, President Luthi & Rosentreter Eye Care 975 N Mur Len Rd Olathe, KS 66062 9137645995

Bill Whitesell, Owner Whitesell Optometry Po Box 507 Spring Hill, KS 66083 9135922020

John Metzger 10875 Grandview St Overland Park, KS 66210 9134698686

Jane M Gillogly, Owner College Boulevard Vision Care 11827 College Blvd Overland Park, KS 66210 9136632020

Lea Krannawitter, Partner Krannawitter & Groff Optmtrsts 9934 College Blvd Overland Park, KS 66210 9134517007

Bill L Whitesell

11225 Nall Ave Leawood, KS 66211 9133383367

Alan Phillips, Owner Leawood Family Eye Care 11305 Ash St Leawood, KS 66211 9133458020

Cynthia Yin Yin Eye Care 7127 W 95th St Overland Park, KS 66212 9133413900

Gerard Lozada, Manager Rosedale Vision Ctr 7355 W 97th St Overland Park, KS 66212 9134323937

Robert M Broaddus, Partner Windmill Eye Assoc 7355 W 97th St Overland Park, KS 66212 9136482021

Sally Sukaromya, Owner Sukaromya Vision Llc 9701 Metcalf Ave Overland Park, KS 66212 9133838818

Vincent A Pennipede Eye Associates-Overland Park 10118 W 119th St Overland Park, KS 66213 9133399090

Buffie J Mock Burlingame & Moch Vision Assoc 11500 W 119th St Overland Park, KS 66213 9134510001

Mike Kemper, Owner Dumay Kemper Real Estate 11942 Perry St Overland Park, KS 66213 9136480800

Holly Mc Lain Mc Lain Eyecare 12200 Blue Valley Pkwy Overland Park, KS 66213 9134988690

F Hawks-Terry 12539 Flint St Overland Park, KS 66213 9138974982

Heidi Reiling, Owner Blue Valley Eyecare 12621 Antioch Rd Overland Park, KS 66213 9138147707

Joseph Schwerdtfeger Overland Park Eye Ctr 7500 W 119th St Overland Park, KS 66213 9133452020

Gerald Mc Laughlin Mc Laughlin 11205 W 95th St Overland Park, KS 66214 9134927728

Joseph Kessler, Owner Kessler Eye Care 11383 W 95th St Overland Park, KS 66214 9135994393

Elias Awad, Owner Invision Eye Wear 11477 W 95th St Overland Park, KS 66214 9138881181

Neel Gupta Dr Neel Gupta & Assoc 11801 W 95th St Overland Park, KS 66214 9135994878

E L Burnetta 9136 Switzer St Overland Park, KS 66214 9135419353

Justin Weigel, Partner 20/20 Eye Care 10123 Cherry Ln Shawnee Mission, KS 66220 9132547456

Joseph Schwerdtfeger 10824 W 140th St Overland Park, KS 66221 9136812020

Max S Mancillas, Owner Overland Park Eye Care 11232 W 135th St Overland Park, KS 66221 9138147600

Other

Tanya Fisher Renew 11695 S Blackbob Rd # B Olathe, KS 66062 9137686606

Jacqueline Amspacker, Exec Director Medical Society Of Johnson 6405 Metcalf Ave # 507 Mission, KS 66202 9134329444

Scott Hutton, Owner One Source Testing Solutions 11632 Cody St Overland Park, KS 66210 9136673930

Cindy Goe, President Gateway Anesthesia Care PA 13402 Ballentine St Overland Park, KS 66213 9136819716

Diane Diehn, Owner Integrative Medical SpecIsts 25055 W Valley Pkwy # 204 Olathe, KS 66061 9138256111

Linda Herrick, Owner Academy Of Certified Birth 815 S Clairborne Rd # 125 Olathe, KS 66062 9137825116

Gary Gray, Owner Stark Pharmacies 5520 College Blvd # 102 Leawood, KS 66211 9133458585

Christian Watson, Exec Director Healthy Living Projects 8650 W 95th St # 3 Overland Park, KS 66212 9137081414

Paula J Harkins 11120 Tomahawk Creek Pkwy Leawood, KS 66211 9133381356

Melissa Arnold, Office Manager College Park Specialty Ctr 10600 Mastin St Overland Park, KS 66212 9134696447

Molly Snow, Marketing George King Bio-Medical Inc 11771 W 112th St Overland Park, KS 66210 9134695464

Pharmacists

Michelle D Bernart Hyvee 16100 W 135th St Olathe, KS 66062 9137809449

Jessica W Lea Medtrak Services 7101 College Blvd # 1000 Overland Park, KS 66210 9132626851

Gary A Holst Great Plains Compounding Ctr 11131 W 79th St Overland Park, KS 66214 9132344664

Physical Therapists

Jay Marquette, Owner Marquette Physical Therapy 33255 Lexington Ave # A De Soto, KS 66018 9135859844

Sharon Copeland, Manager Select Physical Therapy 1315 S Fountain Dr Olathe, KS 66061 9138293133

Tracy Greer 20911 W 153rd St Olathe, KS 66061 9133972964

Jacqueline Puno 13095 S Mur Len Rd # 170 Olathe, KS 66062 9137827734

Greg Noel, Director Physiotherapy Associates 13655 S Alden St Olathe, KS 66062 9132547647

Bernie Murphy, Owner Great Plains Medical Inc 1849 S Ridgeview Rd Olathe, KS 66062 9137643800

Deborah Moore-Rainey, Director Kansas City Physical Therapy 5799 Broadmoor St # 300 Mission, KS 66202 9133845600

Diane Pickel, President Therapy Associates Llc 11020 King St # 390 Overland Park, KS 66210 9137476100

Stacey Corrado, Owner Serc Physical Therapy 7211 W 110th St Overland Park, KS 66210 9134517372

Kim Salansky, Manager Select Physical Therapy 10730 Nall Ave # 204 Leawood, KS 66211 9133419880

Mike Rozell, Manager

Sports Rehab & Physical Thrpy 10777 Nall Ave # 320 Leawood, KS 66211 9133121777

Shelly M Hellbusch 5520 College Blvd # 415 Leawood, KS 66211 9136968800

Tiffany Broeckelman, Manager Athletic Rehabilitation Ctr 6362 College Blvd Leawood, KS 66211 9137540888

Kelly C Bukaty 6362 College Blvd Leawood, KS 66211 9136632555

Pat Cooper, Manager Childrens Physical Thrpy Assoc 6600 College Blvd # 307 Leawood, KS 66211 9133451990

Andrew Dischinger, Owner Sport & Spine Physical Therapy 7279 W 105th St Overland Park, KS 66212 9136427746

Janet Stone, Owner Etc Physical Therapy 7399 W 97th St Overland Park, KS 66212 9136499090

Russ Wiglesworth, Manager Exercise Therapy ConsInts Inc 7399 W 97th St Overland Park, KS 66212 9138885200

Jennifer Westerberg, Owner Core Strategies Physical Thrpy 10400 W 103rd St # 22 Overland Park, KS 66214 9133224000

Sandra M Karcher, Manager Preferred Physical Therapy 8550 Marshall Dr # 210 Overland Park, KS 66214 9134920333 Randy Russell, Manager Select Physical Therapy 11330 W 135th St Overland Park, KS 66221 9132399539

Christina Larson, Owner His Hers Fitness Llc 5328 W 151st St Overland Park, KS 66224 9134026996

Physicians & Surgeons

Krissa Tanning, Office Manager Desoto Family Practice 8960 Commerce Dr # 4e De Soto, KS 66018 9135831179

Charissa Richard, DO SM Primary Care - Desoto 8960 Commerce Drive / Suite 4 E De Soto, KS 66018 (913)583-1179

Todd Morrison, MD Gardner Family Care 18320 South Center Street Gardner, KS 66030

Kevin Punswick, DO Gardner Family Care 18320 South Center Street Gardner, KS 66030

John Sherard, MD Gardner Family Care 18320 South Center Street Gardner, KS 66030

Robert Shively, MD Gardner Family Care 18320 South Center Street Gardner, KS 66030

Linda Ladesich, MD KC Rehab Doctors, Llc 427 W. Main Street Gardner, KS 66030

Kevin Kuebler, MD 10495 Milbrook Lane Olathe, KS 66061 (913)764-8518

Rosemary Schrepfer, Principal 10915 S Gardner Rd Olathe, KS 66061 9137641351

Holly Kaufman, MD College Park Family Care Ctr, PA 11164 South Noble Dr. / Suite 200 Olathe, KS 66061 (913)829-2440

Cedric Fortune, MD

12050 S Sunray Drive Olathe, KS 66061 (913)782-4201

Robert Young, Owner Majors Medical Supply 1250 N Winchester St # B Olathe, KS 66061 9133906835

Kevin Moriarty, Principal Moriarty Erker 130 N Cherry St # 203 Olathe, KS 66061 9134511460

Steven Geduldig, Dpm Foot Specialists Of Kansas City, PA 153 W 151st St # 120 Olathe, KS 66061

James Kuhn, Dpm Foot Specialists Of Kansas City, PA 153 W 151st St # 120 Olathe, KS 66061

Jan-Marie Kroh, MD Johnson County Dermatology 153 West 151st St., Ste. 100 Olathe, KS 66061

Amanda Tauscher, MD Johnson County Dermatology 153 West 151st St., Ste. 100 Olathe, KS 66061

John Feehan, MD Olathe Family Practice 18695 W. 151st Street Olathe, KS 66061

David Karty, MD Olathe Family Practice 18695 W. 151st Street Olathe, KS 66061

William Matthew, MD

Olathe Family Practice 18695 W. 151st Street Olathe, KS 66061

Curtis Moore, MD Olathe Family Practice 18695 W. 151st Street Olathe, KS 66061

Robert Nottingham, MD Olathe Family Practice 18695 W. 151st Street Olathe, KS 66061

James Phillips, DO Olathe Family Practice 18695 W. 151st Street Olathe, KS 66061

George Schlagel Schlagel Damore & Gordon Llc 201 E Loula St # 200 Olathe, KS 66061 9137825885

Carol Powell, Director Kansas Cardiovascular Ctr 20333 W 151st St Olathe, KS 66061 9137913501

Craig Anderson, MD Midwest Surgical Associates 20375 W 151st St # 463 Olathe, KS 66061

Kathleen Blake, MD Midwest Surgical Associates 20375 W 151st St # 463 Olathe, KS 66061

Michael Davoren, MD Midwest Surgical Associates 20375 W 151st St # 463 Olathe, KS 66061

Dawn Jones, MD Midwest Surgical Associates 20375 W 151st St # 463 Olathe, KS 66061

Elizabeth Long, MD Midwest Surgical Associates 20375 W 151st St # 463 Olathe, KS 66061

Harlan Opie, MD Midwest Surgical Associates 20375 W 151st St # 463 Olathe, KS 66061 Jessica Gillespie-Gebhards, MD Associates In Internal Med. & Pediatrics 20375 W. 151st St #251 Olathe, KS 66061

Michael Greenfield, MD Associates In Internal Med. & Pediatrics 20375 W. 151st St #251 Olathe, KS 66061

Michael Mcginnis, MD Associates In Internal Med. & Pediatrics 20375 W. 151st St #251 Olathe, KS 66061

Paul Moore, MD Associates In Internal Med. & Pediatrics 20375 W. 151st St #251 Olathe, KS 66061

Scott Nitzel, MD Associates In Internal Med. & Pediatrics 20375 W. 151st St #251 Olathe, KS 66061

James Miller, MD Kansas Heart & Lung Surgeons Of Omsi 20375 W. 151st St #301 Olathe, KS 66061

Steven Hess, MD Neurosurgery Associates Of KC Chartered 20375 W. 151st St #205 Olathe, KS 66061

Bradley Connett, MD Urology Center Of Olathe 20375 W. 151st St #270 Olathe, KS 66061

Sara Hoestje, MD Urology Center Of Olathe 20375 W. 151st St #270 Olathe, KS 66061

Joseph Myers, MD Urology Center Of Olathe 20375 W. 151st St #270 Olathe, KS 66061

Billy Perry, MD Urology Center Of Olathe 20375 W. 151st St #270 Olathe, KS 66061 Gregory Appenfeller, MD Johnson County Anesthesiologists, Chtd. 20375 W. 151st St. #306 Olathe, KS 66061

Brian Balanoff, MD Johnson County Anesthesiologists, Chtd. 20375 W. 151st St. #306 Olathe, KS 66061

Eric Bradstreet, MD Johnson County Anesthesiologists, Chtd. 20375 W. 151st St. #306 Olathe, KS 66061

Joseph Danda, MD Johnson County Anesthesiologists, Chtd. 20375 W. 151st St. #306 Olathe, KS 66061

Anthony Eidelman, MD Johnson County Anesthesiologists, Chtd. 20375 W. 151st St. #306 Olathe, KS 66061

Samuel Guenthner, MD Johnson County Anesthesiologists, Chtd. 20375 W. 151st St. #306 Olathe, KS 66061

Julie Heise, MD Johnson County Anesthesiologists, Chtd. 20375 W. 151st St. #306 Olathe, KS 66061

Jeffrey Munro, MD Johnson County Anesthesiologists, Chtd. 20375 W. 151st St. #306 Olathe, KS 66061

Michael Spradlin, MD Johnson County Anesthesiologists, Chtd. 20375 W. 151st St. #306 Olathe, KS 66061

Timothy Standlee, MD Johnson County Anesthesiologists, Chtd. 20375 W. 151st St. #306 Olathe, KS 66061

Robert Yearout, MD

Johnson County Anesthesiologists, Chtd. 20375 W. 151st St. #306 Olathe, KS 66061

David Graham, MD Olathe Family Physicians 20375 West 151 St #105 Olathe, KS 66061

Travis Keller, MD Olathe Family Physicians 20375 West 151 St #105 Olathe, KS 66061

Keith Ratzlaff, MD Olathe Family Physicians 20375 West 151 St #105 Olathe, KS 66061

Denny Thomas, MD Olathe Family Physicians 20375 West 151 St #105 Olathe, KS 66061

Casey Tramp, MD Olathe Family Physicians 20375 West 151 St #105 Olathe, KS 66061

Brian Metz, MD Midwest Ear, Nose & Throat 20375 West 151 St #106 Olathe, KS 66061

Bradley Koffman, MD Olathe Regional Oncology Center 20375 West 151 St #180 Olathe, KS 66061

O. Macdonald, MD Olathe Regional Oncology Center 20375 West 151 St #180 Olathe, KS 66061

Stephen Smalley, MD
Olathe Regional Oncology
Center
20375 West 151 St #180
Olathe, KS 66061

Douglas Macfarlane, MD Olathe Obstetrics & Gynecology 20375 West 151 St #200 Olathe, KS 66061

Larry Corum, MD Olathe Cancer Care, PA 20375 West 151 St #208 Olathe, KS 66061

David Lee, MD Olathe Cancer Care, PA 20375 West 151 St #208 Olathe, KS 66061

Venkataprasanth Reddy, MD Olathe Cancer Care, PA 20375 West 151 St #208 Olathe, KS 66061

Analuina Estrada, MD Olathe Women's Center 20375 West 151 St #250 Olathe, KS 66061

Bruce Snider, MD Olathe Women's Center 20375 West 151 St #250 Olathe, KS 66061

Dan Gehlbach, MD Midwest Reproductive Center, P.A. 20375 West 151 St #403 Olathe, KS 66061

Saroj Bavishi, MD Saroj A. Bavishi, M.D. 20375 West 151 St #407 Olathe, KS 66061

Stella Quiason, MD G.I. Specialists 20375 West 151 Street #203 Olathe, KS 66061

Federico Gonzalez, MD Premier Plastic Surgery 20375 West 151st / Suite 370 Olathe, KS 66061 (913)782-0707

John Moore, MD Premier Plastic Surgery 20375 West 151st / Suite 370 Olathe, KS 66061 (913)782-0707

Bradley Storm, MD Premier Plastic Surgery 20375 West 151st / Suite 370 Olathe, KS 66061 (913)782-0707

David Hill, MD Midwest Ear, Nose & Throat, PA 20375 West 151st St / Suite 106 Olathe, KS 66061 (913)764-2737

Brian Metz, MD Midwest Ear, Nose & Throat, PA 20375 West 151st St / Suite 106 Olathe, KS 66061 (913)764-2737

Bruce Zimmerman, MD Midwest Ear, Nose & Throat, PA 20375 West 151st St / Suite 106 Olathe, KS 66061 (913)764-2737

James Bradley, MD Consultants In Pulmonary Medicine 20375 West 151st Street #451 Olathe, KS 66061

Vance Burns, MD Consultants In Pulmonary Medicine 20375 West 151st Street #451 Olathe, KS 66061

Dominique Crain, MD Consultants In Pulmonary Medicine 20375 West 151st Street #451 Olathe, KS 66061

Dennis Lawlor, MD Consultants In Pulmonary Medicine 20375 West 151st Street #451 Olathe, KS 66061

Everett Murphy, MD Consultants In Pulmonary Medicine 20375 West 151st Street #451 Olathe, KS 66061

Eric Peck, MD Midwest Obgyn, PA 20375 West 151st Street / Suite 409 Olathe, KS 66061 (913)829-5656

H Halvorson, MD

20375 West 151st Street, #201 Olathe, KS 66061 (913)782-2020

Vito Carabetta, MD Vito J. Carabetta, M.D. 20670 West 151st St #101 Olathe, KS 66061

Douglas Kelling, DO Hyperbaric & Wound Care Center 20805 W. 151st St Bld li #200 Olathe, KS 66061

Thomas Baldwin, MD, Facc Cardiology Services 20805 W. 151st St., Ste. 400 Olathe, KS 66061

William Emmot, MD, Facc Cardiology Services 20805 W. 151st St., Ste. 400 Olathe, KS 66061

Brian Friedman, MD, Facc Cardiology Services 20805 W. 151st St., Ste. 400 Olathe, KS 66061

Punit Goel, MD, Facc Cardiology Services 20805 W. 151st St., Ste. 400 Olathe, KS 66061

Van Jones, DO, Facc Cardiology Services 20805 W. 151st St., Ste. 400 Olathe, KS 66061

James Marcum, MD, Facc Cardiology Services 20805 W. 151st St., Ste. 400 Olathe, KS 66061

Jay Murphy, MD, Facc Cardiology Services 20805 W. 151st St., Ste. 400 Olathe, KS 66061

Steven Obermueller, MD, Facc Cardiology Services 20805 W. 151st St., Ste. 400 Olathe, KS 66061

Kit Powers, MD, Facc Cardiology Services 20805 W. 151st St., Ste. 400 Olathe, KS 66061 Rangarao Tummala, MD, Facc Cardiology Services 20805 W. 151st St., Ste. 400 Olathe, KS 66061

Steven Whitfield, MD, Facc Cardiology Services 20805 W. 151st St., Ste. 400 Olathe, KS 66061

Andrea Yang, MD Cardiology Services 20805 W. 151st St., Ste. 400 Olathe, KS 66061

Ravi Yarlagadda, MD Cardiology Services 20805 W. 151st St., Ste. 400 Olathe, KS 66061

Kristine Arano, MD Internal Medicine Associates Of Olathe 20805 West 151st St #224 Olathe, KS 66061

R. Eldwin Dunn, DO Internal Medicine Associates Of Olathe 20805 West 151st St #224 Olathe, KS 66061

Faisal Javaid, MD Internal Medicine Associates Of Olathe 20805 West 151st St #224 Olathe, KS 66061

David Morgan, MD Internal Medicine Associates Of Olathe 20805 West 151st St #224 Olathe, KS 66061

James Ruhlen, MD Internal Medicine Associates Of Olathe 20805 West 151st St #224 Olathe, KS 66061

Martin Schermoly, MD Internal Medicine Associates Of Olathe 20805 West 151st St #224 Olathe, KS 66061

Joyce Schofield, MD Internal Medicine Associates Of Olathe 20805 West 151st St #224 Olathe, KS 66061

James Sebghati, MD Internal Medicine Associates Of Olathe 20805 West 151st St #224 Olathe, KS 66061

James Wetzel, MD Internal Medicine Associates Of Olathe 20805 West 151st St #224 Olathe, KS 66061

William Bohn, MD Johnson County Orthopedics 20920 W. 151st St #100 Olathe, KS 66061

Lanny Harris, MD Johnson County Orthopedics 20920 W. 151st St #100 Olathe, KS 66061

Thomas Jensen, MD Johnson County Orthopedics 20920 W. 151st St #100 Olathe, KS 66061

Brian Kindred, MD Johnson County Orthopedics 20920 W. 151st St #100 Olathe, KS 66061

Gregory Lynch, MD Johnson County Orthopedics 20920 W. 151st St #100 Olathe, KS 66061

Daniel Schaper, MD Johnson County Orthopedics 20920 W. 151st St #100 Olathe, KS 66061

Keith Sheffer, MD Johnson County Orthopedics 20920 W. 151st St #100 Olathe, KS 66061

David Steinbronn, MD Johnson County Orthopedics 20920 W. 151st St #100 Olathe, KS 66061

Heather Baker, MD Pediatric Associates Of Olathe 20930 W. 151st Street Olathe, KS 66061

Tara Grimaldi, MD Pediatric Associates Of Olathe 20930 W. 151st Street Olathe, KS 66061

Pamela Mckean, MD Pediatric Associates Of Olathe 20930 W. 151st Street Olathe, KS 66061

Carlos Monzon, MD, M.Sc Pediatric Associates Of Olathe 20930 W. 151st Street Olathe, KS 66061

Uyen Vu, MD Pediatric Associates Of Olathe 20930 W. 151st Street Olathe, KS 66061

Milton Grin, MD Grin Eye Care 21020 W. 151st Street Olathe, KS 66061

Anne Wishna, MD Grin Eye Care 21020 W. 151st Street Olathe, KS 66061

Barbara Wolock, MD Grin Eye Care 21020 W. 151st Street Olathe, KS 66061

Ronald Graham, DO College Point Family Medicine 23450 College Blvd Olathe, KS 66061

Danelle Perry, MD College Point Family Medicine 23450 College Blvd Olathe, KS 66061

Mark Deroo, MD Pediatric Associates College Point 23450 College Blvd Olathe, KS 66061

Merideth Nitzel, MD Pediatric Associates College Point 23450 College Blvd Olathe, KS 66061

Peter A Bock

26115 W Valley Pkwy Olathe, KS 66061 9137824434

John A Sayegh, Office Manager Primary Medical Care 540 E Santa Fe St # E Olathe, KS 66061 9137646913

Stuart Shanker, MD Preferred Pediatrics 824 Frontier Lane Olathe, KS 66061

Amy Voelker, MD Preferred Pediatrics 824 Frontier Lane Olathe, KS 66061

Allison Hettinger, MD Preferred Pediatrics, PA 824 W Frontier Lane Olathe, KS 66061 (913)764-7060

Freeman Miller, MD Preferred Pediatrics, PA 824 W Frontier Lane Olathe, KS 66061 (913)764-7060

Stuart Shanker, MD Preferred Pediatrics, PA 824 W Frontier Lane Olathe, KS 66061 (913)764-7060

Amy Voelker, MD Preferred Pediatrics, PA 824 W Frontier Lane Olathe, KS 66061 (913)764-7060

William E Mccann

1006 S Lennox Dr Olathe, KS 66062 9137820212

Kirk Duncan, MD Nephrology Associates 1295 E 151st Street / Suite 7 Olathe, KS 66062 (913)381-0622

Kristine Herron, MD Nephrology Associates 1295 E 151st Street / Suite 7 Olathe, KS 66062 (913)381-0622

Richard Schumacher, DO Nephrology Associates 1295 E 151st Street / Suite 7 Olathe, KS 66062 (913)381-0622

Kristine Gish Herron, MD Nephrology Associates 1295 East 151st St #7 Olathe, KS 66062

Venu Nair, MD Nephrology Associates 1295 East 151st St #7 Olathe, KS 66062

Lu Kai

13881 S Gallery St Olathe, KS 66062 7857603599

Mark S Holcomb

14905 S Caenen Ln Olathe, KS 66062 9138979587

Paul Brinckman, Owner Paul Brinckman OD 14957 W 156th Cir Olathe, KS 66062 9138292404

Kerry B Jordan

15207 S Blackfeather Dr Olathe, KS 66062 9137642784

Constance M Irick Irick Family Medicine PA 15270 W 119th St Olathe, KS 66062 9138298833

Gary Bernhardt

15270 W 119th St Olathe, KS 66062 9135411131

Kathryn Chartrand, DO Urgent Care Of Olathe 15435 W. 134th Place #101 Olathe. KS 66062

Gary Harris, MD Urgent Care Of Olathe 15435 W. 134th Place #101 Olathe, KS 66062

Charlie Matteson, MD Urgent Care Of Olathe 15435 W. 134th Place #101 Olathe, KS 66062

Darrin Davis, DO Associates In Family Care 15435 West 134th Place #103 Olathe, KS 66062

Matthew Fieleke, MD Associates In Family Care 15435 West 134th Place #103 Olathe, KS 66062

Patrick Herrick, MD, Phd Associates In Family Care 15435 West 134th Place #103 Olathe, KS 66062

Scott Russell, MD Associates In Family Care 15435 West 134th Place #103 Olathe, KS 66062

Tom Wigginton, Principal Stand Up Mobility 15979 S Bradley Dr Olathe, KS 66062 9135851000

Ami Edwards, MD Arbor Creek Family Care 16538 W 159th Terrace Olathe, KS 66062 (913)829-1660

Holley Kelley, DO Arbor Creek Family Care 16538 W. 159th Terrace Olathe, KS 66062

Scott Williamson, MD Arbor Creek Family Care 16538 W. 159th Terrace Olathe, KS 66062

Toni Zink, MD Arbor Creek Family Care 16538 W. 159th Terrace Olathe, KS 66062

Ribhi M Samah

17516 W 158th St

Olathe, KS 66062 9137680422

Judy L Panek, Owner Judy L Panek MD 17630 Bluejacket St Olathe, KS 66062 9138972575

Robert Ham, MD College Park Family Care 1803 South Ridgeview Olathe. KS 66062

Linda J Kohler 1925 E Willow Dr Olathe, KS 66062 9133939889

Dianne Mc Hugh 407 S Clairborne Rd # 106 Olathe, KS 66062 9138296601

Dianne Mchugh, DO Dianne S. Mchugh, D.O. 407 S. Clairborne, #106 Olathe, KS 66062

Kirit S Patel 601 N Mur Len Rd # 10b Olathe, KS 66062 9138298800

Douglas Brooks, MD Douglas Brooks, MD 601 N Mur Len Road Ste 19 Olathe, KS 66062

Jay Zwibelman, MD Comprehensive Neurology 601 North Murlen Ste 8 Olathe, KS 66062

Christina Eliason, MD Midwest Family Care 801 North Murlen Ste 201 Olathe, KS 66062

Cassandra Mckarnin, DO Midwest Family Care 801 North Murlen Ste 201 Olathe, KS 66062

Rita Oplotnik, DO Midwest Family Care 801 North Murlen Ste 201 Olathe, KS 66062

Alletta Walton, Owner Walton Alletta 9 Holly Dr Olathe, KS 66062 9137823092

Jerad Widman Spring Hill Family Medicine 22450 S Harrison St # 100 Spring Hill, KS 66083 9135922720

R N Merideth 2465 W 162nd Ter Stilwell, KS 66085 9138143739

Linda L Dorzab 3464 W 171st St Stilwell, KS 66085 9138518669

Michael R Wallace, Principal Michael R Wallace 7011 W 163rd Ter Stilwell, KS 66085 9136818529

Mario M Marcelino

7055 W 185th Ter Stilwell, KS 66085 9135494190

Mark Peterson K U Geriatrics Med Clinic Po Box 996 Tonganoxie, KS 66086 9137424084

Sara Sathyanarayana, MD Saraswathi Sathyanaravana, M.D. 8901 W 74th Street / Suite 280 Mission, KS 66201 (913)677-2281

Yvette Crabtree, MD Sunflower Medical Group, PA 5555 W 58th Street Mission, KS 66202 (913)432-2080

Paul Kurth, MD Sunflower Medical Group, PA 5555 W 58th Street Mission, KS 66202 (913)432-2080

George Postma, MD Sunflower Medical Group, PA 5555 W 58th Street Mission, KS 66202 (913)432-2080 Firmin Snodell, MD Sunflower Medical Group, PA 5555 W 58th Street Mission, KS 66202 (913)432-2080

Thomas Snodell, MD Sunflower Medical Group, PA 5555 W 58th Street Mission, KS 66202 (913)432-2080

Michael Brigg, MD United Imaging Consultants, Llc 5800 Foxridge Dr., Suite 240 Mission, KS 66202

William Brooks, MD United Imaging Consultants, Llc 5800 Foxridge Dr., Suite 240 Mission, KS 66202

Craig Bruner, MD United Imaging Consultants, Llc 5800 Foxridge Dr., Suite 240 Mission, KS 66202

William Chase, MD United Imaging Consultants, Llc 5800 Foxridge Dr., Suite 240 Mission, KS 66202

Susanne Chow, MD United Imaging Consultants, Llc 5800 Foxridge Dr., Suite 240 Mission, KS 66202

Jeffrey Conaway, MD United Imaging Consultants, Llc 5800 Foxridge Dr., Suite 240 Mission, KS 66202

Richard Cronemeyer, MD United Imaging Consultants, Llc 5800 Foxridge Dr., Suite 240 Mission, KS 66202

John Eurich, MD United Imaging Consultants, Llc 5800 Foxridge Dr., Suite 240 Mission, KS 66202

Brian Fletcher, MD

United Imaging Consultants, Llc 5800 Foxridge Dr., Suite 240 Mission, KS 66202

Vandana Halder, MD United Imaging Consultants, Llc 5800 Foxridge Dr., Suite 240 Mission, KS 66202

Kelly Hart, MD United Imaging Consultants, Llc 5800 Foxridge Dr., Suite 240 Mission, KS 66202

David Hazuka, MD United Imaging Consultants, Llc 5800 Foxridge Dr., Suite 240 Mission, KS 66202

Jason Himmel, MD United Imaging Consultants, Llc 5800 Foxridge Dr., Suite 240 Mission, KS 66202

Nathaniel Jewell, MD United Imaging Consultants, Llc 5800 Foxridge Dr., Suite 240 Mission, KS 66202

Nathan Johnson, MD United Imaging Consultants, Llc 5800 Foxridge Dr., Suite 240 Mission, KS 66202

Joseph Koury, MD United Imaging Consultants, Llc 5800 Foxridge Dr., Suite 240 Mission, KS 66202

Aaron Lewis, MD United Imaging Consultants, Llc 5800 Foxridge Dr., Suite 240 Mission, KS 66202

Craig Mcclure, MD United Imaging Consultants, Llc 5800 Foxridge Dr., Suite 240 Mission, KS 66202

Bradley Mcilnay, MD United Imaging Consultants, Llc 5800 Foxridge Dr., Suite 240 Mission, KS 66202

Christopher Mckinney, MD United Imaging Consultants, Llc 5800 Foxridge Dr., Suite 240 Mission, KS 66202

Rick Moritz, MD United Imaging Consultants, Llc 5800 Foxridge Dr., Suite 240 Mission, KS 66202

Douglas Nemmers, MD United Imaging Consultants, Llc 5800 Foxridge Dr., Suite 240 Mission, KS 66202

Michael Parsa, MD United Imaging Consultants, Llc 5800 Foxridge Dr., Suite 240 Mission, KS 66202

Michael Robertson, MD United Imaging Consultants, Llc 5800 Foxridge Dr., Suite 240 Mission, KS 66202

John Scott, MD United Imaging Consultants, Llc 5800 Foxridge Dr., Suite 240 Mission, KS 66202

Sarah Sherard, MD United Imaging Consultants, Llc 5800 Foxridge Dr., Suite 240 Mission, KS 66202

Leo Spittler, MD United Imaging Consultants, Llc 5800 Foxridge Dr., Suite 240 Mission, KS 66202

Donald Stallard, MD United Imaging Consultants, Llc 5800 Foxridge Dr., Suite 240 Mission, KS 66202

Maryanne Tran, MD United Imaging Consultants, Llc 5800 Foxridge Dr., Suite 240

Mission, KS 66202

Robert Wood, Jr., MD United Imaging Consultants, Llc 5800 Foxridge Dr., Suite 240 Mission, KS 66202

T. Nidiffer, DDS Oral And Maxillofacial Surgery 5811 Nall Mission, KS 66202 (913)722-3253

Richard Oakley, DDS Drs. Nidiffer, Thomas & Oakley 5811 Nall Street Mission, KS 66202 913-722-3253

Kenneth Kennedy, MD 6100 Martway #11 Mission, KS 66202 (913)432-0126

Virginia Campbell, DO Mission Family Health Care 6511 Johnson Drive Mission, KS 66202 (913)261-3300

Daniel Reeves, MD Mission Family Health Care 6511 Johnson Drive Mission, KS 66202 (913)261-3300

Robert Thompson, MD

11005 W 60th Street / Suite 210 Shawnee, KS 66203 (913)631-7700

Jennifer Bernard, MD Saint Luke's South Primary Care - Southridge 12541 Foster / Suite 300 Shawnee, KS 66203 (913)317-3200

Ralph Mingle, MD Saint Luke's South Primary Care - Southridge 12541 Foster / Suite 300 Shawnee, KS 66203 (913)317-3200

Dawn Peterson, MD Saint Luke's South Primary Care - Southridge 12541 Foster / Suite 300 Shawnee, KS 66203 (913)317-3200

Catherine Post, MD Saint Luke's South Primary Care - Southridge 12541 Foster / Suite 300 Shawnee, KS 66203 (913)317-3200

Kimberly Russell, MD Saint Luke's South Primary Care - Southridge 12541 Foster / Suite 300 Shawnee, KS 66203 (913)317-3200

Marsha Weaver, MD Saint Luke's South Primary Care - Southridge 12541 Foster / Suite 300 Shawnee, KS 66203 (913)317-3200

John Crane, MD Shawnee Family Care 5949 Nieman Road Shawnee, KS 66203 (913)631-6114

Richard Arnspiger, MD Vascular Surgery Associates, PA 7420 Switzer Shawnee, KS 66203 (913)262-9201

Michael Beezley, MD Vascular Surgery Associates, PA 7420 Switzer Shawnee, KS 66203 (913)262-9201

Jenny Cho, MD Vascular Surgery Associates, PA 7420 Switzer Shawnee, KS 66203 (913)262-9201

Daniel Connelly, MD Vascular Surgery Associates, PA 7420 Switzer Shawnee, KS 66203 (913)262-9201

Kirk Hance, MD Vascular Surgery Associates, PA 7420 Switzer Shawnee, KS 66203 (913)262-9201

Ronald Barnhart, MD 7440 West Frontage Rd Shawnee, KS 66203

Larry Batty, MD Johnson County Ob/Gyn 7440 West Frontage Rd Shawnee, KS 66203 (913)236-6455

Cranston Cederlind, MD Johnson County Ob/Gyn 7440 West Frontage Rd Shawnee, KS 66203 (913)236-6455

Corinna Cooper, MD Johnson County Ob/Gyn 7440 West Frontage Rd Shawnee, KS 66203 (913)236-6455

Christopher Lynch, MD Johnson County Ob/Gyn 7440 West Frontage Rd Shawnee, KS 66203 (913)236-6455

Melanie Martin, MD Johnson County Ob/Gyn 7440 West Frontage Rd Shawnee, KS 66203 (913)236-6455

Abigail Proffer, MD Johnson County Ob/Gyn 7440 West Frontage Rd Shawnee, KS 66203 (913)236-6455

Randy Sheridan, MD Johnson County Ob/Gyn 7440 West Frontage Rd Shawnee, KS 66203 (913)236-6455

James Sweeney, DDS

13106 West 83rd Terrace Shawnee Mission, KS 66204 (913)888-8994

Jeremy Baptist, MD Allergy Link, PA 6806 West 83rd St Shawnee Mission, KS 66204 (913)469-4043 Kale Gentry, MD 6806 West 83rd Street Shawnee Mission, KS 66204 (913)642-4242

Sarah Bradshaw, MD Allergy Link, PA 6806 West 83rd Street Shawnee Mission, KS 66204 (913)469-4043

Charles Bare, MD

6909 Santa Fe Drive Shawnee Mission, KS 66204 (913)362-6781

Jill Ackerman, MD Sm Prim Care Prairie View Med Bldg 7301 Frontage Road / Suite 100 Shawnee Mission, KS 66204 (913)789-1940

Roger Bruning, MD Sm Prim Care Prairie View Med Bldg 7301 Frontage Road / Suite 100 Shawnee Mission, KS 66204 (913)789-1940

Matthew Buss, MD Sm Prim Care Prairie View Med Bldg 7301 Frontage Road / Suite 100 Shawnee Mission, KS 66204 (913)789-1940

Kathryn Cameron, DO Sm Prim Care Prairie View Med Bldg 7301 Frontage Road / Suite 100 Shawnee Mission, KS 66204 (913)789-1940

Gregg Coup, MD Sm Prim Care Prairie View Med Bldg 7301 Frontage Road / Suite 100 Shawnee Mission, KS 66204 (913)789-1940

Laura Gaffney, MD Sm Prim Care Prairie View Med Bldg 7301 Frontage Road / Suite 100 Shawnee Mission, KS 66204 (913)789-1940

Rebecca Gernon, MD Sm Prim Care Prairie View Med Bldg 7301 Frontage Road / Suite 100 Shawnee Mission, KS 66204 (913)789-1940

Sahar Kamel, MD, Phd Sm Prim Care Prairie View Med Bldg 7301 Frontage Road / Suite 100 Shawnee Mission, KS 66204 (913)789-1940

Daniel Schmoll, MD Sm Prim Care Prairie View Med Bldg 7301 Frontage Road / Suite 100 Shawnee Mission, KS 66204 (913)789-1940

Gregory Sweat, MD Sm Prim Care Prairie View Med Bldg 7301 Frontage Road / Suite 100 Shawnee Mission, KS 66204 (913)789-1940

Bradley Yost, MD Sm Prim Care Prairie View Med Bldg 7301 Frontage Road / Suite 100 Shawnee Mission, KS 66204 (913)789-1940

William Toalson, MD 7301 Frontage, 2nd Floor Shawnee Mission, KS 66204 (913)722-0080

Arnold Tropp, DO 7312 Antioch Shawnee Mission, KS 66204 (913)384-2999

Sidney Wang, MD 7315 Frontage Rd / Suite 115 Shawnee Mission, KS 66204 (913)722-2020

Fred Bodker, MD Kansas City Eye Clinic, P.A. 7504 Antioch Shawnee Mission, KS 66204 (913)341-3100

Michael Hettinger, MD Kansas City Eye Clinic, P.A. 7504 Antioch Shawnee Mission, KS 66204 (913)341-3100

Christopher Ketcherside, MD Kansas City Eye Clinic, P.A. 7504 Antioch Shawnee Mission, KS 66204 (913)341-3100

Carl Migliazzo, MD Kansas City Eye Clinic, P.A. 7504 Antioch Shawnee Mission, KS 66204 (913)341-3100

Sara O'connell, MD Kansas City Eye Clinic, P.A. 7504 Antioch Shawnee Mission, KS 66204 (913)341-3100

Charles Kimes, DDS

8100 Marty Street Shawnee Mission, KS 66204 (913)341-2380

C Erik Nye, MD

8800 W 75th St / Suite 350 Shawnee Mission, KS 66204 (913)362-8317

Burrel Gaddy, MD Midwest Orthopaedics, P.A. 8800 W 75th St / Suite 350 Shawnee Mission, KS 66204 (913)362-8317

Jeffrey Henning, MD Midwest Orthopaedics, P.A. 8800 W 75th St / Suite 350 Shawnee Mission, KS 66204 (913)362-8317

Joel Lane, MD Midwest Orthopaedics, P.A. 8800 W 75th St / Suite 350 Shawnee Mission, KS 66204 (913)362-8317

Don Miskew, MD Midwest Orthopaedics, P.A. 8800 W 75th St / Suite 350 Shawnee Mission, KS 66204 (913)362-8317 Robert Sharpe, MD Midwest Orthopaedics, P.A. 8800 W 75th St / Suite 350 Shawnee Mission, KS 66204 (913)362-8317

Arthur Allen, MD Sm Neurology Consultants 8800 W 75th Street / Suite 100 Shawnee Mission, KS 66204 (913)384-4200

Kimberly Cochran, MD Sm Neurology Consultants 8800 W 75th Street / Suite 100 Shawnee Mission, KS 66204 (913)632-9810

Gordon Kelley, MD Sm Neurology Consultants 8800 W 75th Street / Suite 100 Shawnee Mission, KS 66204 (913)632-9810

Michael Ryan, MD Sm Neurology Consultants 8800 W 75th Street / Suite 100 Shawnee Mission, KS 66204 (913)632-9810

Eric Christensen, MD Midwest Medical Specialists, P.A. 8800 W 75th Street / Suite 140 Shawnee Mission, KS 66204 (913)722-5551

Frank Koranda, MD Midwest Medical Specialists, P.A. 8800 W 75th Street / Suite 140 Shawnee Mission, KS 66204 (913)722-5551

Colleen Reisz, MD Midwest Medical Specialists, P.A. 8800 W 75th Street / Suite 140 Shawnee Mission, KS 66204 (913)722-5551

Joseph Schneider, DO Midwest Medical Specialists, P.A. 8800 W 75th Street / Suite 140 Shawnee Mission, KS 66204 (913)722-5551

Erika Ward, Aud Midwest Medical Specialists, P.A. 8800 W 75th Street / Suite 140 Shawnee Mission, KS 66204 (913)722-5551

John Fried, MD John S Fried, MD 8800 W 75th Street / Suite 300 Shawnee Mission, KS 66204 (913)722-4240

Mark Finkelston, DO Midwest Women's Care 8800 W 75th Street / Suite 320 Shawnee Mission, KS 66204 (913)362-2229

Stacey Baldwin, Aud, Ccc-A Associated Audiologists, Inc 8800 W. 75th Street / Suite 101 Shawnee Mission, KS 66204 (913)403-0018

Samuel Bittel, Aud Associated Audiologists, Inc 8800 W. 75th Street / Suite 101 Shawnee Mission, KS 66204 (913)403-0018

Laura Flowers, Aud Associated Audiologists, Inc 8800 W. 75th Street / Suite 101 Shawnee Mission, KS 66204 (913)403-0018

Allison Anderson, MD Johnson County Pediatrics, P.A. 8800 W. 75th Street / Suite 220 Shawnee Mission, KS 66204 (913)384-5500

Richard Decker, MD Johnson County Pediatrics, P.A. 8800 W. 75th Street / Suite 220 Shawnee Mission, KS 66204 (913)384-5500

Elisabeth Gage, MD Johnson County Pediatrics, P.A. 8800 W. 75th Street / Suite 220 Shawnee Mission, KS 66204 (913)384-5500

Abby Loch, MD Johnson County Pediatrics, P.A. 8800 W. 75th Street / Suite 220 Shawnee Mission, KS 66204 (913)384-5500

Bryan Nelson, MD Johnson County Pediatrics, P.A. 8800 W. 75th Street / Suite 220 Shawnee Mission, KS 66204 (913)384-5500

Carey Rawson, MD Johnson County Pediatrics, P.A. 8800 W. 75th Street / Suite 220 Shawnee Mission, KS 66204 (913)384-5500

Jill Riffel, MD Johnson County Pediatrics, P.A. 8800 W. 75th Street / Suite 220 Shawnee Mission, KS 66204 (913)384-5500

Kathleen Shaffer, MD Johnson County Pediatrics, P.A. 8800 W. 75th Street / Suite 220 Shawnee Mission, KS 66204 (913)384-5500

Mary Tyson, MD Johnson County Pediatrics, P.A. 8800 W. 75th Street / Suite 220 Shawnee Mission, KS 66204 (913)384-5500

Christine White, MD Johnson County Pediatrics, P.A. 8800 W. 75th Street / Suite 220 Shawnee Mission, KS 66204 (913)384-5500

Andrea Ely, MD Sunflower Medical Group, PA 8800 W. 75th Street / Suite 300 Shawnee Mission, KS 66204 (913)722-4240

Louise Kaine, DO Sunflower Medical Group, PA 8800 W. 75th Street / Suite 300 Shawnee Mission, KS 66204 (913)722-4240

John Oxler, MD Sunflower Medical Group, PA 8800 W. 75th Street / Suite 300 Shawnee Mission, KS 66204 (913)722-4240

Charles Ragland, MD Sunflower Medical Group, PA 8800 W. 75th Street / Suite 300 Shawnee Mission, KS 66204 (913)722-4240

Jennifer Andrews, MD Shawnee Mission Pediatrics, PA 8901 W 74th Street / Suite 10 Shawnee Mission, KS 66204 (913)362-1660

Julie Brown, MD Shawnee Mission Pediatrics, PA 8901 W 74th Street / Suite 10 Shawnee Mission, KS 66204 (913)362-1660

Kathryn Hartman, MD Shawnee Mission Pediatrics, PA 8901 W 74th Street / Suite 10 Shawnee Mission, KS 66204 (913)362-1660

Robert Jackson, MD Shawnee Mission Pediatrics, PA 8901 W 74th Street / Suite 10 Shawnee Mission, KS 66204 (913)362-1660

Sherri Martin, MD

Shawnee Mission Pediatrics, PA 8901 W 74th Street / Suite 10 Shawnee Mission, KS 66204 (913)362-1660

Robert Maxwell, MD Shawnee Mission Pediatrics, PA 8901 W 74th Street / Suite 10 Shawnee Mission, KS 66204 (913)362-1660

Richard Huseman, MD Nephrology Physicians, PA 8901 W 74th Street / Suite 120 Shawnee Mission, KS 66204 (913)831-2430

Karen Tamano, MD Nephrology Physicians, PA 8901 W 74th Street / Suite 120 Shawnee Mission, KS 66204 (913)831-2430

F Thornton, MD F. Parker Thornton, MD 8901 W 74th Street / Suite 121 Shawnee Mission, KS 66204 (913)261-2223

Fred Katz, MD F. S. Katz Head & Neck, PA 8901 W 74th Street / Suite 145 Shawnee Mission, KS 66204 (913)722-0020

Thomas Fulbright, MD Thomas W. Fulbright, MD 8901 W 74th Street / Suite 2 Shawnee Mission, KS 66204 (913)261-2222

Kristine Freyaldenhoven, MD Lowe & Freyaldenhoven, MDs Chtd 8901 W 74th Street / Suite 356 Shawnee Mission, KS 66204 (913)677-2508

Bettina Lowe, MD Lowe & Freyaldenhoven, MDs Chtd 8901 W 74th Street / Suite 356 Shawnee Mission, KS 66204 (913)677-2508 Kenneth Norton, MD

8901 W. 74th / Suite 333 Shawnee Mission, KS 66204 (913)262-9311

Richard Huseman, MD Nephrology Physicians, PA 8901 W. 74th St #120 Shawnee Mission, KS 66204

J. Christopher Johnson, MD F. S. Katz Head And Neck, PA 8901 W. 74th St #145 Shawnee Mission, KS 66204

Bruce Graham, MD Colon And Rectal Surgeons Of KC 8901 W. 74th Street / Suite 149 Shawnee Mission, KS 66204 (913)677-4010

Sanjay Thekkeurumbil, MD Colon And Rectal Surgeons Of KC 8901 W. 74th Street / Suite 149 Shawnee Mission, KS 66204 (913)677-4010

Daniel Stewart, MD Reproductive Med And Infertility 8901 W. 74th Street / Suite 269 Shawnee Mission, KS 66204 (913)432-7161

Michael Thompson, MD Shawnee Mission Gastroenterology 8901 W. 74th Street / Suite 269 Shawnee Mission, KS 66204 (913)676-7585

Maria Gomes, MD Sm Endocrinology 8901 W. 74th Street / Suite 269 Shawnee Mission, KS 66204 (913)676-7585

Lisa Hays, MD Sm Endocrinology 8901 W. 74th Street / Suite 269 Shawnee Mission, KS 66204 (913)676-7585

M Mounla, MD Sm Endocrinology 8901 W. 74th Street / Suite 269 Shawnee Mission, KS 66204 (913)676-7585

Vaishali Patel, MD Sm Endocrinology 8901 W. 74th Street / Suite 269 Shawnee Mission, KS 66204 (913)676-7585

Jodianne Carter, MD Heart Of America Eye Care, P.A. 8901 W. 74th Street / Suite 285 Shawnee Mission, KS 66204 (913)362-3210

Bradley Kwapiszeski, MD Heart Of America Eye Care, P.A. 8901 W. 74th Street / Suite 285 Shawnee Mission, KS 66204 (913)362-3210

Robert Rymer, MD Heart Of America Eye Care, P.A. 8901 W. 74th Street / Suite 285 Shawnee Mission, KS 66204 (913)362-3210

Joseph Simone, MD Heart Of America Eye Care, P.A. 8901 W. 74th Street / Suite 285 Shawnee Mission, KS 66204 (913)362-3210

Andrea Anthony, MD Pulmonary Medicine Associates 8901 W. 74th Street / Suite 348 Shawnee Mission, KS 66204 (913)432-8000

Jason Fieser, MD Pulmonary Medicine Associates 8901 W. 74th Street / Suite 348 Shawnee Mission, KS 66204 (913)432-8000

Joseph Henry, MD Pulmonary Medicine Associates 8901 W. 74th Street / Suite 348 Shawnee Mission, KS 66204 (913)432-8000

James Ladesich, MD Pulmonary Medicine Associates 8901 W. 74th Street / Suite 348 Shawnee Mission, KS 66204 (913)432-8000

Alexis Meredith, MD Pulmonary Medicine Associates 8901 W. 74th Street / Suite 348 Shawnee Mission, KS 66204 (913)432-8000

Gilbert Katz, MD Sm Cardiology Associates 8901 W. 74th Street / Suite 380 Shawnee Mission, KS 66204 (913)632-9870

Rajya Malay, MD Sm Cardiology Associates 8901 W. 74th Street / Suite 380 Shawnee Mission, KS 66204 (913)632-9870

Thaju Salam, MD Sm Cardiology Associates 8901 W. 74th Street / Suite 380 Shawnee Mission, KS 66204 (913)632-9870

Mohan Shenoy, MD Sm Cardiology Associates 8901 W. 74th Street / Suite 380 Shawnee Mission, KS 66204 (913)632-9870

King Lee, MD King Lee, M.D. 8901 W. 74th Street / Suite 385 Shawnee Mission, KS 66204 (913)362-7800 Rodney Hill, MD Sm Pulmonary Consultants 8901 W. 74th Street / Suite 390 Shawnee Mission, KS 66204 (913)362-0300

Michael Nelson, MD Sm Pulmonary Consultants 8901 W. 74th Street / Suite 390 Shawnee Mission, KS 66204 (913)362-0300

Dana Vossler, MD Sm Pulmonary Consultants 8901 W. 74th Street / Suite 390 Shawnee Mission, KS 66204 (913)362-0300

Wade Williams, MD Sm Pulmonary Consultants 8901 W. 74th Street / Suite 390 Shawnee Mission, KS 66204 (913)362-0300

Thomas Taylor, MD Thomas L. Taylor, M.D., Chartered 8901 West 74 Street / Suite 124 Shawnee Mission, KS 66204 (913)362-9444

Mark Jensen, DDS Mark S Jensen DDS, PA 8901 West 74th / Suite 245 Shawnee Mission, KS 66204 (913)384-2242

Juan Nosti, MD Juan Nosti, M.D., P.A. 8901 West 74th / Suite 350 Shawnee Mission, KS 66204 (913)262-5014

Carlo Jurani, MD Prairie Surgical Care 8901 West 74th Street Shawnee Mission, KS 66204 (913)432-4355

Clarke Henry, MD Cardiovascular Associates 8901 West 74th Street / Suite 1 Shawnee Mission, KS 66204 (913)341-0120 Kevin Mayor, MD Mayor Heart & Lung Surgery, Llc 8901 West 74th Street / Suite 1 Shawnee Mission, KS 66204 (913)492-0300

Bary Williams, Aud Hearing Associates, Inc. 8901 West 74th Street / Suite 150 Shawnee Mission, KS 66204 (913)384-5880

Susan Dahlin, MD Shawnee Mission Ob Hospitalists 9100 W 74th Street Shawnee Mission, KS 66204 (913)676-2038

Hanan Gaumer, MD Shawnee Mission Ob Hospitalists 9100 W 74th Street Shawnee Mission, KS 66204 (913)676-2038

Laura Mcmurray, MD Shawnee Mission Ob Hospitalists 9100 W 74th Street Shawnee Mission, KS 66204 (913)676-2038

Lisa Pazdernik, MD Shawnee Mission Ob Hospitalists 9100 W 74th Street Shawnee Mission, KS 66204 (913)676-2038

Larry Botts, MD Shawnee Mission Medical Center 9100 W. 74th Street Shawnee Mission, KS 66204 (913)676-2124

Heidi Erickson, MD Smpg Hospitalists 9100 West 74th Street Shawnee Mission, KS 66204 (913)676-2126

Jill Grounds, MD Smpg Hospitalists 9100 West 74th Street Shawnee Mission, KS 66204 (913)676-2126 Srinivasa Kakumanu, MD Smpg Hospitalists 9100 West 74th Street Shawnee Mission, KS 66204 (913)676-2126

Ziana Liese, MD Smpg Hospitalists 9100 West 74th Street Shawnee Mission, KS 66204 (913)676-2126

Michael Magee, MD Smpg Hospitalists 9100 West 74th Street Shawnee Mission, KS 66204 (913)676-2126

Vijay Parthiban, MD Smpg Hospitalists 9100 West 74th Street Shawnee Mission, KS 66204 (913)676-2126

Rosario Rivera, MD Smpg Hospitalists 9100 West 74th Street Shawnee Mission, KS 66204 (913)676-2126

Matthew Swan, MD Smpg Hospitalists 9100 West 74th Street Shawnee Mission, KS 66204 (913)676-2126

Anthony Albracht, MD Clinical Cardiovascular Associates 9119 W 74th St / Suite 350 Shawnee Mission, KS 66204 (913)789-3290

Jeffrey Bissing, DO Clinical Cardiovascular Associates 9119 W 74th St / Suite 350 Shawnee Mission, KS 66204 (913)789-3290

Bob Green, MD Clinical Cardiovascular Associates 9119 W 74th St / Suite 350 Shawnee Mission, KS 66204 (913)789-3290

Jay Jackson, MD Clinical Cardiovascular Associates 9119 W 74th St / Suite 350 Shawnee Mission, KS 66204 (913)789-3290

Jhulan Mukharji, MD Clinical Cardiovascular Associates 9119 W 74th St / Suite 350 Shawnee Mission, KS 66204 (913)789-3290

John Peterson, MD Clinical Cardiovascular Associates 9119 W 74th St / Suite 350 Shawnee Mission, KS 66204 (913)789-3290

William Ritter, MD Clinical Cardiovascular Associates 9119 W 74th St / Suite 350 Shawnee Mission, KS 66204 (913)789-3290

Robert Tanenbaum, MD Clinical Cardiovascular Associates 9119 W 74th St / Suite 350 Shawnee Mission, KS 66204 (913)789-3290

Joseph Petelin, MD Joseph B Petelin, MD, Facs 9119 W 74th Street / Suite 255 Shawnee Mission, KS 66204 (913)432-5420

Francisco Reyes Martin, MD Joseph B Petelin, MD, Facs 9119 W 74th Street / Suite 255 Shawnee Mission, KS 66204 (913)432-5420

Steven Hess, MD Neurosurg Assoc Of KS Chartered 9119 W 74th Street / Suite 260 Shawnee Mission, KS 66204 (913)432-1100

Paul O'boynick, MD Neurosurg Assoc Of KS Chartered 9119 W 74th Street / Suite 260 Shawnee Mission, KS 66204 (913)432-1100

Charles Striebinger, MD

Neurosurg Assoc Of KS Chartered 9119 W 74th Street / Suite 260 Shawnee Mission, KS 66204 (913)432-1100

M. Hobson, MD Shawnee Mission Ob/Gyn Associates 9119 W 74th Street / Suite 268 Shawnee Mission, KS 66204 (913)831-2334

Amy Giedt, MD Women's Health Associates, P.A. 9119 W 74th Street / Suite 300 Shawnee Mission, KS 66204 (913)677-3113

Ana Martinez, MD Women's Health Associates, P.A. 9119 W 74th Street / Suite 300 Shawnee Mission, KS 66204 (913)677-3113

Kimberly Matthews, MD Women's Health Associates, P.A. 9119 W 74th Street / Suite 300 Shawnee Mission, KS 66204 (913)677-3113

Leah Ridgway, MD Women's Health Associates, P.A. 9119 W 74th Street / Suite 300 Shawnee Mission, KS 66204 (913)677-3113

Evelina Swartzman, MD Women's Health Associates, P.A. 9119 W 74th Street / Suite 300 Shawnee Mission, KS 66204 (913)677-3113

Reagan Wittek, MD Women's Health Associates, P.A. 9119 W 74th Street / Suite 300 Shawnee Mission, KS 66204 (913)677-3113 Annette Grundmeier, MD Annette Grundmeier, M.D., P.A. 9119 W. 74th Street / Suite 210 Shawnee Mission, KS 66204 (913)432-3334

Cynthia Eckert, MD Women's Clinic Of Johnson County 9119 W. 74th Street / Suite 268 Shawnee Mission, KS 66204 (913)491-4020

Carrie Grounds, MD Women's Clinic Of Johnson County 9119 W. 74th Street / Suite 268 Shawnee Mission, KS 66204 (913)491-4020

Amanda Healy, MD Women's Clinic Of Johnson County 9119 W. 74th Street / Suite 268 Shawnee Mission, KS 66204 (913)491-4020

Jessie Holmes, MD Women's Clinic Of Johnson County 9119 W. 74th Street / Suite 268 Shawnee Mission, KS 66204 (913)491-4020

Michelle Lentell, MD Women's Clinic Of Johnson County 9119 W. 74th Street / Suite 268 Shawnee Mission, KS 66204 (913)491-4020

Brenda Lofton, MD Women's Clinic Of Johnson County 9119 W. 74th Street / Suite 268 Shawnee Mission, KS 66204 (913)491-4020

Phaedra Lombard, MD Women's Clinic Of Johnson County 9119 W. 74th Street / Suite 268 Shawnee Mission, KS 66204 (913)491-4020

Sharon Maturo, MD Women's Clinic Of Johnson County 9119 W. 74th Street / Suite 268 Shawnee Mission, KS 66204 (913)491-4020

Cheryl Rips, MD Women's Clinic Of Johnson County 9119 W. 74th Street / Suite 268 Shawnee Mission, KS 66204 (913)491-4020

Sharla Shipman, MD Women's Clinic Of Johnson County 9119 W. 74th Street / Suite 268 Shawnee Mission, KS 66204 (913)491-4020

Ahmed Madi, MD

9119 W. 74th Street / Suite 354 Shawnee Mission, KS 66204 (913)403-2226

Amy Ames, MD Sm Primary Care-Sm Medical Building 9119 West 74th Street / Suite 150 Shawnee Mission, KS 66204 (913)789-1980

Steven Broxterman, MD Sm Primary Care-Sm Medical Building 9119 West 74th Street / Suite 150 Shawnee Mission, KS 66204 (913)789-1980

Mary Foos, MD Sm Primary Care-Sm Medical Building 9119 West 74th Street / Suite 150 Shawnee Mission, KS 66204 (913)789-1980

Daniel Murphy, MD Sm Primary Care-Sm Medical Building 9119 West 74th Street / Suite 150 Shawnee Mission, KS 66204 (913)789-1980

Leonard Navickas, MD Sm Primary Care-Sm Medical Building 9119 West 74th Street / Suite 150 Shawnee Mission, KS 66204 (913)789-1980

Tiffany Vetter, MD Sm Primary Care-Sm Medical Building 9119 West 74th Street / Suite 150 Shawnee Mission, KS 66204 (913)789-1980

Jeffrey Macmillan, MD Jeffrey Macmillan, MD 9119 West 74th Street / Suite 354 Shawnee Mission, KS 66204 (913)894-2121

William Reed, MD William O. Reed, Jr, M.D. 9119 West 74th Street / Suite 354 Shawnee Mission, KS 66204 (913)432-7200

Amy Rabe, MD The Univ Of KS Cancer Ctr 9301 W. 74th Street / Suite 100 Shawnee Mission, KS 66204 (913)433-7622

Galen Custer, MD KC Cancer Center Sm Campus 9301 West 74th Street Shawnee Mission, KS 66204 (913)433-7622

Stuart Hinton, MD KC Cancer Center Sm Campus 9301 West 74th Street Shawnee Mission, KS 66204 (913)433-7622

Ivan Batlle, MD Retina Associates, P.A. 9301 West 74th Street / Suite 210 Shawnee Mission, KS 66204 (913)831-7400 Ryan Christensen, MD Retina Associates, P.A. 9301 West 74th Street / Suite 210 Shawnee Mission, KS 66204 (913)831-7400

Blake Cooper, MD Retina Associates, P.A. 9301 West 74th Street / Suite 210 Shawnee Mission, KS 66204 (913)831-7400

David Dyer, MD Retina Associates, P.A. 9301 West 74th Street / Suite 210 Shawnee Mission, KS 66204 (913)831-7400

Gregory Fox, MD Retina Associates, P.A. 9301 West 74th Street / Suite 210 Shawnee Mission, KS 66204 (913)831-7400

Beatty Suiter, MD Retina Associates, P.A. 9301 West 74th Street / Suite 210 Shawnee Mission, KS 66204 (913)831-7400

David Emmott, MD Kansas City Urology Care, P.A. 9301 West 74th Street / Suite 225 Shawnee Mission, KS 66204 (913)831-1003

Scott Montgomery, MD Kansas City Urology Care, P.A. 9301 West 74th Street / Suite 225 Shawnee Mission, KS 66204 (913)831-1003

John Strickland, MD Kansas City Urology Care, P.A. 9301 West 74th Street / Suite 225 Shawnee Mission, KS 66204 (913)831-1003

Susan Sweat, MD Kansas City Urology Care, P.A. 9301 West 74th Street / Suite 225 Shawnee Mission, KS 66204 (913)831-1003

Cristine Carriker, MD Women's Care 9301 West 74th Street / Suite 325 Shawnee Mission, KS 66204 (913)384-4990

Sherebanu Gaslightwala, MD Women's Care 9301 West 74th Street / Suite 325 Shawnee Mission, KS 66204 (913)384-4990

Maureen King, MD Women's Care 9301 West 74th Street / Suite 325 Shawnee Mission, KS 66204 (913)384-4990

Michael Magee, MD Women's Care 9301 West 74th Street / Suite 325 Shawnee Mission, KS 66204 (913)384-4990

Julie Martin, MD Women's Care 9301 West 74th Street / Suite 325 Shawnee Mission, KS 66204 (913)384-4990

Brendan Mitchell, MD Women's Care 9301 West 74th Street / Suite 325 Shawnee Mission, KS 66204 (913)384-4990

Angela Piquard, MD Women's Care 9301 West 74th Street / Suite 325 Shawnee Mission, KS 66204 (913)384-4990

Janetta Proverbs, MD Blue Valley Women's Care 9375 West 75th Street Shawnee Mission, KS 66204 (913)642-7000

Jay Richardson, MD

Vein Treatment Center 9385 West 75th Street Shawnee Mission, KS 66204 (913)383-8346

Arthur Snow, MD Arthur D Snow Jr MD, PA SMMC - Medical Staff Office / 9100 West 74th Street Shawnee Mission, KS 66204 (913)268-8519

Hassan Saradih, MD SMMC - Medical Staff Office / 9100 West 74th Street Shawnee Mission, KS 66204 (913)742-3363

John Berry, MD John M. Berry, MD SMMC - Medical Staff Office / 9100 West 74th Street Shawnee Mission, KS 66204 (913)327-7333

Bruce Barrick, MD

SMMC Laboratory / 9100 West 74th Street Shawnee Mission, KS 66204 (913)676-2340

Bruce Aistrup, MD Midwest Anesthesia Associates SMMC/Anesthesia Department / 9100 West 74th Street Shawnee Mission, KS 66204 (913)676-2679

Scott Ashcraft, MD Midwest Anesthesia Associates SMMC/Anesthesia Department / 9100 West 74th Street Shawnee Mission, KS 66204 (913)676-2679

Mark Brady, MD Midwest Anesthesia Associates SMMC/Anesthesia Department / 9100 West 74th Street Shawnee Mission, KS 66204 (913)676-2679

Gregory Erb, MD Midwest Anesthesia Associates SMMC/Anesthesia Department / 9100 West 74th Street Shawnee Mission, KS 66204 (913)676-2679

Laura Kaufman, MD Midwest Anesthesia Associates SMMC/Anesthesia Department / 9100 West 74th Street Shawnee Mission, KS 66204 (913)676-2679

Timothy Lair, MD Midwest Anesthesia Associates SMMC/Anesthesia Department / 9100 West 74th Street Shawnee Mission, KS 66204 (913)676-2679

Michael Manalo, MD Midwest Anesthesia Associates SMMC/Anesthesia Department / 9100 West 74th Street Shawnee Mission, KS 66204 (913)676-2679

Michael Mcnearney, DO Midwest Anesthesia Associates SMMC/Anesthesia Department / 9100 West 74th Street Shawnee Mission, KS 66204 (913)676-2679

Brian Mills, MD Midwest Anesthesia Associates SMMC/Anesthesia Department / 9100 West 74th Street Shawnee Mission, KS 66204 (913)676-2679

Daniel Mitchell, MD Midwest Anesthesia Associates SMMC/Anesthesia Department / 9100 West 74th Street Shawnee Mission, KS 66204 (913)676-2679

Todd Novak, MD Midwest Anesthesia Associates SMMC/Anesthesia Department / 9100 West 74th Street Shawnee Mission, KS 66204 (913)676-2679

Don Richter, MD Midwest Anesthesia Associates SMMC/Anesthesia Department / 9100 West 74th Street Shawnee Mission, KS 66204 (913)676-2679

John Robinson, MD Midwest Anesthesia Associates SMMC/Anesthesia Department / 9100 West 74th Street Shawnee Mission, KS 66204 (913)676-2679

Gregory Trempy, MD Midwest Anesthesia Associates SMMC/Anesthesia Department / 9100 West 74th Street Shawnee Mission, KS 66204 (913)676-2679

Joshua Weber, MD Midwest Anesthesia Associates SMMC/Anesthesia Department / 9100 West 74th Street Shawnee Mission, KS 66204 (913)676-2679

Blake Wendelburg, MD Midwest Anesthesia Associates SMMC/Anesthesia Department / 9100 West 74th Street Shawnee Mission, KS 66204 (913)676-2679

James Bergh, MD Alliance Radiology/Shawnee Mission SMMC/Depart Of Radiology / 9100 W 74th Street Shawnee Mission, KS 66204 (913)676-2310

Michael Brun, MD Alliance Radiology/Shawnee Mission SMMC/Depart Of Radiology / 9100 W 74th Street Shawnee Mission, KS 66204 (913)676-2310

Mark Clifft, MD Alliance Radiology/Shawnee Mission SMMC/Depart Of Radiology / 9100 W 74th Street Shawnee Mission, KS 66204 (913)676-2310

Michael Dennis, MD Alliance Radiology/Shawnee Mission SMMC/Depart Of Radiology / 9100 W 74th Street Shawnee Mission, KS 66204 (913)676-2310

Michael Gaughan, MD Alliance Radiology/Shawnee Mission SMMC/Depart Of Radiology / 9100 W 74th Street Shawnee Mission, KS 66204 (913)676-2310

Kavita Gorantla, MD Alliance Radiology/Shawnee Mission SMMC/Depart Of Radiology / 9100 W 74th Street Shawnee Mission, KS 66204 (913)676-2310

Andrew Harmon, MD Alliance Radiology/Shawnee Mission SMMC/Depart Of Radiology / 9100 W 74th Street Shawnee Mission, KS 66204 (913)676-2310

Jeffrey Hicklin, MD Alliance Radiology/Shawnee Mission SMMC/Depart Of Radiology / 9100 W 74th Street Shawnee Mission, KS 66204 (913)676-2310

Jeremy Jagoda, MD Alliance Radiology/Shawnee Mission SMMC/Depart Of Radiology / 9100 W 74th Street Shawnee Mission, KS 66204 (913)676-2310 Terry Lee, MD Alliance Radiology/Shawnee Mission SMMC/Depart Of Radiology / 9100 W 74th Street Shawnee Mission, KS 66204 (913)676-2310

Veronika Mcdonald, DO Alliance Radiology/Shawnee Mission SMMC/Depart Of Radiology / 9100 W 74th Street Shawnee Mission, KS 66204 (913)676-2310

Richard Miller, MD Alliance Radiology/Shawnee Mission SMMC/Depart Of Radiology / 9100 W 74th Street Shawnee Mission, KS 66204 (913)676-2310

Kimberly Roys, MD Alliance Radiology/Shawnee Mission SMMC/Depart Of Radiology / 9100 W 74th Street Shawnee Mission, KS 66204 (913)676-2310

Milton Wolf, MD Alliance Radiology/Shawnee Mission SMMC/Depart Of Radiology / 9100 W 74th Street Shawnee Mission, KS 66204 (913)676-2310

John Yungmeyer, MD Alliance Radiology/Shawnee Mission SMMC/Depart Of Radiology / 9100 W 74th Street Shawnee Mission, KS 66204 (913)676-2310

Darren Boyack, MD Emergency Specialists, P.A. (SMMC) SMMC/Emergency Department / 9100 West 74th Street Shawnee Mission, KS 66204 (913)676-2214

John Bradley, DO Emergency Specialists, P.A. (SMMC) SMMC/Emergency Department / 9100 West 74th Street Shawnee Mission, KS 66204 (913)676-2214

Timothy Chilcote, MD Emergency Specialists, P.A. (SMMC) SMMC/Emergency Department / 9100 West 74th Street Shawnee Mission, KS 66204 (913)676-2214

David Clark, MD Emergency Specialists, P.A. (SMMC) SMMC/Emergency Department / 9100 West 74th Street Shawnee Mission, KS 66204 (913)676-2214

Sara Cross, MD Emergency Specialists, P.A. (SMMC) SMMC/Emergency Department / 9100 West 74th Street Shawnee Mission, KS 66204 (913)676-2214

Martha Fanning, MD Emergency Specialists, P.A. (SMMC) SMMC/Emergency Department / 9100 West 74th Street Shawnee Mission, KS 66204 (913)676-2214

David Finkle, MD Emergency Specialists, P.A. (SMMC) SMMC/Emergency Department / 9100 West 74th Street Shawnee Mission, KS 66204 (913)676-2214

Brett Hailey, MD Emergency Specialists, P.A. (SMMC) SMMC/Emergency Department / 9100 West 74th Street Shawnee Mission, KS 66204 (913)676-2214

Kevin Koch, MD Emergency Specialists, P.A. (SMMC) SMMC/Emergency Department / 9100 West 74th Street Shawnee Mission, KS 66204 (913)676-2214

Thomas Kreamer, MD Emergency Specialists, P.A. (SMMC) SMMC/Emergency Department / 9100 West 74th Street Shawnee Mission, KS 66204 (913)676-2214

Otis Miller, MD Emergency Specialists, P.A. (SMMC) SMMC/Emergency Department / 9100 West 74th Street Shawnee Mission, KS 66204 (913)676-2214

Michael Prater, MD Emergency Specialists, P.A. (SMMC) SMMC/Emergency Department / 9100 West 74th Street Shawnee Mission, KS 66204 (913)676-2214

Ryan Reeves, MD Emergency Specialists, P.A. (SMMC) SMMC/Emergency Department / 9100 West 74th Street Shawnee Mission, KS 66204 (913)676-2214

Joseph Reuben, MD Emergency Specialists, P.A. (SMMC) SMMC/Emergency Department / 9100 West 74th Street Shawnee Mission, KS 66204 (913)676-2214

Lester Richardson, DO Emergency Specialists, P.A. (SMMC) SMMC/Emergency Department / 9100 West 74th Street Shawnee Mission, KS 66204 (913)676-2214

Arman Saber, MD Emergency Specialists, P.A. (SMMC) SMMC/Emergency Department / 9100 West 74th Street Shawnee Mission, KS 66204 (913)676-2214

Harlow Schmidt, MD Emergency Specialists, P.A. (SMMC) SMMC/Emergency Department / 9100 West 74th Street Shawnee Mission, KS 66204 (913)676-2214

David Vodonick, MD Emergency Specialists, P.A. (SMMC) SMMC/Emergency Department / 9100 West 74th Street Shawnee Mission, KS 66204 (913)676-2214

Lowry Arnold, MD Mawd Pathology Group, PA SMMC/Pathology Department / 9100 West 74th Street Shawnee Mission, KS 66204 (913)676-2340

Michael Caughron, MD Mawd Pathology Group, PA SMMC/Pathology Department / 9100 West 74th Street Shawnee Mission, KS 66204 (913)676-2340

Edgar Hunt, MD Mawd Pathology Group, PA SMMC/Pathology Department / 9100 West 74th Street Shawnee Mission, KS 66204 (913)676-2340

James Quigley, MD Mawd Pathology Group, PA SMMC/Pathology Department / 9100 West 74th Street Shawnee Mission, KS 66204 (913)676-2340

K. Dean Reeves, MD K. Dean Reeves, MD 4740 El Monte Shawnee Mission, KS 66205

Thomas Williams, MD Thomas Williams, MD 2337 West. 98th Street Prairie Village, KS 66206 (913)707-2540

Amanda Hostetler, MD Village Pediatrics, Llc 8340 Misison Road / Suite 100 Prairie Village, KS 66206 (913)642-2100

Marion Pierson, MD Village Pediatrics, Llc 8340 Misison Road / Suite 100 Prairie Village, KS 66206 (913)642-2100

Lance Slaymaker, DO Village Pediatrics, Llc 8340 Misison Road / Suite 100 Prairie Village, KS 66206 (913)642-2100

Sergio Zaderenko, MD Heartland Psychiatric Medicine 8340 Mission Road / #210 Prairie Village, KS 66206 (913)642-0100

Umar Wadood, MD Umar Wadood, MD 8340 Mission Road / Suite 210 Prairie Village, KS 66206 (913)642-0100

Joseph Barry, MD Ward Parkway Health Services 8800 State Line Prairie Village, KS 66206 (913)383-9099

Daniel Geha, MD Ward Parkway Health Services 8800 State Line Prairie Village, KS 66206 (913)383-9099

Shynda Miles, MD Ward Parkway Health Services 8800 State Line Prairie Village, KS 66206 (913)383-9099

Lolitta Aznaurova, MD Psychiatry Associates Of KC, PA 8900 State Line Road / Suite 380 Prairie Village, KS 66206 (913)385-7252

Erick Brown, DO Psychiatry Associates Of KC, PA 8900 State Line Road / Suite 380 Prairie Village, KS 66206 (913)385-7252

Sherman Cole, MD Psychiatry Associates Of KC, PA 8900 State Line Road / Suite 380 Prairie Village, KS 66206 (913)385-7252

Michael Everson, MD Psychiatry Associates Of KC, PA 8900 State Line Road / Suite 380 Prairie Village, KS 66206 (913)385-7252

Wade Hachinsky, DO Psychiatry Associates Of KC, PA 8900 State Line Road / Suite 380 Prairie Village, KS 66206 (913)385-7252

Irfan Handoo, MD Psychiatry Associates Of KC, PA 8900 State Line Road / Suite 380 Prairie Village, KS 66206 (913)385-7252

Kevin Mays, MD Psychiatry Associates Of KC, PA 8900 State Line Road / Suite 380 Prairie Village, KS 66206 (913)385-7252

Steven Segraves, MD
Psychiatry Associates Of KC,
PA
8900 State Line Road / Suite
380
Prairie Village, KS 66206

(913)385-7252

Ely Tamano, MD

Psychiatry Associates Of KC, PA 8900 State Line Road / Suite 380 Prairie Village, KS 66206 (913)385-7252

Christopher Van Horn, DO Psychiatry Associates Of KC, PA 8900 State Line Road / Suite 380 Prairie Village, KS 66206 (913)385-7252

Laxmidas Sawkar, MD

10314 Catalina Prairie Village, KS 66207 (913)649-1231

Everette Sitzman, MD E. Kent Stevenson, MD, Chartered 5200 West 94th St Terrace / Suite 105 Prairie Village, KS 66207 (913)649-5567

Bernard Melia, MD

5418 West 100th Street Prairie Village, KS 66207 (913)381-5893

Bernard Rice, MD

8531 Juniper Lane Prairie Village, KS 66207 (913)341-4322

Caroline Chang, MD KC Eye Specialists, Inc 9009 Roe Avenue Prairie Village, KS 66207 (913)385-9009

Stephen Stechschulte, MD KC Eye Specialists, Inc 9009 Roe Avenue Prairie Village, KS 66207 (913)385-9009

Karl Saffo, MD

2202 W 67th Terrace Prairie Village, KS 66208 (913)326-9126

Richard Porch, DDS 3700 West 83rd #203

Prairie Village, KS 66208 (913)381-5194

Kirk Collier, DDS Oral & Facial Surg Assoc, Pc 3700 West 83rd / Suite 203 Prairie Village, KS 66208 (913)381-5194

Douglas Fain, MD, DDS Oral & Facial Surg Assoc, Pc 3700 West 83rd / Suite 203 Prairie Village, KS 66208 (913)381-5194

Tyson Marrs, DDS
Oral & Facial Surg Assoc, Pc
3700 West 83rd / Suite 203
Prairie Village, KS 66208
(913)381-5194

Thomas Schugel, DDS Oral & Facial Surg Assoc, Pc 3700 West 83rd / Suite 203 Prairie Village, KS 66208 (913)381-5194

Joseph Parelman, MD Mid-America Eye Center 3830 West 75th Street Prairie Village, KS 66208 (913)384-1441

Steven Unterman, MD Mid-America Eye Center 3830 West 75th Street Prairie Village, KS 66208 (913)384-1441

Byron Milgram, MD 4121 W 83rd Street / Suite 123 Prairie Village, KS 66208 (913)385-5161

Vellore Kirubakaran, MD Vellore Kirubakaran, M.D., P.A. 4121 W. 83rd Street / Suite 254 Prairie Village, KS 66208 (913)649-5567

Maria Davila, MD Midwest Psychiatric PA 4200 Somerset / Suite 214 Prairie Village, KS 66208 (913)677-2223

Alaa Elhaj, MD Alaa Elhaj, MD, Llc 4200 Sommerset / Suite 214 Prairie Village, KS 66208 (913)677-2223

William Hopkins, MD Orthopaedic Surgeons Associated 7301 Mission Road / Suite 232 Prairie Village, KS 66208 (913)671-8088

Robert Coleman, MD

7301 Mission Road / Suite 240 Prairie Village, KS 66208

Elizabeth Volk, MD Elizabeth Volk, MD, PA 7301 Mission Road / Suite 320, Building A Prairie Village, KS 66208 (913)563-6790

Barbara Mcgrath, MD Barbara Anne Mcgrath, M.D. 7509 Nall Avenue Prairie Village, KS 66208 (913)381-5544

Kenneth Newman, MD Kenneth A. Newman MD 8229 Nall Avenue Prairie Village, KS 66208 (913)341-1072

Dimitrios Golfinopoulos, DO Dimitri Golfinopoulos, DO, PA 5005 W. 131st Street Overland Park, KS 66209 (913)681-2398

H Jones, MD 5029 West 120 Terrace Overland Park, KS 66209 (913)339-9982

John Ciccarelli, MD Premier Spine Care 5525 W 119th Street / Suite 210 Overland Park, KS 66209 (913)322-2700

Adrian Jackson, MD Premier Spine Care 5525 W 119th Street / Suite 210 Overland Park, KS 66209 (913)322-2700

Christian Hettinger, MD

Kansas City Urology Care 5525 W. 119th Street / Suite 220 Overland Park, KS 66209

Overland Park, KS 66209 (913)338-5585

Glenn Amundson, MD KC Spine & Sports Med Ctr 5701 W. 119th Street / Suite 308 Overland Park, KS 66209 (913)649-7300

Aakash Shah, MD KC Spine & Sports Med Ctr 5701 W. 119th Street / Suite 308 Overland Park, KS 66209 (913)649-7300

Gary Berger, DO Dr. Gary Berger, PA 5701 West 119th Street / Suite #116 Overland Park, KS 66209 (913)339-9550

Deloris Bell, MD Ophthalmic Services, PA 7000 W 121st Street / Suite 100 Overland Park, KS 66209 (913)498-2015

Thomas Duckett, MD Ophthalmic Services, PA 7000 W 121st Street / Suite 100 Overland Park, KS 66209 (913)498-2015

Mark Prochaska, MD 7011 W 121st Street / Suite 105 Overland Park, KS 66209 (913)345-1191

Timothy Parker, MD Advanced Dermatologic Surg, P.A. Ads Ambulatory Surgery Center / 6901 W 121st Street Overland Park, KS 66209 (913)661-1755

Gregory Perlstein

10707 W 116th Ter Overland Park, KS 66210 9134517881

Connie Kerstetter, Manager

Sastun Center-Integrative HIth 10875 Grandview St # 2200 Overland Park, KS 66210 9133450060

Jane Murray, MD Sastun Center Of Integrative Health Care 10875 Grandview Street / Suite 2200 Overland Park, KS 66210 (913)345-0060

Anthony Hapgood, MD Physicians Business Network 10950 Grandview Dr #200 Overland Park, KS 66210

Richard Rosenthal Health Care Assoc Emgry Phys 10975 Benson St # 250 Overland Park, KS 66210 9134691088

Thomas Coughlin 10975 Benson St # 250 Overland Park, KS 66210 9134691599

Dionne Scherff Llc Erickson Scherff Attorney 10990 Quivira Rd # 200 Overland Park, KS 66210 9139489490

Kenneth Joyce, Owner Kenneth L Joyce Attorney 11011 King St # 130 Overland Park, KS 66210 9133383660

Kanakam Dileepan, MD 11011 King Street / Suite 235 Overland Park, KS 66210 (913)384-5775

K Gray 11020 King St # 220 Overland Park, KS 66210 9133452622

Robin Call, Office Manager Michael L Haag PA 11041 Hauser St Overland Park, KS 66210 9138883376

Carlos A Lotito 11460 King Ln Overland Park, KS 66210 9136960275

Sandy Owen, Office Manager Sunflower Neonatology 11600 College Blvd # 201 Overland Park, KS 66210 9133100225

Lisa Castro, MD Sunflower Neonatology Associates 11600 College Blvd # 201 Overland Park, KS 66210

Robert Holcomb, MD Sunflower Neonatology Associates 11600 College Blvd # 201 Overland Park, KS 66210

Dena Hubbard, MD Sunflower Neonatology Associates 11600 College Blvd # 201 Overland Park, KS 66210

Thomas Lancaster, MD Sunflower Neonatology Associates 11600 College Blvd # 201 Overland Park, KS 66210

Katherine Schooley, MD Sunflower Neonatology Associates 11600 College Blvd # 201 Overland Park, KS 66210

Tiffany Simpson, MD Sunflower Neonatology Associates 11600 College Blvd # 201 Overland Park, KS 66210

Christopher Stapley, DO Sunflower Neonatology Associates 11600 College Blvd # 201 Overland Park, KS 66210

Kathleen Weatherstone, MD Sunflower Neonatology Associates 11600 College Blvd # 201 Overland Park, KS 66210

Julie Branson, Office Manager College Park Family Care Ctr 11725 W 112th St Overland Park, KS 66210 9134695579

Brennan Cantrell, Office Manager College Park Family Care Ctr 11755 W 112th St # 101 Overland Park, KS 66210 9134690503

Robert Pruitt

11755 W 112th St # 202 Overland Park, KS 66210 9134696447

Carol Carmitchel, Office Manager College Park Family Care Ctr 11775 W 112th St Overland Park, KS 66210 9134699887

David Ware, President Womens Health Pavilion 11791 W 112th St Overland Park, KS 66210 9134913230

Ryan Shelton, Owner Whole Body Health 11791 W 112th St # 102 Overland Park, KS 66210 9139616308

Anne Kiefer

11845 Larsen St Overland Park, KS 66210 9134913460

Nina Arakelova, MD Shawnee Mission Internal Medicine 11881 W 112th Street Overland Park, KS 66210 (913)432-8400

Ammar Khalifa, MD Shawnee Mission Internal Medicine 11881 W 112th Street Overland Park, KS 66210 (913)432-8400

Kenon Qamar 12000 W 110th St # 100 Overland Park, KS 66210 9134690002

Elizabeth Ng 12200 W 110th St Overland Park, KS 66210 8162340400

James Coster, MD KC Cancer Center South West 12200 W 110th Street Overland Park, KS 66210 (913)234-0400

Alice Hwang-Wood, MD KC Cancer Center South West 12200 W 110th Street Overland Park, KS 66210 (913)234-0400

Vickie Massey, MD KC Cancer Center South West 12200 W 110th Street Overland Park, KS 66210 (913)234-0400

Mark Myron, MD KC Cancer Center South West 12200 W 110th Street Overland Park, KS 66210 (913)234-0400

Marcus Neubauer, MD KC Cancer Center South West 12200 W 110th Street Overland Park, KS 66210 (913)234-0400

Judy Frost, Office Manager Midwest Pathology 7301 College Blvd # 110 Overland Park, KS 66210 9133416275

Shaheen Ahmed, MD Physicians Reference Laboratory 7800 W. 110th Street Overland Park, KS 66210

Gordon Bell, MD Physicians Reference Laboratory 7800 W. 110th Street Overland Park, KS 66210

Elizabeth Friedman, MD Physicians Reference Laboratory 7800 W. 110th Street Overland Park, KS 66210 Spencer Kerley, MD Physicians Reference Laboratory 7800 W. 110th Street Overland Park, KS 66210

Ambreen Khan, MD Physicians Reference Laboratory 7800 W. 110th Street Overland Park, KS 66210

Meya Kindred, MD Physicians Reference Laboratory 7800 W. 110th Street Overland Park, KS 66210

James Labach, MD Physicians Reference Laboratory 7800 W. 110th Street Overland Park, KS 66210

S. Madigan, MD Physicians Reference Laboratory 7800 W. 110th Street Overland Park, KS 66210

James Mccullough, MD Physicians Reference Laboratory 7800 W. 110th Street Overland Park, KS 66210

Amy Owen, MD Physicians Reference Laboratory 7800 W. 110th Street Overland Park, KS 66210

Joanne Quilon, MD Physicians Reference Laboratory 7800 W. 110th Street Overland Park, KS 66210

Stephanie Sedivy, MD Physicians Reference Laboratory 7800 W. 110th Street Overland Park, KS 66210

Barbara Shideler, MD Physicians Reference Laboratory 7800 W. 110th Street Overland Park, KS 66210

David Stahl, MD Physicians Reference Laboratory 7800 W. 110th Street Overland Park, KS 66210

Indira Vadlamani, MD Physicians Reference Laboratory 7800 W. 110th Street Overland Park, KS 66210

Angela Villanueva, MD Physicians Reference Laboratory 7800 W. 110th Street Overland Park, KS 66210

Christin Weller, MD Physicians Reference Laboratory 7800 W. 110th Street Overland Park, KS 66210

S. Nasir Zaidi, MD, Phd Physicians Reference Laboratory 7800 W. 110th Street Overland Park, KS 66210

George Kuruvilla 7810 W 118th St Overland Park, KS 66210 9133380602

Jefferey Boomer 7950 College Blvd Overland Park, KS 66210 9133384733

James Warren, MD Leawood Professional Health Svcs 8000 College Blvd / Suite 23 Overland Park, KS 66210 (785)608-5001

Lee T Weng 8500 College Blvd # 106 Overland Park, KS 66210 9133385666

Harold A Hess Johnson County Spine 8575 W 110th St # 205 Overland Park, KS 66210 9134913344

Anne D Davis 8575 W 110th St # 210 Overland Park, KS 66210 9133624411

Carol Smith

8600 W 110th St # 214 Overland Park, KS 66210 9133399700

Jayashree Coca 8645 College Blvd # 220 Overland Park, KS 66210 9134690110

Jeannette Rzeszut, Office Manager Premier Pediatrics 8675 College Blvd # 100 Overland Park, KS 66210 9133459400

Dennis Katz

8675 College Blvd # 150 Overland Park, KS 66210 9135992440

Deborah Ruggles, MD Mid-America Physiatrists 8675 College Blvd / Suite 150 Overland Park, KS 66210 (913)599-2440

Steven Simon, MD Mid-America Physiatrists 8675 College Blvd / Suite 150 Overland Park, KS 66210 (913)599-2440

Todd Bush, MD Premier Pediatrics, P.A. 8675 College Boulevard / Suite 100 Overland Park, KS 66210 (913)345-9400

Deborah Winburn, MD Premier Pediatrics, P.A. 8675 College Boulevard / Suite 100 Overland Park, KS 66210 (913)345-9400

Scott Frankel, MD KC Allergy & Asthma Assoc 8675 College Boulevard / Suite 200 Overland Park, KS 66210 (913)491-5501

Gerald Goldstein, MD KC Allergy & Asthma Assoc 8675 College Boulevard / Suite 200 Overland Park, KS 66210 (913)491-5501 Mark Neustrom, DO KC Allergy & Asthma Assoc 8675 College Boulevard / Suite 200 Overland Park, KS 66210 (913)491-5501

Jeffrey Wald, MD KC Allergy & Asthma Assoc 8675 College Boulevard / Suite 200 Overland Park, KS 66210 (913)491-5501

Derrick Ward, MD KC Allergy & Asthma Assoc 8675 College Boulevard / Suite 200 Overland Park, KS 66210 (913)491-5501

Bruce Mcclelland 9200 Indian Creek Pkwy # 195 Overland Park, KS 66210 9138253600

Christopher Snow Warden Triplett Grier 9401 Indian Creek Pkwy # 1100 Overland Park, KS 66210 9133455169

Pamela Seator 9801 W 115th Ter Overland Park, KS 66210 9133459774

Jill Smith, Office Manager Kansas City Urology Care 10701 Nall Ave # 100 Leawood, KS 66211 9133417985

Christine J Cheng 10701 Nall Ave # 200 Leawood, KS 66211 9133815225

Guillermo Ibarra, MD Psychiatric Professional Assoc 10711 Barkley Leawood, KS 66211 (913)677-0500

Rosemarie Romain-Tyson, MD Psychiatric Professional Assoc 10711 Barkley Leawood, KS 66211 (913)677-0500

Sandip Sen, MD Psychiatric Professional Assoc 10711 Barkley Leawood, KS 66211 (913)677-0500

John W Collins

10720 Nall Ave Leawood, KS 66211 9137545000

Ganesh Gupta, MD Pediatric Ortho Surgery Assoc 10730 Nall / Suite 202 Leawood, KS 66211 (913)451-0000

Sarah Whittemore, Office Manager Kansas City General & Vascular 10730 Nall Ave # 101 Leawood, KS 66211 9137542800

Debra Gupta, MD Pediatric Orthopedic Surgery 10730 Nall Ave # 202 Leawood, KS 66211

Marian Williams, Office Manager Pediatric Orthopedic Surgery 10730 Nall Ave # 202 Leawood, KS 66211 9134510000

Jennifer Finley, MD Jennifer Finley, MD, PA 10770 El Monte #102 Leawood, KS 66211

Alexander Bailey, MD Precision Spine And Ortho Spec, Llc 10777 Nall / Suite 120 Leawood, KS 66211 (913)387-2800

S S Kim

10777 Nall Ave Leawood, KS 66211 9135886276 John Calkins

10777 Nall Ave # 200 Leawood, KS 66211 9135888580

Barb Lighthizer, Office Manager Mid America Dermatology Consul 10777 Nall Ave # 220 Leawood, KS 66211 9134690137

Bill Hussey, Office Manager Carondelet Orthopaedic Srgns 10777 Nall Ave # 300 Leawood, KS 66211 9136420200

Joseph Galate, MD Metro Spine & Rehab, P.A. 10777 Nall Avenue / Suite 120 Leawood, KS 66211 (913)387-2800

Douglas Anderson, MD Progressive Primary Care 10777 Nall Avenue / Suite 140 Leawood, KS 66211 (913)754-4599

Alan Kessler, DO Progressive Primary Care 10777 Nall Avenue / Suite 140 Leawood, KS 66211 (913)754-4599

Teresa D Thompson, Office Manager Newhope Bariatrics 10787 Nall Ave # 100 Leawood, KS 66211 9133123710

Carol Skidgel, Office Manager Mid-America Cardiology Assoc 10787 Nall Ave # 300 Leawood, KS 66211 9135889400

Kathy Vance, Office Manager Medical Plaza Internal MDCn 10787 Nall Ave # 310 Leawood, KS 66211 9139456900

Celina Bernabe, DO Allergy And Asthma Care, PA 10787 Nall Avenue / Suite 200 Leawood, KS 66211 (913)491-3300

H Levine, MD Allergy And Asthma Care, PA 10787 Nall Avenue / Suite 200 Leawood, KS 66211 (913)491-3300

James Neiburger, MD Allergy And Asthma Care, PA 10787 Nall Avenue / Suite 200 Leawood, KS 66211 (913)491-3300

Cori Passer, MD Allergy And Asthma Care, PA 10787 Nall Avenue / Suite 200 Leawood, KS 66211 (913)491-3300

Nguyen Tran, MD Allergy And Asthma Care, PA 10787 Nall Avenue / Suite 200 Leawood, KS 66211 (913)491-3300

Sanford Peterson, Exec Director Ipc The Hospitalist Co 10901 Granada Ln # 200 Leawood, KS 66211 9136601616

Peter G Bunn, Owner Peter G Bunn lii 11016 Buena Vista St Leawood, KS 66211 9134515660

Robin Hoffman, Office Manager Special Care Pediatrics PA 11030 Granada Ln # 150 Leawood, KS 66211 9136634888

Lily Silwance

11100 Ash St # 106

Leawood, KS 66211 9133451144

Lynn D Ketchum

11111 Nall Ave # 114 Leawood, KS 66211 9134518567

Frank Migliazzo, Office Manager Midwest Hemorrhoid Treatment 11111 Nall Ave # 116 Leawood, KS 66211 9134510600

Terese Roberts, Office Manager Disability Management Assoc 11111 Nall Ave # 222 Leawood, KS 66211 9133385448

Allen Jetmore, MD Midwest Hemorrhoid Treatment Ctr 11111 Nall Ave. / Suite 116 Leawood, KS 66211 (913)451-0600

Glen G Beal, Site Manager Dunn & Davison 11115 Ash St Leawood, KS 66211 9133873180

Holly F Kirby Holly Fritch Kirby Llc 11201 Nall Ave # 100 Leawood, KS 66211 9134513030

Holly Fritch, MD Holly Fritch Kirby, MD, Llc 11201 Nall Avenue / Suite 100 Leawood, KS 66211 (913)451-3030

Kathleen Stegman, Office Manager Midwest Medical Aesthetics 11213 Nall Ave # 140 Leawood, KS 66211 9133277175

Michael Cassell, MD Sabates Eye Centers, P.C. 11261 Nall Ave Leawood, KS 66211 Komal Desai, MD Sabates Eye Centers, P.C. 11261 Nall Ave Leawood, KS 66211

Gawain Dyer, MD Sabates Eye Centers, P.C. 11261 Nall Ave Leawood, KS 66211

Rohit Krishna, MD Sabates Eye Centers, P.C. 11261 Nall Ave Leawood, KS 66211

Nancy Kunjukunju, MD Sabates Eye Centers, P.C. 11261 Nall Ave Leawood, KS 66211

David Lyon, MD Sabates Eye Centers, P.C. 11261 Nall Ave Leawood, KS 66211

Kevin Pikey, DO Sabates Eye Centers, P.C. 11261 Nall Ave Leawood, KS 66211

Abraham Poulose, MD Sabates Eye Centers, P.C. 11261 Nall Ave Leawood, KS 66211

Nelson Sabates, MD Sabates Eye Centers, P.C. 11261 Nall Ave Leawood, KS 66211

Ryan Vincent, MD Sabates Eye Centers, P.C. 11261 Nall Ave Leawood, KS 66211

Billi Wallace, MD Sabates Eye Centers, P.C. 11261 Nall Ave Leawood, KS 66211

Timothy Walline, MD Sabates Eye Centers, P.C. 11261 Nall Ave Leawood, KS 66211

Michael A Cassell 11261 Nall Ave Leawood, KS 66211 9132612020

Evelyn Nwaomah, Office Manager

Leawood Family Care 11301 Ash St Leawood, KS 66211 9133384515

Wendy S Biggs 11400 Tomahawk Creek Pkwy Leawood, KS 66211 9133453500

Lawrence J. Drahota, M.D. 11401 Nall / Suite 216 Leawood, KS 66211 (913)541-3240

Manisha Schingadia, Manager Lasik Plus Vision Ctr 11401 Nall Ave # 200 Leawood, KS 66211 9136471010

Gerald U Matile Ferns Matile Smith & Perryman 11401 Nall Ave # 205 Leawood, KS 66211 9134517773

Gary D Hall

11401 Nall Ave # 216 Leawood, KS 66211 9133412188

Craig I Schwartz Vein Centers For Excellence 11409 Ash St # B Leawood, KS 66211 9134518346

Eric Swanson Swanson Center Cosmetic-Laser 11413 Ash St Leawood, KS 66211 9136631030

Coleman Martin Alliance Radiology 11440 Tomahawk Creek Pkwy Leawood, KS 66211 8162341600

Timothy Stout, MD Discover Vision Centers 11500 Granada Lane Leawood, KS 66211 (816)478-1230 Becky Abts, Office Manager Associated Plastic Surgeons 11501 Granada St Leawood, KS 66211 9134513722

Linda J Crouse 11516 Canterbury Cir Leawood, KS 66211 9134511197

Daniel Bortnick, MD Dermatology & Skin Cancer Center 11550 Granada Leawood, KS 66211 (913)451-7546

Jenni Smith, Manager Dermatology & Skin Cancer Ctr 11550 Granada St Leawood, KS 66211 9134517546

Kenneth A Buchwach 11550 Granada St Leawood, KS 66211 9134911400

Tyler F Brundige 11707 Roe Ave Leawood, KS 66211 8164781230

Prapas Gerjarusak, MD 11709 Norwood Leawood, KS 66211 (913)262-0344

Robert C Fletcher 11816 Brookwood Ave Leawood, KS 66211 9134911800

Keith Martin, Principal Keith U Martin 2145 W 114th Ter Leawood, KS 66211 9133383773

Keith J Abercrombie 2348 W 118th Ter Leawood, KS 66211 9133383390

Mark W Mc Clung 2508 W 118th St Leawood, KS 66211 9133380541 Edward J Laughlin 2557 W 118th Ter Leawood, KS 66211 9133380933

R E Fidelino 2704 W 118th St Leawood, KS 66211 9133451902

Danny M Gurba 2709 W 116th St Leawood, KS 66211 9134516372

Peggy Robinson, Office Manager Dickson Dively Midwest Ortho 3651 College Blvd # 100c Leawood, KS 66211 9133197600

Scott Cook, MD Ortho And Sports Med Consultants 3651 College Blvd / Suite 100b Leawood, KS 66211 (913)362-0031

Mark Rasmussen, MD Ortho And Sports Med Consultants 3651 College Blvd / Suite 100b Leawood, KS 66211 (913)362-0031

Thomas Rasmussen, MD Ortho And Sports Med Consultants 3651 College Blvd / Suite 100b Leawood, KS 66211 (913)362-0031

Daniel Stechschulte, MD, Phd Ortho And Sports Med Consultants 3651 College Blvd / Suite 100b Leawood, KS 66211 (913)362-0031

Jacob Stueve, MD Ortho And Sports Med Consultants 3651 College Blvd / Suite 100b Leawood, KS 66211 (913)362-0031 M Levi 4109 W 110th Ter Leawood, KS 66211 9134910112

Dennis Black, President Heartland Medical Specs Inc 4200 W 113th St Leawood, KS 66211 9135411890

Robin R Macdonald 4315 W 111th Ter Leawood, KS 66211 9136631929

Richard L Dreher, Principal Richard Dreher MD 4400 W 112th St Leawood, KS 66211 9133399155

Allen S Palmer 4401 W 109th St # 100 Leawood, KS 66211 9133451400

Americo G Ramos 4404 W 112th St Leawood, KS 66211 9133451097

Stephen Samuelson Kansas City Psychiatric Group 4500 College Blvd # 304 Leawood, KS 66211 9133380400

Vonda Accurso, Office Manager Pro Partners MD 4501 College Blvd # 300 Leawood, KS 66211 9134514776

J Stephen Scherer Travel & Immunization Clinic 4550 W 109th St # 170 Leawood, KS 66211 9134690011

J D Cusick, MD J. Douglas Cusick, M.D. 4601 College Blvd / Suite 222 Leawood, KS 66211 (913)661-0202

Gerhard W W Cibis 4601 W 109th St # 100 Leawood, KS 66211 9134910765

Ann Faerber, Office Manager Faerber Surgical Arts 4601 W 109th St # 118 Leawood, KS 66211 9134698895

Alan E Organ 4601 W 109th St # 122 Leawood, KS 66211 9133452229

Faith Whitley, Office Manager Dermatology Treatment Ctr 4601 W 109th St # 202 Leawood, KS 66211 9134913376

James S Zarr 4601 W 109th St # 206 Leawood, KS 66211 9133396255

Glynis Murphy, Office Manager Psychiatric Associates 4601 W 109th St # 208 Leawood, KS 66211 9133381211

Marla Beach, Principal Psychiatric Associates Billing 4601 W 109th St # 208 Leawood, KS 66211 9134385037

David Braverman Children's Eye Care 4601 W 109th St # 225 Leawood, KS 66211 9134919123

Renee Cristea, Office Manager Tri-County Urology 4601 W 109th St # 314 Leawood, KS 66211 9136632442

Kathy Reiley 4601 W 109th St # 350 Leawood, KS 66211 9134518555

Douglas Whitley, MD Dermatology Treatment Center 4601 W. 109th St / Suite 202 Leawood, KS 66211 (913)491-3376 Thomas Faerber, MD, DDS Faerber Surgical Arts 4601 W. 109th Street / Suite 118 Leawood, KS 66211 (913)469-8895

David Kaplan, MD Adult & Pediatric Dermatology 4601 West 109th / Suite 116 Leawood, KS 66211 (913)469-1115

Marc A Asher 4617 W 113th Ter # 1 Leawood, KS 66211 9134696728

Carroll L Zahorsky Back Pain Care Ctr PA 4701 College Blvd # 206 Leawood, KS 66211 9138882225

Wanda Stafford, Office Manager Anesthesiology Chartered 4801 W 110th St Leawood, KS 66211 9134910668

John K Chang

4801 W 110th St # 100 Leawood, KS 66211 9134910413

Rebecca Jones, Office Manager Pediatric Eye Care 4820 College Blvd Leawood, KS 66211 9138881888

Trudi Grin, MD Pediatric Eye Care, PA 4820 College Blvd Leawood, KS 66211 (913)888-1888

Mary Yocum, Office Manager Center For Women's Health 4840 College Blvd Leawood, KS 66211 9134916878

D T Tyler 4905 W 112th Ter Leawood, KS 66211 9132177569 Norman Bamber, MD Neurosurgery Of South Kansas City 5340 College Blvd Leawood, KS 66211 (913)942-0200

John Clough, MD Neurosurgery Of South Kansas City 5340 College Blvd Leawood, KS 66211 (816)942-0200

Frank Holladay, MD Neurosurgery Of South Kansas City 5340 College Blvd Leawood, KS 66211 (816)942-0200

Daniel Stuart 5340 College Blvd Leawood, KS 66211 9133384500

Sherry Scanlan, Office Manager Head & Neck Surgery Of KC 5370 College Blvd # 100 Leawood, KS 66211 9135994800

Sylvia Haverty, Office Manager Women's Health Assoc 5401 College Blvd # 100 Leawood, KS 66211 9136773113

Andrew J Green 5401 College Blvd # 110 Leawood, KS 66211 9136965700

Andrew Green, MD Midwestern Endocrinology, P.A. 5401 College Blvd #110 Leawood, KS 66211

Linda A Harrison 5500 College Blvd # 5520 Leawood, KS 66211 9134919299

Debbie Ernst, Manager Children's Mercy College Blvd 5520 College Blvd # 130 Leawood, KS 66211 9136968220 Deborah Largo-Mesley, Exec Director Children's Mercy Home Care 5520 College Blvd # 130 Leawood, KS 66211 9136968999

Chris Balestrieri, Manager Cokingtin Eye Ctr 5520 College Blvd # 201 Leawood, KS 66211 9134913737

Eileen Alsbrook, Office Manager Durrie Vision 5520 College Blvd # 201 Leawood, KS 66211 9134913330

Herbert M Rubin 5520 College Blvd # 310 Leawood, KS 66211 9133459265

Marie L Griffin Midwest Endocrinology 5520 College Blvd # 330 Leawood, KS 66211 9134519888

Shellie Watson, Office Manager Boulevard Dermatology 5520 College Blvd # 410 Leawood, KS 66211 9134515934

Clifford M Gall

5520 College Blvd # 425 Leawood, KS 66211 9136498600

Renee Hartman Hartman Medical Assoc 5520 College Blvd # 470 Leawood, KS 66211 9136632345

Ronald Hartman, MD Hartman Medical Associates, PA 5520 College Blvd / Suite 470 Leawood, KS 66211 (913)663-2345

Gretchen Black, DO Heartland Primary Care 5520 College Blvd. / Ste. 310 Leawood, KS 66211 (913)345-9268

Neal J Sherman Boulevard Internal Medicine 5701 W 110th St Leawood, KS 66211 9132488990

Cielo Navato-Dehning, MD

5701 West 110th / Suite 100 Leawood, KS 66211 (913)642-7400

Walter S Andrews 5808 W 110th St Leawood, KS 66211 9134910880

Laura Fitzmaurice 5808 W 110th St Leawood, KS 66211 8162343897

Suraiya Rahman 5808 W 110th St Leawood, KS 66211 9136968122

Philip Leese, MD Quintiles Phase I Services, Inc. 6700 West 115th Street Leawood, KS 66211

Marvin Rainey, President PA Marvin Rainey & Assoc 6900 College Blvd # 1020 Leawood, KS 66211 9136610440

Joe Colantuono, Owner Joe Colantuono & Assoc 7015 College Blvd # 375 Leawood, KS 66211 9133452693

Roy Oyer, DO Foxhill Medical Building / 4601 West 109th Street #314 Leawood, KS 66211 (913)663-2442

Colleen Milroy, MD Ctr For Advanced Reproductive Med Ku Women's Specialty Services / 10777 Nall Ave, Suite 200 Leawood, KS 66211 (913)588-2229 Thomas Olson, MD Children's Mercy South Urgent Care Center / 5805 West 110th Street Leawood, KS 66211 (913)696-8746

Julian J Nunez 10021 Mastin Dr Overland Park, KS 66212 9134928191

Donald L Cohen 10051 Goodman Dr Overland Park, KS 66212 9133410399

Pamela S Harris Kansas City Hospice 10100 W 87th St # 100 Overland Park, KS 66212 9138948228

Kathy L Kinder 10100 W 87th St # 100 Overland Park, KS 66212 9133388512

Debra J Kelsh 10103 Metcalf Ave Overland Park, KS 66212 9136961601

Carol Schick, Office Manager Gastrointestinal Associates 10116 W 105th St Overland Park, KS 66212 9135410510

Carrie Coglizer, Office Manager Gastrointestinal Associates 10200 W 105th St # 200 Overland Park, KS 66212 9138590217

Gregory Rick, MD 10200 W 105th Street / Suite 200 Overland Park, KS 66212

Randal Brown, MD Gastrointestinal Associates, P.A. 10200 W 105th Street / Suite 200 Overland Park, KS 66212 (913)495-9600

William Buser, MD Gastrointestinal Associates, P.A. 10200 W 105th Street / Suite 200 Overland Park, KS 66212 (913)495-9600

William Hartong, MD Gastrointestinal Associates, P.A. 10200 W 105th Street / Suite 200 Overland Park, KS 66212 (913)495-9600

James Mavec, MD Gastrointestinal Associates, P.A. 10200 W 105th Street / Suite 200 Overland Park, KS 66212 (913)495-9600

Christian Mcelhinney, MD Gastrointestinal Associates, P.A. 10200 W 105th Street / Suite 200 Overland Park, KS 66212 (913)495-9600

Jon Nichols, MD Gastrointestinal Associates, P.A. 10200 W 105th Street / Suite 200 Overland Park, KS 66212 (913)495-9600

Jeffrey Young, MD Gastrointestinal Associates, P.A. 10200 W 105th Street / Suite 200 Overland Park, KS 66212 (913)495-9600

John Sturgeon, MD Gastrointestinal Associates, P.A. 10200 W. 105 Street / Suite 200 Overland Park, KS 66212 (913)495-9600

Donna Graessle, DO Gastrointestinal Associates, P.A. 10200 W. 105th Street / Suite 200 Overland Park, KS 66212 (913)495-9600 John Thesing, MD Gastrointestinal Associates, P.A. 10200 W. 105th Street / Suite 200 Overland Park, KS 66212 (913)495-9600

April Leslie, Office Manager Somni Tech Inc Administrative 10203 Metcalf Ave Overland Park, KS 66212 9134988120

Danielle Blust Pain Care, PA 10501 Metcalf Ave Overland Park, KS 66212 9133815511

Daniel Bruning, MD Pain Care, PA 10501 Metcalf Ave Overland Park, KS 66212

Kelly Travis, Office Manager Pain Care, PA 10501 Metcalf Ave Overland Park, KS 66212 9139018880

Ira Fishman, DO 10520 Barkley / Suite 120 Overland Park, KS 66212 (913)341-0090

Ira H Fishman Kansas City Physical Medicine 10520 Barkley St # 120 Overland Park, KS 66212 9133410090

Kale C Gentry 10525 Walmer St Overland Park, KS 66212 9133813123

Leonard R Hock, MD 10540 Barkley St Overland Park, KS 66212 9133850176

Ryan Hays, MD Ipc- The Hospitalist Company 10540 Marty St #100 Overland Park, KS 66212

Nial Castle, DO Inpatient Consultants Of KS,

PA 10540 Marty Street / Suite 100 Overland Park, KS 66212 (913)660-1616

Elisabeth Cozad, DO Inpatient Consultants Of KS, PA 10540 Marty Street / Suite 100 Overland Park, KS 66212 (913)660-1616

Lawrence Dall, MD Inpatient Consultants Of KS, PA 10540 Marty Street / Suite 100 Overland Park, KS 66212 (913)660-1616

Galen Epp, MD Inpatient Consultants Of KS, PA 10540 Marty Street / Suite 100 Overland Park, KS 66212 (913)660-1616

Nelopher Hathiary, MD Inpatient Consultants Of KS, PA 10540 Marty Street / Suite 100 Overland Park, KS 66212 (913)660-1616

Ryan Hays, MD Inpatient Consultants Of KS, PA 10540 Marty Street / Suite 100 Overland Park, KS 66212 (913)660-1616

Paul Hura, MD Inpatient Consultants Of KS, PA 10540 Marty Street / Suite 100 Overland Park, KS 66212 (913)660-1616

Bidhan Kunwar, MD Inpatient Consultants Of KS, PA 10540 Marty Street / Suite 100 Overland Park, KS 66212 (913)660-1616 Peter Lebourveau, MD Inpatient Consultants Of KS, PA 10540 Marty Street / Suite 100 Overland Park, KS 66212 (913)660-1616

Sandip Naik, MD Inpatient Consultants Of KS, PA 10540 Marty Street / Suite 100 Overland Park, KS 66212 (913)660-1616

Aradhana Pandey, MD Inpatient Consultants Of KS, PA 10540 Marty Street / Suite 100 Overland Park, KS 66212 (913)660-1616

Olevia Pitts, MD Inpatient Consultants Of KS, PA 10540 Marty Street / Suite 100 Overland Park, KS 66212 (913)660-1616

Farhana Quratul Ain, MD Inpatient Consultants Of KS, PA 10540 Marty Street / Suite 100 Overland Park, KS 66212 (913)660-1616

Joe Ramsey, MD Inpatient Consultants Of KS, PA 10540 Marty Street / Suite 100 Overland Park, KS 66212 (913)660-1616

Kevin Ring, MD Inpatient Consultants Of KS, PA 10540 Marty Street / Suite 100 Overland Park, KS 66212 (913)660-1616

Reetu Singh, MD Inpatient Consultants Of KS, PA 10540 Marty Street / Suite 100 Overland Park, KS 66212 (913)660-1616

Cherrie Termulo, MD Inpatient Consultants Of KS, PA 10540 Marty Street / Suite 100 Overland Park, KS 66212 (913)660-1616

Dennis Termulo, MD Inpatient Consultants Of KS, PA 10540 Marty Street / Suite 100 Overland Park, KS 66212 (913)660-1616

Dan L Hancock Rockhill Pain Specialists 10561 Barkley St # 610 Overland Park, KS 66212 9137540641

Scott Eveloff

10590 Barkley St Overland Park, KS 66212 9134983003

Jeffrey Kaplan College Park Neurology Dept 10600 Mastin St Overland Park, KS 66212 9134380868

Mohamed Medhat, MD

10670 Riggs Overland Park, KS 66212 (816)309-8313

Frank A Mantz 6509 W 92nd St Overland Park, KS 66212 9133416157

Cheryl Morgan, Owner Therapy Concepts Health & Med 6801 W 107th St Overland Park, KS 66212 9138881197

Nancy Gardner, Office Manager Baucom Institute For Longevity 7010 W 107th St # 120 Overland Park, KS 66212 9133418605 Forrest H Kendall Health Partnership Clinic 7171 W 95th St # 100 Overland Park, KS 66212 9136482266

Namita Sahgal, MD Health Partnership Clinic 7171 W 95th Street / Suite 100 Overland Park, KS 66212 (913)648-2266

Stephanie Revels

8249 W 95th St # 108 Overland Park, KS 66212 9134519889

Tk Shiao, Owner Dr T K Llc 8600 W 95th St # 210 Overland Park, KS 66212 9136171383

Tisha Anyanike, MD Charles I. Davis, M.D., P.A. 8686 W 96th St # 112 Overland Park, KS 66212

Charles Davis Charles I. Davis, M.D., P.A. 8686 W 96th St # 112 Overland Park, KS 66212 9136488880

Charles Davis, MD Charles I. Davis, M.D., P.A. 8686 W 96th St # 112 Overland Park, KS 66212

Ned Hancock 8818 W 89th St Overland Park, KS 66212 9133818791

David Zamierowski, MD David S. Zamierowski, M.D. 8826 Santa Fe Drive / Suite 214 Overland Park, KS 66212 (913)652-0100

Richard J Bono 9200 Glenwood St Overland Park, KS 66212 9137062294

A Parelman, Principal A Robert Parelman 9200 Robinson St Overland Park, KS 66212 9136485449

Betsie Czeschin, Principal Geoff Hetley Attorney 9401 W 87th St Overland Park, KS 66212 9133845995

K Rajanna 9900 Metcalf Ave Overland Park, KS 66212 9133816844

F. Bichlmeier, MD 9971 Hemlock Overland Park, KS 66212 (913)642-1914

Stephanie Fridley, Office Manager College Park Family Care Ctr 10100 W 119th St # 150 Overland Park, KS 66213 9137540061

Carolyn Warren, Office Manager Warren Retina Assoc 10100 W 119th St # 260 Overland Park, KS 66213 9133396970

Keith Warren, MD Warren Retina Associates, PA 10100 W 119th Street / Suite 260 Overland Park, KS 66213 (913)339-6970

Richard S Hart 11100 W 119th Ter Overland Park, KS 66213 9136818810

Milan Slavik 11108 W 122nd Ter Overland Park, KS 66213 9138979593

Curtis P Schworm 11129 W 121st St Overland Park, KS 66213 9138974150

Cynthia K Drake 11364 W 121st Ter Overland Park, KS 66213 9138974312

Norman G Marvin

11930 Perry St Overland Park, KS 66213 9136819797

C E Stevenson 12210 Caenen Dr Overland Park, KS 66213 9138975494

Scott A Hollrah E R Physicians South PA 12300 Metcalf Ave Overland Park, KS 66213 9136762214

Betty Crome, Office Manager Hip & Knee Ctr 12300 Metcalf Ave Overland Park, KS 66213 9133177113

John R Dobson lii St Lukes Pathology Assoc 12300 Metcalf Ave Overland Park, KS 66213 9133277488

Lester Richardson 12300 Metcalf Ave Overland Park, KS 66213 9133177485

Joseph H Brewer 12300 Metcalf Ave # 325 Overland Park, KS 66213 9136961900

Jerilyn Hart Specialists In Cancer Care 12300 Metcalf Ave # 580 Overland Park, KS 66213 8169323300

Linda Young, Office Manager Kansas City Urology Care 12330 Metcalf Ave # 200 Overland Park, KS 66213 8165311234

Mary Orem, Office Manager Neurological Consultants Of KC 12330 Metcalf Ave # 200 Overland Park, KS 66213 9133384421

Christine M Boutwell Stroke Center-Outpatient 12330 Metcalf Ave # 200 Overland Park, KS 66213 8165314080 Becky Merys, Office Manager Plaza Gastroenterology Assoc 12330 Metcalf Ave # 260 Overland Park, KS 66213 9134919100

Kevin A Bybee Cardiovascular Consultants 12330 Metcalf Ave # 280 Overland Park, KS 66213 8169311883

M H Zink Cardiovascular Consultants Inc 12330 Metcalf Ave # 280 Overland Park, KS 66213 9134911000

Timothy M M Bateman

12330 Metcalf Ave # 280 Overland Park, KS 66213 9134911883

Charlaine Milliken, Office Manager Contemporary Women's Ctr 12330 Metcalf Ave # 330 Overland Park, KS 66213 9133452322

Dixie Bollinger, Office Manager St Luke's South Primary Care 12330 Metcalf Ave # 400 Overland Park, KS 66213 9133177990

Lynn H Roh Ent Associates 12330 Metcalf Ave # 550 Overland Park, KS 66213 8169428178

Jay A Dunfield Ent Associates-Greater KS City 12330 Metcalf Ave # 550 Overland Park, KS 66213 9136476690

Vaneata Dowell, Office Manager Rheumatology Consultants 12330 Metcalf Ave # 570 Overland Park, KS 66213 9136619990

Keenan Berghoff

St Lukes Hospital South 12330 Metcalf Ave # 580 Overland Park, KS 66213 8169322836

Wendell Clarkston, MD St. Luke's Gi Specialists 12330 Metcalf Ave #260 Overland Park, KS 66213

Susan Lee, MD Saint Luke's South Primary Care - Southridge 12330 Metcalf Avenue / Suite 400 Overland Park, KS 66213 (913)317-7990

Michael Munger, MD Saint Luke's South Primary Care - Southridge 12330 Metcalf Avenue / Suite 400 Overland Park, KS 66213 (913)317-7990

Christopher Koenig, MD Rheumatology Consultants, Chartered 12330 Metcalf, Ste. 570 Overland Park, KS 66213

Anne Bray, MD Pediatric Care Specialists, PA 12541 Foster / Suite 260 Overland Park, KS 66213 (913)906-0900

Carolyn Davis, MD Pediatric Care Specialists, PA 12541 Foster / Suite 260 Overland Park, KS 66213 (913)906-0900

Harvey Grossman, MD Pediatric Care Specialists, PA 12541 Foster / Suite 260 Overland Park, KS 66213 (913)906-0900

Janice Martin, MD Pediatric Care Specialists, PA 12541 Foster / Suite 260 Overland Park, KS 66213 (913)906-0900

Robert Schloegel, MD Pediatric Care Specialists, PA 12541 Foster / Suite 260 Overland Park, KS 66213 (913)906-0900 Claire White (Sheinker), MD Pediatric Care Specialists, PA 12541 Foster / Suite 260 Overland Park, KS 66213 (913)906-0900

Jason Wichman, MD Pediatric Care Specialists, PA 12541 Foster / Suite 260 Overland Park, KS 66213 (913)906-0900

Sue Hook, Office Manager Pediatric Care Specialist 12541 Foster St # 260 Overland Park, KS 66213 9139060900

Judy Gibson, Office Manager St Luke's Medical Group 12541 Foster St # 300 Overland Park, KS 66213 9133173200

Joseph Camarata, Owner Aesthetic Surgical Arts 12541 Foster St # 330 Overland Park, KS 66213 9138517447

Robert Sugar, MD 12541 Foster Street / Suite 240 Overland Park, KS 66213 (913)339-6551

Patricia M Miller 12542 Wedd St Overland Park, KS 66213 9136853495

Stephanie A Miske 12880 Metcalf Ave Overland Park, KS 66213 9139016200

Rebecca N Gaughan 12906 Goddard Ave Overland Park, KS 66213 9138970260

Karen Cho 13228 W 132nd St Overland Park, KS 66213 9136858919

Charlotte Evanson, Office Manager Stiles Eyecare Excellence 7200 W 129th St Overland Park, KS 66213 9138979299

Ann Israel, Manager Kansas City Foot Specialists 7230 W 129th St Overland Park, KS 66213 9133384440

Michael Blum, DO Pediatric Partners, PA 7301 W. 133rd Street / Suite 102 Overland Park, KS 66213 (913)888-4567

Jennifer Mellick, MD Pediatric Partners, PA 7301 W. 133rd Street / Suite 102 Overland Park, KS 66213 (913)888-4567

Susan Ratliff, MD Pediatric Partners, PA 7301 W. 133rd Street / Suite 102 Overland Park, KS 66213 (913)888-4567

Kristen Stuppy, MD Pediatric Partners, PA 7301 W. 133rd Street / Suite 102 Overland Park, KS 66213 (913)888-4567

Frank Ditirro 7311 W 132nd St # 200 Overland Park, KS 66213 8163520537

Linda Klindt, Office Manager Family Health Group Chartered 7381 W 133rd St # 100 Overland Park, KS 66213 9134911616

Richard Anderson, Owner Anderson & Sewalson Invstmnt 7400 W 130th St # 230 Overland Park, KS 66213 9134025118

Lawrence D Riffel 10600 Barton St Overland Park, KS 66214 9135410356

Bruce E Hodges, President

Bruce E Hodges MD PA 10640 W 87th St Overland Park, KS 66214 9138880777

Francisco Garcia-Ferrer, MD Francisco Garcia-Ferrer, MD 10640 West 87th Street Overland Park, KS 66214 (913)888-0780

Arnold M Chonko 11600 W 100th St Overland Park, KS 66214 9138886581

Nicholas Michalski 11644 W 75th St # 300 Overland Park, KS 66214 9139624004

Nicholas Michalski, MD 11644 West 75th / Suite 3 Overland Park, KS 66214 (913)962-4004

Bhola P Kashyap 7636 Reeder St Overland Park, KS 66214 9132688994

Edward Stevens, President Felton International 8210 Marshall Dr Overland Park, KS 66214 9135991590

John Hunter, Office Manager Mid America Neuroscience Inst 8550 Marshall Dr # 100 Overland Park, KS 66214 9138941500

Sandra Mc Collum, Manager Encompass Medical Group 8550 Marshall Dr # 200 Overland Park, KS 66214 9134952000

Paula Nauer, MD Encompass Medical Group 8550 Marshall Drive / Suite 220 Overland Park, KS 66214 (913)495-2000

Rebecca R Miles

8629 Bluejacket St Overland Park, KS 66214 9136430222 Gary Baker, MD Cosmetic And Reconstructive Surg 8787 Ballentine / Suite 2800 Overland Park, KS 66214 (913)599-5009

Marguerite French Hca Midwest Education 8787 Ballentine St Overland Park, KS 66214 9135991856

M Devonne French 8787 Ballentine St # 1200 Overland Park, KS 66214 9133399933

Robert T Gibbons Jr 8800 Ballentine St Overland Park, KS 66214 9138940384

George D Dixon Alliance Radiology PA 9212 Nieman Rd Overland Park, KS 66214 9135996777

Tony Hash, Director Neonatal Product Group Inc 9243 Cody St Overland Park, KS 66214 9139486290

Kelly Barikmo, MD The Women's Healthcare Group 10550 Quivira / Suite 410 Lenexa, KS 66215 (913)541-0990

Emily Bauer Holthus, MD The Women's Healthcare Group 10550 Quivira / Suite 410 Lenexa, KS 66215 (913)541-0990

Margaret Estrin, MD The Women's Healthcare Group 10550 Quivira / Suite 410 Lenexa, KS 66215 (913)541-0990

Timothy Martin, MD
The Women's Healthcare
Group
10550 Quivira / Suite 410

Lenexa, KS 66215 (913)541-0990

Robert Moulton, DO The Women's Healthcare Group 10550 Quivira / Suite 410 Lenexa, KS 66215 (913)541-0990

Michael Proffitt, MD The Women's Healthcare Group 10550 Quivira / Suite 410 Lenexa, KS 66215 (913)541-0990

Kimberly Schlichter, MD The Women's Healthcare Group 10550 Quivira / Suite 410 Lenexa, KS 66215 (913)541-0990

M. Stone, MD The Women's Healthcare Group 10550 Quivira / Suite 410 Lenexa, KS 66215 (913)541-0990

Courtney Younglove, MD The Women's Healthcare Group 10550 Quivira / Suite 410 Lenexa, KS 66215 (913)541-0990

Bradley Davis, MD Urologic Surgery Associates, P.A. 10550 Quivira Road #105 Lenexa, KS 66215

W. Todd Johnson, MD Urologic Surgery Associates, P.A. 10550 Quivira Road #105 Lenexa, KS 66215

Errick Arroyo, MD Kansas City Women's Clinic 10600 Quivira / 3rd Floor Lenexa, KS 66215 (913)894-8500

Renee Belieu, MD Kansas City Women's Clinic 10600 Quivira / 3rd Floor Lenexa, KS 66215 (913)894-8500 Henry Bishop, MD Kansas City Women's Clinic 10600 Quivira / 3rd Floor Lenexa, KS 66215 (913)894-8500

Joseph Heit, MD Kansas City Women's Clinic 10600 Quivira / 3rd Floor Lenexa, KS 66215 (913)894-8500

Emily Minderman, MD Kansas City Women's Clinic 10600 Quivira / 3rd Floor Lenexa, KS 66215 (913)894-8500

Crystal Newby, MD Kansas City Women's Clinic 10600 Quivira / 3rd Floor Lenexa, KS 66215 (913)894-8500

Parul Nguyen, MD Kansas City Women's Clinic 10600 Quivira / 3rd Floor Lenexa, KS 66215 (913)894-8500

Meghan Nichols, MD Kansas City Women's Clinic 10600 Quivira / 3rd Floor Lenexa, KS 66215 (913)894-8500

Margaret Smith, MD Kansas City Women's Clinic 10600 Quivira / 3rd Floor Lenexa, KS 66215 (913)894-8500

Sandra Stites, MD Kansas City Women's Clinic 10600 Quivira / 3rd Floor Lenexa, KS 66215 (913)894-8500

Marty Thomas, MD Kansas City Women's Clinic 10600 Quivira / 3rd Floor Lenexa, KS 66215 (913)894-8500

Rhonda Wright, MD Kansas City Women's Clinic 10600 Quivira / 3rd Floor Lenexa, KS 66215 (913)894-8500

Liliane Baraban, MD

Pediatric Professional Association 10600 Quivira / Suite 210 Lenexa, KS 66215 (913)541-3300

Lynn Beck, MD Pediatric Professional Association 10600 Quivira / Suite 210 Lenexa, KS 66215 (913)541-3300

Barry Broeckelman, MD Pediatric Professional Association 10600 Quivira / Suite 210 Lenexa, KS 66215 (913)541-3300

Delsie Filardi, MD Pediatric Professional Association 10600 Quivira / Suite 210 Lenexa, KS 66215 (913)541-3300

Mary Jo Flint, MD Pediatric Professional Association 10600 Quivira / Suite 210 Lenexa, KS 66215 (913)541-3300

Thomas Heaphy, Jr., MD Pediatric Professional Association 10600 Quivira / Suite 210 Lenexa, KS 66215 (913)541-3300

Mark Mccune, MD Kansas City Dermatology, PA 10600 Quivira / Suite 430 Lenexa, KS 66215 (913)541-3230

Louis Badeen, MD Heart Of America Eye Care, P.A. 10600 Quivira Road / Suite 460 Lenexa, KS 66215 (913)492-0021

Jing Ye-Hu, MD Children's Clinic 10600 Quivira Road / Suite 470 Lenexa, KS 66215 (913)888-5198 Stephen Rosenberg, DO Rehab Consultants, PA 12200 W 106th Street / Suite 400 Lenexa, KS 66215 (913)424-9670

Lynda Brumley, MD Shawnee Mission Geriatric Center 9000 Park Street / Suite 100 Lenexa, KS 66215 (913)632-9890

Gregory O'donnell, MD Shawnee Mission Geriatric Center 9000 Park Street / Suite 100 Lenexa, KS 66215 (913)632-9890

Denise Zwahlen, MD Shawnee Mission Geriatric Center 9000 Park Street / Suite 100 Lenexa, KS 66215 (913)632-9890

Cira Garcia-Ferrer, MD Corporatecare Lenexa 9040 Quivira Road Lenexa, KS 66215 (913)492-9675

Trenton Knewtson, DO Corporatecare Lenexa 9040 Quivira Road Lenexa, KS 66215 (913)492-9675

Matthew Almaguer, MD Shawnee Mission Urgent Care 9040 Quivira Road Lenexa, KS 66215 (913)888-1151

Craig Brown, MD Shawnee Mission Urgent Care 9040 Quivira Road Lenexa, KS 66215 (913)888-1151

Kamille Merz, MD Shawnee Mission Urgent Care 9040 Quivira Road Lenexa, KS 66215 (913)888-1151 Gary Parkhurst, MD Shawnee Mission Urgent Care 9040 Quivira Road Lenexa, KS 66215 (913)888-1151

Halla Moussa, MD Family Practice Associates 6345 Long Shawnee, KS 66216 (913)631-6400

Maria Palmeri, MD Family Practice Associates 6345 Long Shawnee, KS 66216 (913)631-6400

V. Palmeri, MD Family Practice Associates 6345 Long Shawnee, KS 66216 (913)631-6400

Fadi Tamer, MD Family Practice Associates 6345 Long Shawnee, KS 66216 (913)631-6400

Paresh Patel, MD Midwest Medical Group 16623 Midland Drive Shawnee, KS 66217 (913)962-6600

Pravinchandra Patel, MD Midwest Medical Group 16623 Midland Drive Shawnee, KS 66217 (913)962-6600

David Edalati, MD Midwest Medical Group, Llc 16623 Midland Drive Shawnee, KS 66217 (913)912-3757

Charles Pattison, MD West Glen Gastrointestinal Assoc 7230 Renner Road Shawnee, KS 66217 (913)962-2122

Alka Hudson, MD Westglen Gi Consultants PA 7230 Renner Road Shawnee, KS 66217 (913)962-2122 Mark Molos, MD Westglen Gi Consultants PA 7230 Renner Road Shawnee, KS 66217 (913)962-2122

Scott Propeck, MD Westglen Gi Consultants PA 7230 Renner Road Shawnee, KS 66217 (913)962-2122

Brian Smith, MD Westglen Gi Consultants PA 7230 Renner Road Shawnee, KS 66217 (913)962-2122

Huda Alani, MD Ku Medwest 7405 Renner Road Shawnee, KS 66217 (913)588-8400

James Allen, MD Ku Medwest 7405 Renner Road Shawnee, KS 66217 (913)588-8400

Paul Brown, MD Ku Medwest 7405 Renner Road Shawnee, KS 66217 (913)588-8400

Anne Jones, MD Ku Medwest 7405 Renner Road Shawnee, KS 66217 (913)588-8400

Rozina Mohiuddin, MD Ku Medwest 7405 Renner Road Shawnee, KS 66217 (913)588-8400

Danielle Stebbins, MD Ku Medwest 7405 Renner Road Shawnee, KS 66217 (913)588-8400

Pamela Weinhold, MD Ku Medwest 7405 Renner Road Shawnee, KS 66217 (913)588-8400

William Hendricks, MD

Sm Primary Care - Lenexa 8700 Bourgade / Suite 2 Lenexa, KS 66219 (913)676-8400

Rebecca Ruble, MD Sm Primary Care - Lenexa 8700 Bourgade / Suite 2 Lenexa, KS 66219 (913)676-8400

Jennifer Schultz, MD Sm Primary Care - Lenexa 8700 Bourgade / Suite 2 Lenexa, KS 66219 (913)676-8400

F E Bustillo 21046 W 89th Ter Shawnee Mission, KS 66220 9137640340

Michael Sedlacek 21709 W 99th St Shawnee Mission, KS 66220 9137646122

Robert Shea, Owner Global Medical Direct 8714 Deer Run St Shawnee Mission, KS 66220 9134221666

Bryan Burns, MD Pure Health Medical Centers 11400 W. 135th Street Overland Park, KS 66221

John R Dobson 14722 Slater St Overland Park, KS 66221 9136851278

Alisa Cahill, MD Antioch Family Care 8708 West 135 Street Overland Park, KS 66221

John Greenwood, MD Antioch Family Care 8708 West 135 Street Overland Park, KS 66221

David Riley, MD Antioch Family Care 8708 West 135 Street Overland Park, KS 66221

Robert Meegan 8809 W 142nd St Overland Park, KS 66221 9138977745 Edwin Cortez, MD Cortez Facial Plastic Surgery 14241 Metcalf Overland Park, KS 66223 (913)451-7970

Timothy Cavanaugh, MD 6200 W 135th Street / Suite 300 Overland Park, KS 66223 (913)897-9200

David Ramirez, MD Stanley Park Family Medicine 8631 West 150th St #101 Overland Park, KS 66223

Kemal Sagduyu, MD Sagduyu Healing Center 8631 West 150th Street Overland Park, KS 66223 (913)322-6606

Richard Bene, MD Monarch Plastic Surgery 4801 West 135th Street Overland Park, KS 66224 (913)663-3838

Jeffrey Dillow, MD Monarch Plastic Surgery 4801 West 135th Street Overland Park, KS 66224 (913)663-3838

Keith Hodge, MD Monarch Plastic Surgery 4801 West 135th Street Overland Park, KS 66224 (913)663-3838

Paul Leahy, MD Monarch Plastic Surgery 4801 West 135th Street Overland Park, KS 66224 (913)663-3838

Regina Nouhan, MD Monarch Plastic Surgery 4801 West 135th Street Overland Park, KS 66224 (913)663-3838

J. Patrick Berrigan, MD Emergency Medicine Care, L.L.C. P. O. Box 25010 Overland Park, KS 66225

David Biller, MD Emergency Medicine Care, L.L.C. P. O. Box 25010 Overland Park, KS 66225

Michael Dawdy, MD Emergency Medicine Care, L.L.C. P. O. Box 25010 Overland Park, KS 66225

Jesmin Ehlers, MD Emergency Medicine Care, L.L.C. P. O. Box 25010 Overland Park, KS 66225

Stephanee Evers, MD Emergency Medicine Care, L.L.C. P. O. Box 25010 Overland Park, KS 66225

Stuart Gaynes, MD Emergency Medicine Care, L.L.C. P. O. Box 25010 Overland Park, KS 66225

Kevin Gould, MD Emergency Medicine Care, L.L.C. P. O. Box 25010 Overland Park, KS 66225

Daniel Harpt, MD Emergency Medicine Care, L.L.C. P. O. Box 25010 Overland Park, KS 66225

Ronald Karlin, MD Emergency Medicine Care, L.L.C. P. O. Box 25010 Overland Park, KS 66225

Scott Pauls, MD Emergency Medicine Care, L.L.C. P. O. Box 25010 Overland Park, KS 66225

Michael Rasmussen, MD Emergency Medicine Care, L.L.C. P. O. Box 25010 Overland Park, KS 66225

Michael Reilly, MD Emergency Medicine Care, L.L.C. P. O. Box 25010 Overland Park, KS 66225

Kirk Roberts, MD Emergency Medicine Care, L.L.C. P. O. Box 25010 Overland Park, KS 66225

Jacob Ruthstrom, MD Emergency Medicine Care, L.L.C. P. O. Box 25010 Overland Park, KS 66225

Joel Schroeder, MD Emergency Medicine Care, L.L.C. P. O. Box 25010 Overland Park, KS 66225

Shawn Stanley, MD Emergency Medicine Care, L.L.C. P. O. Box 25010 Overland Park, KS 66225

Bharat Sutariya, MD Emergency Medicine Care, L.L.C. P. O. Box 25010 Overland Park, KS 66225

Awni A Gayed Po Box 26444 Overland Park, KS 66225 9136858387

Aaron Florkowski, MD Sharper Vision 23401 Prairie Star Parkway / Suite 225 Overland Park, KS 66226 (913)787-6724

Clifford Johnson, MD Sm Primary Care - Shawnee Crossings 6815 Hilltop Road, Suite 100 Overland Park, KS 66226 (913)422-2020

Philip Martin, MD Sm Primary Care - Shawnee Crossings 6815 Hilltop Road, Suite 100 Overland Park, KS 66226 (913)422-2020

Steven Rettinger, MD Sm Primary Care - Shawnee Crossings 6815 Hilltop Road, Suite 100 Overland Park, KS 66226 (913)422-2020

Van Thanh Tran, DO Sm Primary Care - Shawnee Crossings 6815 Hilltop Road, Suite 100 Overland Park, KS 66226 (913)422-2020

Chad Winters, DO Sm Primary Care - Shawnee Crossings 6815 Hilltop Road, Suite 100 Overland Park, KS 66226 (913)422-2020

Achal Desai, MD Nephrology Associates MD, PA 6850 Hilltop Road / Suite 100 Overland Park, KS 66226 (913)441-5757

Michael Lambert, MD Nephrology Associates MD, PA 6850 Hilltop Road / Suite 100 Overland Park, KS 66226 (913)441-5757

Charles Brooks, MD Westglen Gi Consultants, PA 6850 Hilltop Road / Suite 170 Overland Park, KS 66226 (913)248-8008

Ervin Eaker, MD Westglen Gi Consultants, PA 6850 Hilltop Road / Suite 170 Overland Park, KS 66226 (913)248-8008

Maribeth Orr, DO

Prairie Star Medical Building / 6815 Hilltop Road, Suite 100 Overland Park, KS 66226 (913)422-2020

Anna Slattery, DO Heartland Primary Care 23401 Prairie Star Parkway Lenexa, KS 66227 (913)299-3700

Theodore Felts, MD Sm Wound Ctr At Prairie Star 23401 Prairie Star Parkway / Suite 120 Lenexa, KS 66227 (913)676-8600 Son Nguyen, MD Kansas City Urology Care, P.A. 23401 Prairie Star Parkway / Suite 220 Lenexa, KS 66227 (913)334-9003

Sandra Archer, MD Sm Primary Care - Prairie Star 23401 Prairie Star Parkway / Suite 245 Lenexa, KS 66227 (913)676-8630

Christopher Ehly, MD Sm Primary Care - Prairie Star 23401 Prairie Star Parkway / Suite 245 Lenexa, KS 66227 (913)676-8630

Gerald Hamilton, MD K.C. Bariatric, Llc 23401 Prairie Star Parkway / Suite 300 Lenexa, KS 66227 (913)677-6319

Stanley Hoehn, MD K.C. Bariatric, Llc 23401 Prairie Star Parkway / Suite 300 Lenexa, KS 66227 (913)677-6319

Christopher Kowalski, MD K.C. Bariatric, Llc 23401 Prairie Star Parkway / Suite 300 Lenexa, KS 66227 (913)677-6319

Prem Parmar, MD Kansas City Sports Medicine 23401 Prairie Star Pway #225 Lenexa, KS 66227

Aaron Florkowski, MD Sharper Vision P.A. 23401 Prairie Star Pway #225 Lenexa, KS 66227

Jerrie Lynn Kind, Exec Director American Society For Pain Mgmt Po Box 15473 Lenexa, KS 66285 9138954606

Sheldon Fleishman Sheldon Fleishman Dpm 10701 Nall Ave # 120 Leawood, KS 66211 9133815515

Physicians Assistants

Christina J Kelly 830 E Main St Gardner, KS 66030 9133906666

Kenneth D Kinnan 8575 W 110th St # 302 Overland Park, KS 66210 9134994300

Psychologists

W A Moffitt, Owner Professional Association 109 W Poplar St Olathe, KS 66061 9133933828

Julia A Ahrens 1125 W Spruce St Olathe, KS 66061 9137822100

Rosemary Corbin 21350 W 153rd St Olathe, KS 66061 9133222400

Gerald K Gentry 302 E Park St Olathe, KS 66061 8163743838

Todd A Bowman 2030 E College Way # 231 Olathe, KS 66062 9139713735

Marla Luke 401 S Clairborne Rd # 207 Olathe, KS 66062 9133931188

Jane L Tippet 480 S Rogers Rd Olathe, KS 66062 9133243682

Edward P Neufeld 511 N Mur Len Rd # A Olathe, KS 66062 9137641194

Lawrence P Lehman, Principal Counseling Office Inc 601 N Mur Len Rd # 6 Olathe, KS 66062 9133908719

Mark Steiner, Owner Mark Steiner LSCSW 601 N Mur Len Rd # 6 Olathe, KS 66062 9133900034

Jodi Mason Mason Eisenhauer Jodi LCP 6811 Shawnee Mission Pkwy #102 Mission, KS 66202 9139613486

Bruce Liese, Principal Kansas City Ctr For Cognitive 5225 W 75th St # 100 Prairie Village, KS 66207 9133413444

Pilar Jacobson, Owner 10925 Antioch Rd # 103 Overland Park, KS 66210 9136631763

J Lawrence Nieters 10925 Antioch Rd # 103 Overland Park, KS 66210 9134696069

Priscilla Wallingford, Owner Priscilla Wallingford Phd Lc 11011 King St # 240 Overland Park, KS 66210 9133451905

John V Spridigliozzi Psychological Resources Inc 11791 W 112th St Overland Park, KS 66210 9136633321

J Stephen Hazel Responsive Centers-Psychology 7501 College Blvd # 250 Overland Park, KS 66210 9134518550

Allan Schmidt, Owner Corporate Consulting Group 8400 W 110th St # 230 Overland Park, KS 66210 9139069037

Darrell Miller 8400 W 110th St # 410 Overland Park, KS 66210 9134913460

Wendy S Eaves 8575 W 110th St Overland Park, KS 66210 9134994302

Keith Kobes, Exec Director Christian Psychological Svc 8575 W 110th St # 218 Overland Park, KS 66210 9133450033

Neal Deutch, Owner Deutch & Assoc 8575 W 110th St # 326 Overland Park, KS 66210 9133452727

Fred L Mayfield 10965 Granada Ln Leawood, KS 66211 9134914788

Tracy Ochester, Owner Ochester Psychological Svc 11100 Ash St # 202 Leawood, KS 66211 9133175566

Tish Holub Taylor, Owner Tish Holub Taylor Lc 11100 Ash St # 202 Leawood, KS 66211 9137384177

Gerald H Vandenberg 4601 College Blvd # 270 Leawood, KS 66211 9134914343

Julie Richardson 4707 College Blvd Leawood, KS 66211 9134694242

Leonard M Little 5401 College Blvd # 205 Leawood, KS 66211 9133396838

Mark Barone, Exec Director Aba Adoptions 10500 Barkley St # 216 Overland Park, KS 66212 9133833337 Bernard J Sullivan 10540 Marty St # 155 Overland Park, KS 66212 9134512843

Caroline E Danda 10540 Marty St # 200 Overland Park, KS 66212 9136498820

Shelly Bartel 10551 Barkley St # 117 Overland Park, KS 66212 9136961400

Patricia S Rebeck 10590 Barkley St # 200 Overland Park, KS 66212 9133811144

Paul Malloy 7180 W 107th St # 15 Overland Park, KS 66212 9133236560

Teri Sullivan 7180 W 107th St # 20 Overland Park, KS 66212 9133415700

Mary Ellen Culver Mary Ellen Culver 7180 W 107th St # 21 Overland Park, KS 66212 9133851131

Richard L Benson 8826 Santa Fe Dr # 170 Overland Park, KS 66212 9134382100

Dennis R Schemmel 11018 W 126th Ter Overland Park, KS 66213 9138975241

Brennen Gary, Manager Trusted Life Care 12850 Metcalf Ave Overland Park, KS 66213 9133930469

Brennen Garry, Manager Total Sleep Holdings 12850 Metcalf Ave # 210 Overland Park, KS 66213 9133930466

Pilar Jacobson 7381 W 133rd St # 203 Overland Park, KS 66213 9136631763

Bruce Cappo, Owner Clinical Associates 8629 Bluejacket St # 100 Overland Park, KS 66214 9136773553

Karyn B Perry Po Box 27021 Overland Park, KS 66225 9136631502

Senior Care

Terry Brown, Administrator Medical Lodges Of Gardner 223 Bedford St Gardner, KS 66030 9138566520

Angela Hullinger, Administrator Meadowbrook Rehabilitation 427 W Main St Gardner, KS 66030 9138568747

Dee Kudrna, Manager Vintage Park At Gardner Llc 869 S Juniper Ter Gardner, KS 66030 9138567643

Charles Nigro, Administrator County Of Johnson 11875 S Sunset Dr # 100 Olathe, KS 66061 9138948383

Kim Doty, Administrator Johnson County Nursing Ctr 11875 S Sunset Dr # 100 Olathe, KS 66061 9134778227

Brooke Dankenbring, Administrator Royal Terrace Nursing & Rehab 201 E Flaming Rd Olathe, KS 66061 9138292273

Bryan Pippitt, Administrator Good Samaritan Ctr 20705 W 151st St Olathe, KS 66061 9137821372

Rachel Storme, Administrator

Hoeger House 20911 W 153rd St Olathe, KS 66061 9133972900

Erin Stucky, President Kvc Behavioral Healthcare KS 21350 W 153rd St Olathe, KS 66061 9133224900

Terry Parker, Manager College Way Village Senior 1429 E College Way Olathe, KS 66062 9137827047

Randy Sutterfield, Exec Director Golden Living Ctr 251 E Wilson St Spring Hill, KS 66083 9135923100

Jenna Humpfrey, Owner Gables At Overland Park 11701 Nieman Rd Overland Park, KS 66210 9133452200

Katie Allen, Administrator Delmar Gardens-Overland Park 12100 W 109th St Overland Park, KS 66210 9134694210

Karen Leverich, Administrator Indian Meadows Healthcare Ctr 6505 W 103rd St Overland Park, KS 66212 9136495110

Randy Sutterfield, Administrator Indian Creek Nursing Ctr 6515 W 103rd St Overland Park, KS 66212 9136425545

Linda Kemp, Manager Overland Towers Apartments 8580 Farley St # 100 Overland Park, KS 66212 9133413113

Cindy Kramer, Administrator Da Vita Inc 10453 W 84th Ter Overland Park, KS 66214 9134922044

Debbie Biehl, Exec Director Garden Terrace 7541 Switzer St Overland Park, KS 66214 9136312273

Samantha Montgomery, Exec Director Sunrise Of Overland Park 12500 W 135th St Overland Park, KS 66221 9136853340

V. Detail Exhibits

[SMMC community Health Needs Assessment]

Patient Origin & AHS Access to Care Data

[SMMC Community Health Needs Assessment]



Shawnee Mission Medical Center - KS

OP TOT223E - 2009 Annual Hospital - 170104

Total Outpatient Visits and Market Share by Revenue Category and Patient County Code

| | | | | | | | | | | | | | | | All |
|---------|--|---|---|---|--|--|--|---|---|---|---|--|---|--|--|
| Total | 20091 | | 20209 | | 29095 | | 20103 | | 29047 | | 29037 | | 20121 | _ | Other |
| Visits | Visits | % | Visits | % | Visits | % | Visits | % | Visits | % | Visits | % | Visits | % | Visit |
| 42,806 | 29,434 | 28.6 | 8,893 | 12.7 | 1,628 | 0.5 | 548 | 2.6 | 292 | 0.3 | 150 | 0.4 | 178 | 7.7 | 1,683 |
| 15,906 | 8,679 | 28.6 | 2,373 | 24.9 | 1,401 | 1.9 | 741 | 10.4 | 386 | 1.2 | 262 | 2.8 | 227 | 21.2 | 1,837 |
| 2,409 | 1,605 | 19.8 | 457 | 11.9 | 104 | 0.6 | 48 | 2.1 | 29 | 0.3 | 22 | 0.9 | 9 | 3.3 | 135 |
| 35,872 | 24,976 | 29.6 | 5,715 | 14.8 | 1,711 | 0.9 | 880 | 4.9 | 312 | 0.6 | 293 | 1.0 | 243 | 11.9 | 1,742 |
| 185 | 127 | 31.9 | 25 | 11.9 | 10 | 1.3 | 3 | 3.2 | 1 | 0.7 | 6 | 3.9 | 4 | 21.1 | 9 |
| 1,410 | 945 | 17.7 | 241 | 8.3 | 58 | 0.6 | 44 | 3.1 | 13 | 0.3 | 18 | 1.0 | 15 | 8.4 | 76 |
| 11,791 | 8,141 | 27.3 | 2,079 | 16.0 | 518 | 0.8 | 290 | 5.0 | 82 | 0.3 | 89 | 0.9 | 86 | 11.3 | 506 |
| 15,298 | 11,815 | 34.4 | 1,662 | 26.2 | 594 | 1.4 | 345 | 7.5 | 94 | 0.9 | 96 | 1.3 | 140 | 21.0 | 552 |
| 10,228 | 6,928 | 29.0 | 1,730 | 22.3 | 582 | 1.2 | 229 | 5.5 | 115 | 0.9 | 88 | 1.4 | 84 | 15.6 | 472 |
| 4,953 | 3,540 | 27.8 | 626 | 20.3 | 246 | 1.4 | 142 | 8.5 | 59 | 0.8 | 49 | 1.2 | 56 | 14.1 | 235 |
| 3 | | | 1 | 0.1 | | | | | | | | | 1 | 0.8 | 1 |
| 3,958 | 2,679 | 40.9 | 782 | 19.4 | 157 | 1.1 | 81 | 4.1 | 32 | 0.9 | 29 | 1.3 | 17 | 12.6 | 181 |
| 703 | 317 | 24.4 | 114 | 15.4 | 41 | 1.5 | 112 | 33.2 | 15 | 1.4 | 9 | 2.1 | 3 | 7.7 | 92 |
| 824 | 609 | 17.7 | 117 | 6.1 | 42 | 0.8 | 13 | 2.2 | 4 | 0.2 | 9 | 0.8 | 2 | 2.2 | 28 |
| 856 | 623 | 16.7 | 119 | 8.4 | 51 | 0.9 | 13 | 4.9 | 7 | 0.2 | 8 | 1.3 | 3 | 3.7 | 32 |
| 1,170 | 683 | 37.8 | 159 | 17.1 | 127 | 4.7 | 26 | 9.2 | 62 | 6.3 | 31 | 8.9 | 8 | 13.8 | 74 |
| 3,790 | 2,492 | 21.3 | 406 | 13.6 | 306 | 1.1 | 149 | 8.0 | 72 | 0.8 | 59 | 1.4 | 49 | 18.1 | 257 |
| 697 | 553 | 35.8 | 113 | 10.4 | 11 | 0.5 | 16 | 5.3 | | | | | | | 4 |
| 2,218 | 1,357 | 34.4 | 513 | 12.1 | 92 | 0.6 | 53 | 5.9 | 32 | 0.7 | 24 | 0.8 | 14 | 16.1 | 133 |
| 8,045 | 5,285 | 21.5 | 1,362 | 12.0 | 445 | 0.8 | 194 | 4.0 | 116 | 0.6 | 83 | 0.9 | 50 | 7.3 | 510 |
| 458 | 281 | 8.1 | 72 | 4.8 | 23 | 0.4 | 15 | 1.8 | 3 | 0.1 | 3 | 0.3 | 3 | 2.1 | 58 |
| 1,126 | 654 | 26.9 | 152 | 20.5 | 125 | 3.6 | 26 | 6.1 | 60 | 4.3 | 29 | 4.1 | 7 | 15.6 | 73 |
| 3,675 | 2,278 | 68.2 | 477 | 66.7 | 381 | 1.2 | 44 | 31.2 | 100 | 5.4 | 31 | 6.0 | 42 | 72.4 | 322 |
| 10,655 | 8,591 | 49.6 | 1,090 | 22.2 | 419 | 2.2 | 128 | 8.9 | 80 | 1.1 | 43 | 1.6 | 49 | 22.3 | 255 |
| 2,785 | 2,084 | 38.3 | 257 | 15.0 | 185 | 3.0 | 56 | 8.7 | 33 | 1.3 | 18 | 2.9 | 26 | 29.9 | 126 |
| 1,742 | 1,323 | 36.4 | 122 | 16.5 | 128 | 3.4 | 36 | 8.2 | 20 | 1.8 | 13 | 2.6 | 28 | 39.4 | 72 |
| 17 | 9 | 0.5 | 2 | 0.3 | 3 | 0.1 | | | | | 1 | 0.2 | | | 2 |
| 127,290 | 88,272 | 28.5 | 19,757 | 14.6 | 6,577 | 0.9 | 3,013 | 5.4 | 1,391 | 0.7 | 987 | 1.0 | 945 | 12.6 | 6,348 |
| 21,760 | 14,838 | 9.9 | 3,667 | 7.1 | 1,188 | 0.3 | 447 | 2.1 | 231 | 0.3 | 214 | 0.8 | 177 | 4.7 | 998 |
| 149,061 | 103,116 | 22.4 | 23,428 | 12.4 | 7,765 | 0.7 | 3,460 | 4.5 | 1,622 | 0.5 | 1,201 | 0.9 | 1,122 | 9.9 | 7,347 |
| 10,777 | 7,302 | 36.4 | 1,978 | 15.2 | 486 | 1.2 | 193 | 5.5 | 117 | 0.8 | 72 | 1.9 | 76 | 15.4 | 553 |
| | Visits 42,806 15,906 2,409 35,872 185 1,410 11,791 15,298 10,228 4,953 3,958 703 824 856 1,170 3,790 2,218 8,045 458 1,126 3,675 10,655 1,742 17 127,290 21,760 149,061 | Visits Visits 42,806 29,434 15,906 8,679 2,409 1,605 35,872 24,976 185 127 1,410 945 11,791 8,141 15,298 11,815 10,228 6,928 4,953 3,540 3 3 703 317 824 609 856 623 1,170 683 3,790 2,492 697 553 2,218 1,357 8,045 5,285 458 1,126 3,675 2,278 10,655 8,591 2,785 2,084 1,742 1,323 17 9 127,290 88,272 21,760 14,838 149,061 103,116 | Visits Visits % 42,806 29,434 28.6 15,906 8,679 28.6 2,409 1,605 19.8 35,872 24,976 29.6 185 127 31.9 1,410 945 17.7 11,791 8,141 27.3 15,298 11,815 34.4 10,228 6,928 29.0 4,953 3,540 27.8 3 3 17.7 703 317 24.4 856 623 16.7 1,170 683 37.8 3,790 2,492 21.3 697 553 35.8 2,218 1,357 34.4 8,045 5,285 21.5 458 281 8.1 1,126 654 26.9 3,675 2,278 68.2 10,655 8,591 49.6 1,742 1,323 36 | Visits Visits % Visits 42,806 29,434 28.6 8,893 15,906 8,679 28.6 2,373 2,409 1,605 19.8 457 35,872 24,976 29.6 5,715 145 127 31.9 25 1,410 945 17.7 241 11,791 8,141 27.3 2,079 15,298 11,815 34.4 1,662 10,228 6,928 29.0 1,730 4,953 3,540 27.8 626 3 1 2.8 626 3 2,679 40.9 782 703 317 24.4 114 824 609 17.7 117 856 623 16.7 119 1,170 683 37.8 159 3,790 2,492 21.3 406 697 553 35.8 113 <tr< td=""><td>Wisits Wisits % Wisits % 42,806 29,434 28.6 8,893 12.7 15,906 8,679 28.6 2,373 24.9 2,409 1,605 19.8 457 11.9 35,872 24,976 29.6 5,715 14.8 14,10 945 17.7 241 8.3 11,791 8,141 27.3 2,079 16.0 15,298 11,815 34.4 1,662 26.2 10,228 6,928 29.0 1,730 22.3 4,953 3,540 27.8 666 20.3 3 1 0.1 0.1 15.4 4,953 3,540 27.8 666 20.3 3 1 0.1 0.1 1.9 4.9 40,28 4,99 782 19.4 1.0 1.1 15.4 8.2 1.0 1.1 15.4 8.4 1.0 1.1 15.4</td><td>Wisits Visits % Visits % Visits 42,806 29,434 28.6 8,893 12.7 1,628 15,906 8,679 28.6 8,893 12.7 1,628 15,906 8,679 28.6 2,373 24.9 1,401 2,409 1,605 19.8 457 11.9 104 35,872 24,976 29.6 5,715 14.8 1,711 185 127 31.9 25 11.9 10 1,410 945 17.7 241 8.3 58 11,791 8,141 27.3 20,99 16.0 518 15,298 11,815 34.4 1,662 26.2 594 10,228 6,928 29.0 1,730 22.3 582 4,953 3,540 27.8 662 20.3 246 3 1 0.1 1.57 40 15.7 703 317 24.</td><td>Wisits Visits % Visits % Visits % 42,806 29,434 28.6 8,893 12.7 1,628 0.5 15,906 8,679 28.6 2,373 24.9 1,401 1.9 2,409 1,605 19.8 457 11.9 104 0.6 35,872 24,976 29.6 5,715 14.8 1,711 0.9 1410 945 17.7 241 8.3 58 0.6 11,791 8,141 27.3 2,079 16.0 518 0.8 15,298 11,815 34.4 1,662 26.2 594 1.4 10,228 6,928 29.0 1,730 22.3 582 1.2 4,953 3,540 27.8 626 20.3 266 1.4 10,228 6,928 29.0 1,730 22.3 582 1.2 4,953 3,540 27.8 662 20.3</td><td>Visits Visits % 50 548 127,9 1.0 1.0 1.0 4.0 4 1 711 0.9 880 6.0 448 1.1 1.0 1.3 3 3 1.1 1.0 1.3 3 3 1.4 1.0 9.5 1.7 241 8.3 58 0.6 44 41 1.1 1.3 3 4 4.0 1.0 1.3 3 4 4.0 1.0 1.3 4.3 5 1.0 1.1 1.2 2.2<td>Wisits Visits % 42,806 29,434 28.6 8,893 12.7 1,628 0.5 548 2.6 15,906 8,679 28.6 2,373 24.9 1,401 1.9 741 10.4 2,409 1,605 19.8 457 11.9 104 0.6 48 2.1 35,872 24,976 29.6 5,715 14.8 1,711 0.9 880 4.9 1410 945 17.7 241 8.3 58 0.6 44 3.1 1,410 945 17.7 241 8.3 58 0.6 44 3.1 1,410 945 2,77 241 8.3 58 0.6 44 3.1 1,179 8,141 27.8 62</td><td>Wisits Visits % Usits 2.2 20 8 2.2 20 1.5 1.6 1.2 1.0 0.6 48 2.1 29 312 1.1 1.0 0.6 48 2.1 29 312 1.1 1.0 9 880 4.9 312 1.1 1.1 0.9 880 4.9 312 1.1 1.1 0.9 4.0 3.1 1.3 3.1 1.1 1.1 1.1 8.1 1.1 1.1 1.1 3.1 1.3 1.1 1.3 1.1</td><td>Wisits Visits % 42,806 29,434 28.6 8,893 12.7 1,628 0.5 548 2.6 292 0.3 15,906 8,679 28.6 2,373 24.9 1,401 1.9 10.4 386 1.2 29 0.3 35,872 24,976 29.6 5,715 14.8 1,711 0.9 880 4.9 312 0.6 14,10 945 17.7 241 8.3 58 0.6 44 3.1 13 0.7 1,410 945 17.7 241 8.3 58 0.6 44 3.1 13 0.7 1,411 945 17.7 241 8.3 58 0.6 44 3.1 13 0.3 15 1.1 1.1</td><td>Wisits Visits % 987 1.39 987 21,40 1 1 1 0.6 48 2.1 2.2 0.3 2.2 2.3 2.2 2.3 2.2 2.3 2.2 2.3 2.2 2.3 2.2 2.3 2.8 2.9 3.1 1.7 2.4 1.8 1.7 1.4 3.3 3.2 1.5 0.9 9.8 1.5 1.5 9.9 3.</td><td>Wisits Visits % 0.2 2.9 1.0 0.0 248 2.1 2.9 0.0 2.2 2.9 2.2 2.0 2.2 2.0 2.2 2.0 2.2 2.0 3 2.2 2.0 3 2.2 2.0 3 2.2 2.0 3 2.0 2.2 3.9 1.0 1.3 3 3.2 1 0.7 6 6 3.9 1.1 1.3 3.1 1.3 1.3 1.3 1.3 1.3 1.3 <</td><td>Visits Visits % 1 % X 2,409 1,608 48 11 1 0.6</td><td>Visits Visits % 15.2 1.2 1.0 1.6 48 2.1 29 0.3 22 0.9 9 3.1 1.9 1.0 1.3 3 3.2 1 0.7 6 3.9 4 21.1 1.1 1.9 1.0 1.3 3 3.2 1 0.7 6 3.9 4 21.1 1.1 1.1 1.3 4.9 4.2 1.1 1.1 1.3</td></td></tr<> | Wisits Wisits % Wisits % 42,806 29,434 28.6 8,893 12.7 15,906 8,679 28.6 2,373 24.9 2,409 1,605 19.8 457 11.9 35,872 24,976 29.6 5,715 14.8 14,10 945 17.7 241 8.3 11,791 8,141 27.3 2,079 16.0 15,298 11,815 34.4 1,662 26.2 10,228 6,928 29.0 1,730 22.3 4,953 3,540 27.8 666 20.3 3 1 0.1 0.1 15.4 4,953 3,540 27.8 666 20.3 3 1 0.1 0.1 1.9 4.9 40,28 4,99 782 19.4 1.0 1.1 15.4 8.2 1.0 1.1 15.4 8.4 1.0 1.1 15.4 | Wisits Visits % Visits % Visits 42,806 29,434 28.6 8,893 12.7 1,628 15,906 8,679 28.6 8,893 12.7 1,628 15,906 8,679 28.6 2,373 24.9 1,401 2,409 1,605 19.8 457 11.9 104 35,872 24,976 29.6 5,715 14.8 1,711 185 127 31.9 25 11.9 10 1,410 945 17.7 241 8.3 58 11,791 8,141 27.3 20,99 16.0 518 15,298 11,815 34.4 1,662 26.2 594 10,228 6,928 29.0 1,730 22.3 582 4,953 3,540 27.8 662 20.3 246 3 1 0.1 1.57 40 15.7 703 317 24. | Wisits Visits % Visits % Visits % 42,806 29,434 28.6 8,893 12.7 1,628 0.5 15,906 8,679 28.6 2,373 24.9 1,401 1.9 2,409 1,605 19.8 457 11.9 104 0.6 35,872 24,976 29.6 5,715 14.8 1,711 0.9 1410 945 17.7 241 8.3 58 0.6 11,791 8,141 27.3 2,079 16.0 518 0.8 15,298 11,815 34.4 1,662 26.2 594 1.4 10,228 6,928 29.0 1,730 22.3 582 1.2 4,953 3,540 27.8 626 20.3 266 1.4 10,228 6,928 29.0 1,730 22.3 582 1.2 4,953 3,540 27.8 662 20.3 | Visits Visits % 50 548 127,9 1.0 1.0 1.0 4.0 4 1 711 0.9 880 6.0 448 1.1 1.0 1.3 3 3 1.1 1.0 1.3 3 3 1.4 1.0 9.5 1.7 241 8.3 58 0.6 44 41 1.1 1.3 3 4 4.0 1.0 1.3 3 4 4.0 1.0 1.3 4.3 5 1.0 1.1 1.2 2.2 <td>Wisits Visits % 42,806 29,434 28.6 8,893 12.7 1,628 0.5 548 2.6 15,906 8,679 28.6 2,373 24.9 1,401 1.9 741 10.4 2,409 1,605 19.8 457 11.9 104 0.6 48 2.1 35,872 24,976 29.6 5,715 14.8 1,711 0.9 880 4.9 1410 945 17.7 241 8.3 58 0.6 44 3.1 1,410 945 17.7 241 8.3 58 0.6 44 3.1 1,410 945 2,77 241 8.3 58 0.6 44 3.1 1,179 8,141 27.8 62</td> <td>Wisits Visits % Usits 2.2 20 8 2.2 20 1.5 1.6 1.2 1.0 0.6 48 2.1 29 312 1.1 1.0 0.6 48 2.1 29 312 1.1 1.0 9 880 4.9 312 1.1 1.1 0.9 880 4.9 312 1.1 1.1 0.9 4.0 3.1 1.3 3.1 1.1 1.1 1.1 8.1 1.1 1.1 1.1 3.1 1.3 1.1 1.3 1.1</td> <td>Wisits Visits % 42,806 29,434 28.6 8,893 12.7 1,628 0.5 548 2.6 292 0.3 15,906 8,679 28.6 2,373 24.9 1,401 1.9 10.4 386 1.2 29 0.3 35,872 24,976 29.6 5,715 14.8 1,711 0.9 880 4.9 312 0.6 14,10 945 17.7 241 8.3 58 0.6 44 3.1 13 0.7 1,410 945 17.7 241 8.3 58 0.6 44 3.1 13 0.7 1,411 945 17.7 241 8.3 58 0.6 44 3.1 13 0.3 15 1.1 1.1</td> <td>Wisits Visits % 987 1.39 987 21,40 1 1 1 0.6 48 2.1 2.2 0.3 2.2 2.3 2.2 2.3 2.2 2.3 2.2 2.3 2.2 2.3 2.2 2.3 2.8 2.9 3.1 1.7 2.4 1.8 1.7 1.4 3.3 3.2 1.5 0.9 9.8 1.5 1.5 9.9 3.</td> <td>Wisits Visits % 0.2 2.9 1.0 0.0 248 2.1 2.9 0.0 2.2 2.9 2.2 2.0 2.2 2.0 2.2 2.0 2.2 2.0 3 2.2 2.0 3 2.2 2.0 3 2.2 2.0 3 2.0 2.2 3.9 1.0 1.3 3 3.2 1 0.7 6 6 3.9 1.1 1.3 3.1 1.3 1.3 1.3 1.3 1.3 1.3 <</td> <td>Visits Visits % 1 % X 2,409 1,608 48 11 1 0.6</td> <td>Visits Visits % 15.2 1.2 1.0 1.6 48 2.1 29 0.3 22 0.9 9 3.1 1.9 1.0 1.3 3 3.2 1 0.7 6 3.9 4 21.1 1.1 1.9 1.0 1.3 3 3.2 1 0.7 6 3.9 4 21.1 1.1 1.1 1.3 4.9 4.2 1.1 1.1 1.3</td> | Wisits Visits % 42,806 29,434 28.6 8,893 12.7 1,628 0.5 548 2.6 15,906 8,679 28.6 2,373 24.9 1,401 1.9 741 10.4 2,409 1,605 19.8 457 11.9 104 0.6 48 2.1 35,872 24,976 29.6 5,715 14.8 1,711 0.9 880 4.9 1410 945 17.7 241 8.3 58 0.6 44 3.1 1,410 945 17.7 241 8.3 58 0.6 44 3.1 1,410 945 2,77 241 8.3 58 0.6 44 3.1 1,179 8,141 27.8 62 | Wisits Visits % Usits 2.2 20 8 2.2 20 1.5 1.6 1.2 1.0 0.6 48 2.1 29 312 1.1 1.0 0.6 48 2.1 29 312 1.1 1.0 9 880 4.9 312 1.1 1.1 0.9 880 4.9 312 1.1 1.1 0.9 4.0 3.1 1.3 3.1 1.1 1.1 1.1 8.1 1.1 1.1 1.1 3.1 1.3 1.1 1.3 1.1 | Wisits Visits % 42,806 29,434 28.6 8,893 12.7 1,628 0.5 548 2.6 292 0.3 15,906 8,679 28.6 2,373 24.9 1,401 1.9 10.4 386 1.2 29 0.3 35,872 24,976 29.6 5,715 14.8 1,711 0.9 880 4.9 312 0.6 14,10 945 17.7 241 8.3 58 0.6 44 3.1 13 0.7 1,410 945 17.7 241 8.3 58 0.6 44 3.1 13 0.7 1,411 945 17.7 241 8.3 58 0.6 44 3.1 13 0.3 15 1.1 1.1 | Wisits Visits % 987 1.39 987 21,40 1 1 1 0.6 48 2.1 2.2 0.3 2.2 2.3 2.2 2.3 2.2 2.3 2.2 2.3 2.2 2.3 2.2 2.3 2.8 2.9 3.1 1.7 2.4 1.8 1.7 1.4 3.3 3.2 1.5 0.9 9.8 1.5 1.5 9.9 3. | Wisits Visits % 0.2 2.9 1.0 0.0 248 2.1 2.9 0.0 2.2 2.9 2.2 2.0 2.2 2.0 2.2 2.0 2.2 2.0 3 2.2 2.0 3 2.2 2.0 3 2.2 2.0 3 2.0 2.2 3.9 1.0 1.3 3 3.2 1 0.7 6 6 3.9 1.1 1.3 3.1 1.3 1.3 1.3 1.3 1.3 1.3 < | Visits Visits % 1 % X 2,409 1,608 48 11 1 0.6 | Visits Visits % 15.2 1.2 1.0 1.6 48 2.1 29 0.3 22 0.9 9 3.1 1.9 1.0 1.3 3 3.2 1 0.7 6 3.9 4 21.1 1.1 1.9 1.0 1.3 3 3.2 1 0.7 6 3.9 4 21.1 1.1 1.1 1.3 4.9 4.2 1.1 1.1 1.3 |

20091 is Johnson, KS 29047 is Clay, MO

20209 is Wyandotte, KS 29037 is Cass, MO 29095 is Jackson, MO 20121 is Miami, KS 20103 is Leavenworth, KS Other is All other counties



Shawnee Mission Medical Center - KS

OP TOT223E - 2010 Annual Hospital - 170104

Total Outpatient Visits and Market Share by Revenue Category and Patient County Code

| | | | | | | • | | _ | | | | • | | | | All |
|------------------------------------|---------|---------|------|--------|------|--------|-----|--------|------|--------|-----|--------|-----|--------|------|--------|
| | Total | 20091 | | 20209 | | 29095 | | 20103 | | 29047 | | 29037 | | 20121 | | Other |
| Revenue Category | Visits | Visits | % | Visits | % | Visits | % | Visits | % | Visits | % | Visits | % | Visits | % | Visits |
| 1 Emergency Dept (45x) | 47,097 | 31,853 | 31.0 | 10,094 | 14.4 | 1,823 | 0.5 | 646 | 3.0 | 350 | 0.4 | 198 | 0.5 | 199 | 8.7 | 1,934 |
| 2 Surgery (36x, 49x) | 15,444 | 8,525 | 29.1 | 2,424 | 25.9 | 1,302 | 1.8 | 638 | 9.6 | 406 | 1.3 | 226 | 2.4 | 210 | 20.2 | 1,713 |
| 3 Observation (762) | 5,294 | 3,204 | 34.4 | 1,349 | 25.7 | 257 | 1.6 | 112 | 4.5 | 55 | 0.6 | 48 | 1.7 | 40 | 15.8 | 229 |
| 11 Radiology-Diag (32x ex 322&323) | 34,748 | 24,068 | 28.9 | 5,782 | 15.0 | 1,640 | 0.9 | 773 | 4.5 | 358 | 0.6 | 241 | 0.8 | 245 | 11.4 | 1,641 |
| 12 Arthro/Arteriography (322,323) | 114 | 65 | 18.4 | 22 | 12.1 | 8 | 1.0 | 3 | 3.4 | 1 | 0.5 | 2 | 1.6 | 1 | 6.7 | 12 |
| 14 Nuclear Medicine (34x) | 1,395 | 920 | 15.5 | 255 | 7.9 | 72 | 0.7 | 46 | 2.7 | 13 | 0.3 | 8 | 0.4 | 7 | 4.1 | 74 |
| 15 CT Scan (35x) | 11,918 | 8,171 | 26.7 | 2,114 | 16.5 | 522 | 0.8 | 286 | 5.0 | 103 | 0.4 | 91 | 0.9 | 68 | 8.0 | 563 |
| 16 Mammography (401, 403) | 14,950 | 11,554 | 33.7 | 1,605 | 25.9 | 618 | 1.4 | 353 | 8.1 | 76 | 0.8 | 92 | 1.2 | 147 | 21.2 | 505 |
| 17 Ultrasound (402) | 10,721 | 7,211 | 29.1 | 1,799 | 22.9 | 633 | 1.3 | 285 | 6.7 | 134 | 1.0 | 94 | 1.4 | 90 | 15.3 | 475 |
| 19 Magnetic Resonance Tech (61x) | 4,959 | 3,505 | 26.5 | 689 | 20.8 | 278 | 1.5 | 132 | 7.7 | 37 | 0.5 | 33 | 0.9 | 43 | 11.8 | 242 |
| 21 Chemotherapy (33x excl. 333) | 5 | 3 | 0.1 | | | | | | | | | | | | | 2 |
| 23 Pulmonary Function (46x) | 5,843 | 3,851 | 51.7 | 1,197 | 27.4 | 284 | 2.6 | 115 | 5.4 | 62 | 1.8 | 34 | 1.5 | 42 | 22.8 | 258 |
| 24 Cardiac Cath Lab (481) | 489 | 203 | 16.9 | 115 | 13.7 | 13 | 0.5 | 94 | 30.4 | 3 | 0.3 | 5 | 1.0 | 1 | 2.9 | 55 |
| 25 Stress Test (482) | 1,084 | 755 | 17.0 | 185 | 7.3 | 54 | 0.9 | 16 | 1.6 | 16 | 0.7 | 12 | 0.8 | 6 | 4.8 | 40 |
| 26 Echocardiology (483) | 1,089 | 746 | 13.3 | 193 | 8.9 | 57 | 0.7 | 27 | 4.8 | 15 | 0.4 | 10 | 0.7 | 6 | 4.2 | 35 |
| 27 Electroencephalogram (74x) | 1,062 | 667 | 35.8 | 138 | 17.2 | 120 | 5.3 | 27 | 11.2 | 27 | 3.0 | 15 | 5.2 | 12 | 20.7 | 56 |
| 28 G.I. Services (75x) | 3,731 | 2,481 | 21.8 | 414 | 14.7 | 264 | 1.0 | 126 | 7.4 | 90 | 0.9 | 57 | 1.4 | 44 | 15.7 | 255 |
| 32 Electromyelgram (922) | 1 | | | 1 | 0.7 | | | | | | | | | | | |
| 33 Cardiac Rehab (943) | 780 | 663 | 41.2 | 103 | 7.8 | 6 | 0.2 | 1 | 0.4 | 1 | 0.1 | | | | | 6 |
| 36 Respiratory Services (41x) | 2,212 | 1,446 | 38.5 | 533 | 12.8 | 75 | 0.5 | 30 | 3.8 | 13 | 0.3 | 12 | 0.5 | 6 | 9.5 | 97 |
| 37 EKG/ECG (73x) | 8,521 | 5,491 | 20.9 | 1,587 | 11.9 | 473 | 0.8 | 168 | 3.1 | 107 | 0.6 | 70 | 0.7 | 56 | 8.1 | 569 |
| 38 Cardiology (48x excl. 481-483) | 474 | 318 | 9.4 | 78 | 4.3 | 12 | 0.2 | 22 | 2.5 | 5 | 0.3 | 5 | 0.6 | 1 | 0.8 | 33 |
| 39 Sleep Lab (HCPC 95805-95811) | 956 | 600 | 25.5 | 120 | 18.4 | 109 | 3.2 | 27 | 5.6 | 26 | 1.9 | 15 | 1.7 | 8 | 16.0 | 51 |
| 41 Behavioral Health | 3,842 | 2,464 | 67.6 | 480 | 64.0 | 353 | 1.1 | 64 | 23.0 | 89 | 4.9 | 46 | 7.9 | 53 | 72.6 | 293 |
| 42 Physical Therapy (42x) | 11,027 | 8,597 | 49.6 | 1,089 | 20.6 | 510 | 2.7 | 173 | 10.2 | 107 | 1.7 | 63 | 2.5 | 64 | 25.1 | 424 |
| 43 Occupational Therapy (43x) | 3,311 | 2,428 | 42.5 | 297 | 15.9 | 200 | 3.3 | 79 | 11.3 | 69 | 2.8 | 29 | 4.8 | 38 | 33.9 | 171 |
| 44 Speech-Language Pathology (44x | 1,918 | 1,423 | 41.5 | 123 | 15.2 | 124 | 3.3 | 44 | 9.1 | 45 | 3.8 | 12 | 2.6 | 45 | 47.9 | 102 |
| 47 Audiology (47x) | 2 | 1 | 0.1 | 1 | 0.1 | | | | | | | | | | | |
| Actual visits in report | 131,200 | 90,050 | 28.7 | 21,335 | 15.5 | 6,772 | 0.9 | 3,019 | 5.3 | 1,516 | 0.7 | 976 | 0.9 | 993 | 12.5 | 6,539 |
| Actual unclassified visits | 20,588 | 14,252 | 9.2 | 3,121 | 6.0 | 1,213 | 0.3 | 512 | 2.2 | 246 | 0.3 | 227 | 0.7 | 147 | 3.6 | 870 |
| Actual total visits | 151,788 | 104,302 | 22.3 | 24,456 | 12.9 | 7,985 | 0.7 | 3,531 | 4.4 | 1,762 | 0.6 | 1,203 | 0.9 | 1,140 | 9.5 | 7,409 |
| ED visits admitted; not included | 11,000 | 7,460 | 36.4 | 1,981 | 15.3 | 463 | 1.2 | 234 | 6.7 | 105 | 0.7 | 72 | 1.8 | 105 | 18.7 | 580 |

20091 is Johnson, KS 29047 is Clay, MO 20209 is Wyandotte, KS 29037 is Cass, MO 29095 is Jackson, MO 20121 is Miami, KS 20103 is Leavenworth, KS Other is All other counties



Shawnee Mission Medical Center - KS

OP TOT223E - 2011 Annual Hospital - 170104

Total Outpatient Visits and Market Share by Revenue Category and Patient County Code

| | | | | | | | | | | | | | | | | All |
|------------------------------------|---------|---------|------|--------|------|--------|-----|--------|------|--------|-----|--------|-----|--------|------|--------|
| | Total | 20091 | | 20209 | | 29095 | | 20103 | | 29047 | | 29037 | | 20121 | | Other |
| Revenue Category | Visits | Visits | % | Visits | % | Visits | % | Visits | % | Visits | % | Visits | % | Visits | % | Visits |
| 1 Emergency Dept (45x) | 52,132 | 34,423 | 31.7 | 11,710 | 16.3 | 2,107 | 0.6 | 893 | 3.8 | 381 | 0.4 | 207 | 0.5 | 234 | 9.7 | 2,177 |
| 2 Surgery (36x, 49x) | 15,083 | 8,433 | 29.2 | 2,286 | 23.9 | 1,224 | 1.6 | 648 | 9.7 | 355 | 1.1 | 230 | 2.6 | 217 | 22.1 | 1,690 |
| 3 Observation (762) | 5,775 | 3,553 | 36.6 | 1,401 | 22.5 | 277 | 1.8 | 130 | 4.6 | 53 | 0.6 | 52 | 1.9 | 30 | 13.2 | 279 |
| 11 Radiology-Diag (32x ex 322&323) | 36,645 | 25,401 | 29.8 | 6,204 | 16.2 | 1,676 | 0.9 | 871 | 4.9 | 327 | 0.6 | 248 | 0.8 | 235 | 11.6 | 1,683 |
| 12 Arthro/Arteriography (322,323) | 115 | 76 | 17.5 | 14 | 7.8 | 7 | 1.0 | 4 | 4.4 | | | 1 | 0.7 | 1 | 6.3 | 12 |
| 13 Radiation Therapy (333) | 1 | 1 | 0.1 | | | | | | | | | | | | | |
| 14 Nuclear Medicine (34x) | 1,550 | 1,038 | 14.0 | 256 | 8.1 | 58 | 0.5 | 58 | 3.3 | 15 | 0.3 | 12 | 0.5 | 14 | 6.7 | 99 |
| 15 CT Scan (35x) | 13,372 | 9,157 | 27.5 | 2,445 | 18.0 | 562 | 0.8 | 310 | 5.0 | 120 | 0.5 | 80 | 0.7 | 81 | 9.8 | 617 |
| 16 Mammography (401, 403) | 14,963 | 11,632 | 32.3 | 1,573 | 21.8 | 602 | 1.3 | 357 | 7.7 | 85 | 0.8 | 82 | 1.1 | 118 | 18.0 | 514 |
| 17 Ultrasound (402) | 12,138 | 8,251 | 30.7 | 1,983 | 23.0 | 694 | 1.3 | 297 | 6.7 | 121 | 0.8 | 116 | 1.6 | 79 | 13.0 | 597 |
| 19 Magnetic Resonance Tech (61x) | 5,337 | 3,803 | 27.1 | 715 | 20.4 | 311 | 1.5 | 111 | 5.5 | 44 | 0.5 | 58 | 1.4 | 56 | 16.4 | 239 |
| 21 Chemotherapy (33x excl. 333) | 22 | 20 | 0.4 | | | 1 | 0.0 | | | | | | | | | 1 |
| 23 Pulmonary Function (46x) | 6,129 | 4,038 | 49.6 | 1,271 | 27.7 | 259 | 2.3 | 127 | 6.8 | 48 | 1.6 | 48 | 2.3 | 36 | 20.5 | 302 |
| 24 Cardiac Cath Lab (481) | 568 | 245 | 18.4 | 110 | 13.7 | 24 | 1.0 | 99 | 29.3 | 1 | 0.1 | 5 | 1.1 | 2 | 5.9 | 82 |
| 25 Stress Test (482) | 1,406 | 981 | 15.1 | 235 | 9.4 | 66 | 0.7 | 30 | 2.8 | 12 | 0.3 | 10 | 0.5 | 14 | 9.2 | 58 |
| 26 Echocardiology (483) | 1,538 | 1,076 | 12.9 | 243 | 9.2 | 95 | 0.8 | 29 | 4.2 | 12 | 0.2 | 11 | 0.5 | 10 | 5.0 | 62 |
| 27 Electroencephalogram (74x) | 1,138 | 689 | 36.3 | 134 | 17.7 | 133 | 5.3 | 30 | 12.4 | 34 | 3.2 | 25 | 8.0 | 18 | 26.5 | 75 |
| 28 G.I. Services (75x) | 4,392 | 3,076 | 25.8 | 496 | 16.5 | 297 | 1.2 | 127 | 8.3 | 63 | 0.6 | 36 | 0.8 | 48 | 19.8 | 249 |
| 33 Cardiac Rehab (943) | 707 | 574 | 12.9 | 115 | 10.4 | 7 | 0.2 | 3 | 0.6 | | | 3 | 0.7 | | | 5 |
| 36 Respiratory Services (41x) | 2,334 | 1,447 | 38.4 | 588 | 13.6 | 91 | 0.6 | 43 | 4.7 | 12 | 0.3 | 17 | 0.8 | 6 | 8.3 | 130 |
| 37 EKG/ECG (73x) | 9,849 | 6,425 | 23.7 | 1,818 | 13.4 | 517 | 0.8 | 224 | 4.2 | 99 | 0.5 | 95 | 0.8 | 54 | 8.3 | 617 |
| 38 Cardiology (48x excl. 481-483) | 671 | 463 | 12.1 | 93 | 4.3 | 15 | 0.3 | 21 | 1.9 | 1 | 0.1 | 7 | 0.8 | 5 | 3.7 | 66 |
| 39 Sleep Lab (HCPC 95805-95811) | 936 | 565 | 24.4 | 119 | 19.4 | 111 | 2.7 | 25 | 6.0 | 34 | 2.2 | 16 | 1.8 | 7 | 14.3 | 59 |
| 41 Behavioral Health | 4,548 | 2,911 | 68.0 | 556 | 65.5 | 437 | 1.3 | 87 | 23.0 | 106 | 5.1 | 51 | 7.2 | 66 | 78.6 | 334 |
| 42 Physical Therapy (42x) | 11,115 | 8,655 | 50.6 | 1,081 | 21.6 | 562 | 2.8 | 173 | 10.7 | 120 | 1.8 | 77 | 2.8 | 61 | 25.0 | 386 |
| 43 Occupational Therapy (43x) | 3,555 | 2,616 | 43.9 | 330 | 17.5 | 219 | 3.3 | 68 | 10.4 | 54 | 2.2 | 17 | 2.6 | 50 | 38.8 | 201 |
| 44 Speech-Language Pathology (44x | 2,195 | 1,673 | 43.6 | 153 | 18.3 | 121 | 3.0 | 32 | 6.2 | 42 | 3.0 | 3 | 0.5 | 38 | 50.7 | 133 |
| Actual visits in report | 139,047 | 95,148 | 28.6 | 23,054 | 16.5 | 7,151 | 1.0 | 3,302 | 5.5 | 1,482 | 0.7 | 1,045 | 1.0 | 976 | 12.8 | 6,889 |
| Actual unclassified visits | 21,143 | 15,067 | 9.3 | 3,120 | 5.6 | 1,105 | 0.2 | 520 | 2.1 | 201 | 0.2 | 199 | 0.6 | 142 | 3.8 | 789 |
| Actual total visits | 160,190 | 110,215 | 22.3 | 26,174 | 13.4 | 8,256 | 0.7 | 3,822 | 4.5 | 1,683 | 0.5 | 1,244 | 0.9 | 1,118 | 9.8 | 7,678 |
| ED visits admitted; not included | 11,156 | 7,491 | 35.8 | 2,144 | 18.6 | 512 | 1.2 | 206 | 6.3 | 106 | 0.7 | 66 | 1.5 | 71 | 13.6 | 560 |

20091 is Johnson, KS 29047 is Clay, MO 20209 is Wyandotte, KS 29037 is Cass, MO 29095 is Jackson, MO 20121 is Miami, KS 20103 is Leavenworth, KS Other is All other counties

Shawnee Mission Medical Center KS

Community Health Needs Assessment - 2013 Health Information

| | | | | | HP 2020 | | |
|--|--------|--------|--------|--------|----------|--|---|
| | | | | | Pg/Index | NOTES | C /N .: LB |
| HEALTH INDICATORS | KS | МО | U.S. | Goal | Number | NOTES | State/National Data URL: |
| Access to Health Services | | | | | pg. 2 | | |
| | | | | | | | http://apps.nccd.cdc.gov/BRF |
| Lock book incurrence (10 C4) * | 12.00/ | 22.10/ | 17 10/ | 0.00/ | ALIC 1 1 | Baseline is 2008 data. | SS/list.asp?cat=HC&yr=2008& |
| Lack health insurance (18-64) * | 13.9% | 23.1% | 17.1% | 0.0% | AHS-1.1 | Source: NHIS, CDC, NCHS Baseline - 2007 data. | gkey=880&state=All |
| Difficulty accessing medical care | | | 4.7% | 4.2% | AHS-6.2 | Sources: MEPS, AHRQ. | |
| , , | | | | | | , , | http://apps.nccd.cdc.gov/BRF |
| | | | | | | Baseline - 2008 data. | SS/list.asp?cat=HC&yr=2008& |
| Have a specific source of ongoing medical care | 88.3 | 85.5% | 86.4% | | AHS-5.1 | Sources: NHIS, CDC, NCHS. | gkey=868&state=All |
| Cancer | | | | | pg. 27 | | l // /pps |
| Cervical cancer screening based on most recent | | | | | | Baseline - 2008 data. | http://apps.nccd.cdc.gov/BRF SS/list.asp?cat=WH&yr=2008& |
| guidelines * | 84.0% | 82.9% | 82.8% | 93.0% | C-15 | Sources: NHIS, CDC, NCHS. | gkey=4426&state=All |
| | 0 | 02.570 | 02.070 | 33.070 | 0 10 | | http://apps.nccd.cdc.gov/BRF |
| Colorectal cancer screening based on most recent | | | | | | 2008 data. Source: AHRQ | SS/list.asp?cat=CC&yr=2008& |
| guidelines * | 61.7% | 61.4% | 61.8% | 70.5% | C-16 | National and State data. | gkey=4425&state=All |
| L | | | | | | | http://apps.nccd.cdc.gov/BRF |
| Breast cancer screening based on most recent guidelines * | 78.4% | 77.2% | 79.2% | 81.1% | C 17 | Baseline - 2008 data. | SS/list.asp?cat=WH&yr=2008& |
| guidenilles . | 78.4% | 11.2% | 79.2% | 81.1% | C-1/ | Sources: NHIS, CDC, NCHS. Baseline - 2007. Sources: | gkey=4427&state=All |
| | | | | | | NVSS, CDC, NCHS. County | http://www.cdc.gov/nchs/dat |
| Age-Adjusted cancer deaths/100,000 | 180 | 191.6 | 178.4 | 160.6 | C-1 | level through state DOH | a/nvsr/nvsr58/nvsr58 19.pdf |
| Diabetes | | | | | pg. 45 | | |
| | | | | | | | |
| | | | | | | Baseline - 2007. Sources: | http://www.cdc.gov/nchs/dat |
| Age-Adjusted Diabetes Deaths/100,000 | 22.8 | 22.3 | 22.5 | 20.25 | | NVSS, CDC, NCHS. | a/nvsr/nvsr58/nvsr58 19.pdf |
| Heart Disease and Stroke | | | | | pg. 150 | | http://apps.nccd.cdc.gov/BRF |
| | | | | | | 2005-2008 data. Sources: | SS/list.asp?cat=HA&yr=2007& |
| Proportion of adults over 18 y/o with hypertension * | 26.8% | 29.4% | 27.5% | 26.9% | HDS-5 | NHANES, CDC, NCHS | gkey=4420&state=All |
| | | | | | | | http://205.207.175.93/HDI/Ta |
| Proportion of adults over 20 y/o with high total blood | | | | | | 2005-2008 data. Sources: | bleViewer/tableView.aspx?Re |
| cholesterol levels (240 mg or greater) | | | 15.0% | 13.5% | HDS-7 | NHANES, CDC, NCHS | portId=74 |
| | | | | | | Baseline - 2007. Sources: | http://www.cdc.gov/nchs/dat |
| Age-adjusted heart disease deaths/100,000 * | 178.7 | 214.4 | 190.9 | 100.8 | HDS-2 | NVSS-M, CDC, NCHS. | a/nvsr/nvsr58/nvsr58 19.pdf |
| | | | | | | , , | |
| | | | | | | Baseline - 2007. Sources: | http://www.cdc.gov/nchs/dat |
| Age-adjusted stroke deaths/100,000 | 46 | 48.2 | 42.2 | 33.8 | HDS-3 | NVSS–M, CDC, NCHS. | a/nvsr/nvsr58/nvsr58 19.pdf |
| HIV | | | | | pg. 160 | | |
| | | | | | | Baseline - 2007. Sources: | http://www.cdc.gov/nchs/dat |
| Age-adjusted HIV deaths/100,000 | 0.8 | 2.2 | 3.7 | 3.3 | HIV-12 | NVSS-M, CDC, NCHS. | a/nvsr/nvsr58/nvsr58 19.pdf |
| Immunization and Infectious Diseases | 0.0 | | | 0.0 | pg. 166 | ,, | <u>.,,</u> |
| | | | | | | | |
| | | | | | | Baseline - 2008 data. | |
| Flu Shot (18-64) | | 39.8% | 25.0% | 80.0% | IID-12.5 | Sources: NHIS, CDC, NCHS. | |
| | | | | | | Dli 2000 d-t- | http://apps.nccd.cdc.gov/BRF SS/list.asp?cat=IM&yr=2008& |
| Flu Shot (>65 y/o) * | 72.0% | 71.3% | 70.9% | 90.0% | IID-12.7 | Baseline - 2008 data. Sources: NHIS, CDC, NCHS. | gkey=4407&state=All |
| | 72.070 | 71.570 | 70.370 | 30.070 | 110-12.7 | Jources. Nills, CDC, NCHS. | gkey-4407&state-All |
| | | | | | | Baseline - 2008 data. | |
| Pneumococcus Vaccine (18-64) | | | 17.0% | 60.0% | IID-13.2 | Sources: NHIS, CDC, NCHS. | |
| | | | | | | | http://apps.nccd.cdc.gov/BRF |
| lo | | | | | | Baseline - 2008 data. | SS/list.asp?cat=IM&yr=2008& |
| Pneumococcus Vaccine (>65 y/o) * | 67.3% | 67.7% | 66.9% | 90.0% | IID-13.1 | Sources: NHIS, CDC, NCHS. | qkey=4408&state=All |
| | | | | | | | |
| New invasive pneumococcal infections in adults >55 | | | | | | Baseline - 2008 data | |
| New invasive pneumococcal infections in adults >65 y/o (per 100,000) | | | 40.4 | 31.0 | IID-4.2 | Baseline - 2008 data. Sources: ABCs, CDC, NCIRD | |

Shawnee Mission Medical Center KS

Community Health Needs Assessment - 2013 Health Information

| | | | | | HP 2020 | | |
|---|-------|-------|-------|---------|-------------|---|--|
| | | | | HP 2020 | Pg/Index | | |
| HEALTH INDICATORS | KS | МО | U.S. | Goal | Number | NOTES | State/National Data URL: |
| | | | | | | Baseline - 2007. Sources: | http://www.cdc.gov/nchs/dat |
| Age-adjusted unintentional injury deaths/100,000 | 41.2 | 48.4 | 40 | 36 | IVP-11 | NVSS–M, CDC, NCHS. | a/nvsr/nvsr58/nvsr58_19.pdf |
| | | | | | | | |
| Age-adjusted motor vehicle crash deaths/100,000 * | 15.9 | 17.6 | 14.4 | 12.4 | IVP-13.1 | Baseline - 2007. Sources: NVSS–M, CDC, NCHS. | http://www.cdc.gov/nchs/dat a/nvsr/nvsr58/nvsr58 19.pdf |
| Age-adjusted motor venicle crash deaths/ 100,000 | 13.9 | 17.0 | 14.4 | 12.4 | IVF-13.1 | IVV33-IVI, CDC, IVCII3. | http://www- |
| | | | | | | Baseline - 2009. Sources: | nrd.nhtsa.dot.gov/Pubs/81149 |
| Safety belt use | 81.8% | 76.0% | 84.0% | 92.4% | IVP-15 | NOPUS, DOT, NHTSA | 3.pdf |
| Maternal, Infant, and Child Health | | | | | pg. 202 | | |
| | | | | | | | |
| | | | | | | Baseline - 2007. Sources: | http://www.cdc.gov/nchs/dat |
| Low-weight births as % of total births | 7.3% | 8.1% | 8.2% | 7.8% | MICH-8.1 | NVSS–M, CDC, NCHS. | a/nvsr/nvsr60/nvsr60_01.pdf |
| | | | | | | | |
| Foultrand adaptions are neglected as a first trimocator | 75.2% | 87.2% | 70.8% | 77.00/ | MICH-10.2 | Baseline - 2007. Sources: | http://www.cdc.gov/nchs/dat a/nvsr/nvsr58/nvsr58 24.pdf |
| Early and adequate prenatal care in first trimester | 75.2% | 87.2% | 70.8% | 77.9% | IVIICH-10.2 | NVSS–M, CDC, NCHS. | <u>a/11vsr/11vsr58/11vsr58 24.pu1</u> |
| | | | | | | 2006 data. Sources: NVSS, | http://www.cdc.gov/nchs/dat |
| Infant death rate/1,000 (within first year) | 7.15 | 7.45 | 6.68 | 6.0 | MICH-1.3 | CDC, NCHS. | a/nvsr/nvsr58/nvsr58 17.pdf |
| Mental Health and Mental Disorders | | | | | pg. 225 | | |
| | | | | | | 2008 data - Sources: NSDUH, | |
| Depressed Persons Receiving Treatment (18+) | 42% | | 68.3% | 75.1% | MHMD-9.2 | SAMHSA | |
| | | | | | | | http://www.cdc.gov/mmwr/p |
| | | | | | | | review/mmwrhtml/mm5938a |
| Percentage of adults >18 y/o experiencing a major | 0.57 | | | | | 2008 data - Sources: NSDUH, | |
| depressive episode | 8.3% | 9.7% | 6.8% | 6.1% | MHMD-4.2 | SAMHSA | <u>d%0a</u> |
| | | | | | | 2007 data - Sources: NVSS, | http://www.cdc.gov/nchs/dat |
| Suicide deaths per 100,000 | 15.1 | 13.5 | 11.3 | 10.2 | MHMD-1 | CDC, NCHS | a/nvsr/nvsr58/nvsr58 19.pdf |

Shawnee Mission Medical Center KS

Community Health Needs Assessment - 2013 Health Information

| | | | | | HP 2020 | | |
|--|-------|--------|--------|---------|----------|------------------------------|-------------------------------------|
| | | | | HP 2020 | Pg/Index | | |
| HEALTH INDICATORS | KS | мо | U.S. | Goal | Number | NOTES | State/National Data URL: |
| Nutrition and Weight Status | | | | | pg. 230 | | |
| | | | | | . 0 | Data source: National Health | |
| | | | | | | and Nutrition Examination | http://205.207.175.93/HDI/Ta |
| | | | | | | Survey (NHANES), CDC, | bleViewer/tableView.aspx?Re |
| Proportion of Adults that are at a healthy weight | 34.4 | 34.5% | 30.89% | 33.90% | NWS-8 | NCHS. | portId=76 |
| | | | | | | | http://205.207.175.93/HDI/Ta |
| | | | | | | 2005-2008 data - | bleViewer/tableView.aspx?Re |
| Proportion of adults who are obese | 28.1 | 29.1% | 34.00% | 30.60% | NWS-9 | Sources:NHANES, CDC, NCHS | portId=76 |
| Physical Activity | | | | | pg. 263 | | |
| | | | | | | | |
| | | | | | | | http://apps.nccd.cdc.gov/PAS |
| Pct of adults engaging in moderate/vigorous activity for | | | | | | Baseline - 2008 data. | urveillance/StateSumResultV. |
| at least 150/75 minutes per week. | 48.6% | 48.9% | 43.50% | 47.90% | PA-2.1 | Sources: CDC, NCHS | asp?Year=2007&State=19 |
| Pct of adults engaging in moderate/vigorous activity for | | | | | | Baseline - 2008 data. | |
| at least 300/150 minutes per week. | | | 28.40% | 31.30% | PA-2.2 | Sources: CDC, NCHS | |
| Respiratory Diseases | | | | | pg. 286 | | |
| Chronic Lung Disease (Hospitalizations from COPD per | | | | | | Baseline - 2007 data. | http://www.cdc.gov/nchs/nhd |
| 10,000, 45 y/o+) | | | 56 | 50.1 | RD-11 | NHDS, CDC, NCHS | <u>s.htm</u> |
| Substance Abuse | | | | | pg. 302 | | |
| | | | | | | | http://apps.nccd.cdc.gov/BRF |
| Proportion of persons >18 y/o engaging in binge | | | | | | 2008 data - Sources: NSDUH, | SS/list.asp?cat=AC&yr=2008& |
| drinking during the past month. | 13.8% | 15.30% | 27.0% | 24.30% | SA-14.3 | SAMHSA, BRFSS | gkey=7307&state=All |
| Proportion of adolescents (ages 12-17) using alcohol or | | | | | | 2008 data - Sources: NSDUH, | |
| any illicit drugs during past 30 days. | | | 18.3% | 16.50% | SA-13.1 | SAMHSA | |
| | | | | | | | |
| | | | | | | 2007 data - Data source: | |
| | | | | | | National Vital Statistics | |
| Age adjusted cirrhosis deaths/100,000 | 7.8 | 8.8 | 9.1 | 8.2 | SA-11 | System (NVSS), CDC, NCHS. | |
| Tobacco Use | | | | | pg. 315 | | |
| | | | | | | | |
| | | | | | | 2008 data - Data source: | http://apps.nccd.cdc.gov/BRF |
| Percentage of adults (over 18 y/o) who are current | | | | | | National Health Interview | SS/list.asp?cat=TU&yr=2008& |
| cigarette smokers * | 17.9% | 25.0% | 18.3% | 12% | TU-1.1 | Survey (NHIS), CDC, NCHS. | gkey=4396&state=All |
| | | | | | | | |
| | | | | | | 2008 data - Data source: | |
| Recent smoking cessation success by adult smokers | | | | | | National Health Interview | |
| (over 18 y/o) | | | 6% | 8% | TU-5.1 | Survey (NHIS), CDC, NCHS. | |
| | | | | | | | |
| | | | | | | 2005 data - Data source: | http://apps.nccd.cdc.gov/stat |
| Percentage of adults (over 18 y/o) who are current | | | | | | National Health Interview | esystem/DetailedReport/Detai |
| users of snuff or chewing tobacco products | 3.5% | 2.5% | 2.3% | 0.3% | TU-1.2 | Survey (NHIS), CDC, NCHS. | <u>ledReports.aspx#ReportDetail</u> |

^{*} National data is from Healthy People 2020 except where indicated with an asterisk. In these instances national & state data may not align with HP 2020 goals. http://www.healthypeople.gov/2020/topicsobjectives2020/pdfs/HP2020objectives.pdf

Town Hall Attendees Notes & Feedback

[SMMC Community Health Needs Assessment]

| | Hos | pital / Cit | y: SMM | C Co | mmunity CHNA Roun | dtable Meeting Da | ate 11/13/1 | 2 | |
|----|-------------|-------------|------------|--------------|--|---------------------------------|-----------------|----|-------|
| # | Category | Focus Area | First | Last | Organization | Address | City | ST | Zip |
| 1 | Gov | Underserved | Michael | Ashcroft | Johnson County Government | 11875 S. Sunset | Olathe | KS | 66061 |
| 2 | Doctor | Underserved | Larry | Botts | SMMC Medical Group | 3200 West 68th Street | Mission Hills | KS | 66208 |
| 3 | Doctor | Underserved | Steve | Broxterman | SMMC Medical Group | 9100 W. 74 th Street | Merriam | KS | 66204 |
| 4 | Education | Low Income | Clarissa | Craig | JCCC | 12345 College Blvd. | Overland Park | KS | 66210 |
| 5 | Hospital | | Kim | Fuller | SMMC | 9100 W. 74 th Street | Merriam | KS | 66204 |
| 6 | Hospital | | Robin | Harold | SMMC | 9100 W. 74 th Street | Merriam | KS | 66204 |
| 7 | Doctor | Underserved | Lisa | Hays | SMMC | 9100 W. 74 th Street | Merriam | KS | 66204 |
| 8 | Community | Underserved | Nancy | Нирр | Merriam City Council | 10172 Edelweiss Circle | Merriam | KS | 66203 |
| 9 | Community | | Karen | James | | | Shawnee | KS | 66226 |
| 10 | Community | | Linda | Leeper | Shawnee Chamber of Commerce | 15100 W 67th St, Ste 202 | Shawnee | KS | 66217 |
| 11 | Hospital | | Leslie | Mackey | SMMC | 9100 W. 74 th Street | Merriam | KS | 66204 |
| 12 | Health Dept | Underserved | Lugene | Marsh | Johnson Co Dept of Hith & Environment | 11875 S. Sunset | Olathe | KS | 66061 |
| 13 | Education | Low Income | Donna | Mesmer | Blue Valley School District | 15020 Metcalf Ave | Overland Park | KS | 66283 |
| 14 | Health Dept | Underserved | Barbara | Mitchell | Johnson Co Dept of HIth & Environment | 11875 S. Sunset | Olathe | KS | 66061 |
| 15 | Board | | David | Newcomer, IV | Capital City Bank | 2424 W. 71st St. | Prairie Village | KS | 66208 |
| 16 | Community | | Tracey | Osborne | Overland Park Chamber of Commerce | 9001 W 110th St, Ste 150 | Overland Park | KS | 66210 |
| 17 | Community | Underserved | Kimberly | Paul | SAFEHOME | P.O. Box 4563 | Overland Park | Ks | 66204 |
| 18 | Retirement | Low Income | Jan | Pearson | Lakeview Village | | Lenexa | KS | 66215 |
| 19 | Board | | Timothy R. | Rodgers | AG Edwards & Sons, Inc. | 7400 W. 130th St. Ste. 400 | Overland Park | KS | 66213 |
| 20 | Gov | | Blake | Schreck | Lenexa Chamber of Commerce | 12350 W 87th St Pkwy | Lenexa | KS | 66215 |
| 21 | Education | Low Income | Cindy | Seglem | Desoto School District | 35200 W. 91st St. | De Soto | KS | 66018 |
| 22 | Community | Low Income | Deb | Settle | Northeast Johnson County Chamber | 5802 Foxridge Dr, Ste 102 | Mission | KS | 66204 |
| 23 | Media | | Mike | Sherry | KS Health Institute News Service | 7645 Canterbury | Shawnee | KS | 66226 |
| 24 | Hospital | | Mark | Stoddart | SMMC | 9100 W. 74 th Street | Merriam | KS | 66204 |
| 25 | Doctor | Underserved | Greg | Sweat | SMMC Medical Group | 9100 W. 74 th Street | Merriam | KS | 66204 |
| 26 | Hospital | | Scott | Woods | SMMC | 9100 W. 74 th Street | Merriam | KS | 66204 |
| 27 | Hospital | | Trevor | Wright | SMMC | 9100 W. 74 th Street | Merriam | KS | 66204 |

Johnson County (SMMC) Town Hall Notes 11/13/12

Location: Matt Ross Community Center

Audience: 27 participants

Representing... elected officials (2)

Providers (4)

Work in schools (2)

Board member (1)

Work with uninsured (1)

Homecare/hospice (1)

White card #1: "My notes"

Card #2 (color): current strengths of community

Card #3 (white): things the community could improve/change

Questions from audience:

- 1. Re: Behavioral Health \$ amounts include private (3rd party) ins?
 - a. Answer: No
- 2. Increasing (growing) numbers represents something good, or something bad (spending more to help, or is # of pts growing [i.e. beh health of community declining])
 - a. Answer: unclear

Top 3 things the community is facing, in the "50,000 foot view":

- 1. Rapid growth
- 2. Affordable Care Act implementation/ramification
- 3. Increasing population in county

Strengths

- High prenatal care percentage
- Availability & access of services
- Johnson County law enforcement are doing lethality assessment which encourages report domestic violence – lower homicide rate; proactive
- School emphasis on wellness and prevention
- Easy access to fresh fruits and vegetables
- Opportunities for physical activity; parks and trails

- Physician ratio rate
- Health screenings
- Quality of life
- School nurse programs & screenings
- Competition among health care providers; incentivizes health care systems to perform
- Lower smoking rates than other counties
- Higher education levels
- Good immunization rates
- Safe drivers
- Greater opportunity for charity care because we're a wealthier county givers, more opportunity to provide

Improve/Change

- Better education about nutrition/eating habits
- More opportunity (motivation) for physical activity
- Integrated data capture for all locations in healthcare systems
 - o Meant EHR within a single system, and HIE between systems
- Need more providers, more behavioral health and social work support, specifically in psychology
- Lower the rate of poverty growth
- Oral health access for all
- Integrate social/medical services (for families, for ex)
- Increase capacity of Head Start (300 on wait list)
- Better mental health services for those with low/no mobility
- More providers for Medicaid population
- Increase funding for community programs
- Better handling of environmental issues: 1)air 2)water
- More awareness and education about domestic violence (to victims/potential victims)
- Greater access to inpatient hospice care
- Greater heart/stroke education
- Bilingual education for patients
- Improve communication about need for & availability of welfare services in the county
- Aging in Place access to services for the homebound
- Recruit & retain good quality doctors and nurses
- Reduce paperwork, particularly for specialists
- More effective application of Wellness Programs (i.e. lifestyle changes)
- Increased holistic care

Miscellaneous

- One person thought unemployment percentage was slightly higher.
- WIC may not be reaching all eligible individuals, but in recent years the number would have looked even lower compared to the big 6 and the state
- Student and staff wellness plans that are strongly encouraged but not mandatory
- Required by law → vision screening every two years and hearing screening every three years (although not all schools are compliant)
- This is the first year Desoto school district is completely compliant with oral health screenings
- Would like to track domestic violence in Johnson County
- Atherosclerosis hardening of the artery

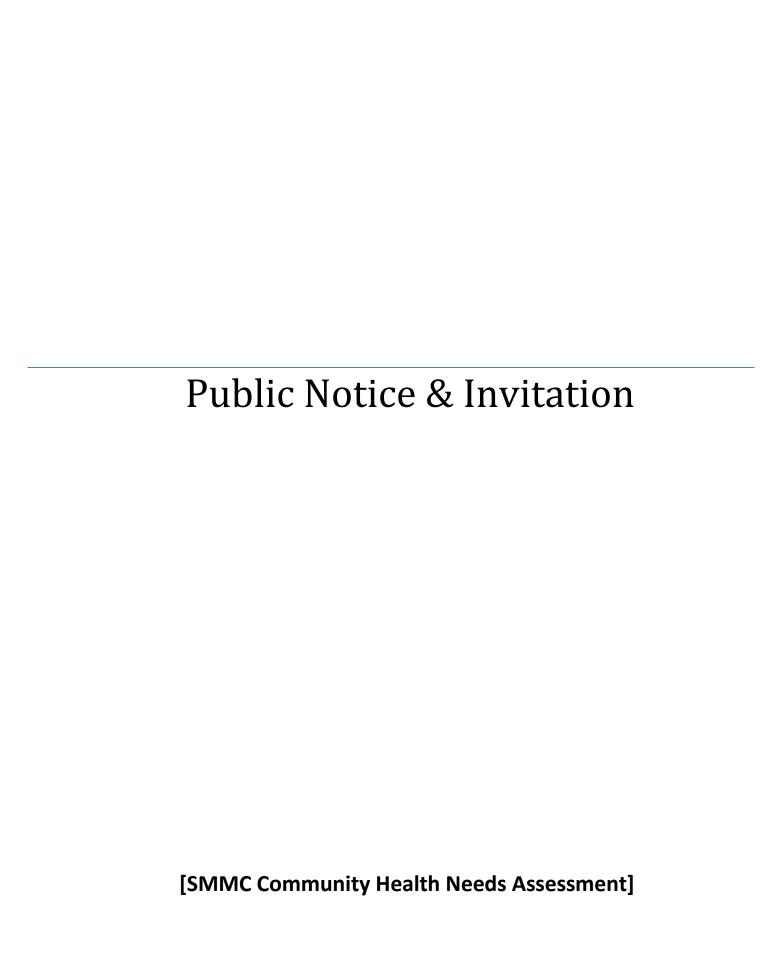
Affecting health in the future

- Rapid population growth
 - O Number of physicians keeping up with growth
- Accountable Care Act
- Increasing amount of poverty

| | | С | ommunity Health Needs Assessment |
|----------|----------|----------|--|
| | | | KS SMMC PSA (Town Hall Feedback Cards - Health Strengths) |
| CODE1 | CODE2 | CODE3 | Today: What are the strengths of our community that contribute to health? |
| ACC | | | access |
| ACC | | | access to care providers |
| ACC | SS | | access to healthcare |
| ACC | | | Access to healthcare |
| ACC | | | availability of services (access) |
| ACC | SS | | community resources are available |
| ACC | | | good healthcare with easy access to resources |
| ACC | | | number of hospital beds |
| ACC | ED | EMPL | overall access to health care is good |
| DOCS | | | # of physicians and other medical providers |
| DOCS | | | good hospital care and doctors |
| DOCS | SPEC | ACC | large numbers of physicians and specialists |
| DOCS | | | Physician ratio [high] |
| DOCS | | | Physician ratio [high] |
| DOT | GOV | | good roads, repair, snow removal |
| DOT | | | good/safe drivers |
| ED | | | better knowledge about health than many other communities |
| ED | EMPL | | consistently better than rest of state |
| ED | EMPL | | data looks good compared with other "big 6" in KS |
| ED | ACC | | great healthcare facilities |
| ED | | | high education |
| ED | EMPL | | high education and skills |
| ED | | | high education level |
| ED | | | high expectations |
| ED | EMPL | | high income |
| ED | EMPL | | high levels of education |
| ED | EMPL | | high quality of life |
| ED | EMPL | | high satisfaction, level of service |
| ED | | | higher education |
| ED | EMPL | | quality of life |
| ED | | | strong desire for change and focus |
| ED | EMPL | | wealth |
| EMPL | ED | ACC | competition amongst healthcare |
| EMPL | ED | | competition within JoCo |
| EMPL | ED | ACC | competitive health system |
| EMPL | | | Focus on quality of healthcare and outcomes (patient experience, big strides) |
| EMPL | POV | ED | low unemployed |
| EMPL | INSU | POV | low unemployment rate |
| FINA | POV | <u> </u> | charity care |
| | <u> </u> | <u> </u> | community with increasing awareness through educational programs, |
| FINA | SS | <u> </u> | philanthropic outreach |
| FIT | REC | | access to exercise facilities, parks |
| FIT | | | lots of physical fitness outlets or locations |
| FIT | REC | WELL | overall community rhetoric is positive about active lifestyle - trails, biking, soccer, etc. |
| FIT | REC | | physical outlets |
| GOV | ED | EMPL | stable community |
| HOSP | НН | ACC | hospitals and rehab centers, home health, homecare and hospice services |
| INSU | POV | EMPL | low uninsured |
| INSU | POV | EMPL | low uninsured, lower than rest of state |
| <u> </u> | | | |

| | Community Health Needs Assessment | | | | | | | | | |
|-------|-----------------------------------|----------|---|--|--|--|--|--|--|--|
| Joh | nson Co | ounty, k | (S SMMC PSA (Town Hall Feedback Cards - Health Strengths) | | | | | | | |
| CODE1 | CODE2 | CODE3 | Today: What are the strengths of our community that contribute to health? | | | | | | | |
| INSU | EMPL | POV | relatively low uninsured | | | | | | | |
| NUTR | | | access to healthy food | | | | | | | |
| NUTR | FIT | | access to healthy food options, services, businesses | | | | | | | |
| NUTR | | | easy access to fresh foods/grocery stores | | | | | | | |
| NUTR | | | food access | | | | | | | |
| PNEO | | | [good] prenatal care | | | | | | | |
| PNEO | | | good prenatal care | | | | | | | |
| PNEO | | | high pre-natal care | | | | | | | |
| POV | | | low poverty level | | | | | | | |
| POV | EMPL | ED | low poverty rate | | | | | | | |
| POV | ED | EMPL | low poverty rates | | | | | | | |
| REC | FIT | | parks and trails | | | | | | | |
| SMOK | TOB | | low smoking percentage | | | | | | | |
| SMOK | TOB | | lower smoking rates [than rest of state] | | | | | | | |
| SNUR | | | good school nurse programs | | | | | | | |
| SNUR | | | good schools - school nurse in every school | | | | | | | |
| SNUR | PREV | WELL | school screenings [high] | | | | | | | |
| SNUR | PREV | | schools provide quality care: nurses in all buildings, screenings | | | | | | | |
| SPEC | | | specialized care | | | | | | | |
| SS | WELL | SNR | education resources for improving health | | | | | | | |
| VACC | PREV | | good immunizations rate | | | | | | | |
| VACC | | | high immunization rate | | | | | | | |
| VIO | GOV | | security/safety - good police/fire coverage and low crime | | | | | | | |
| | | | Johnson county law enforcement ask local (LAP?) to get victim out of | | | | | | | |
| VIOI | GOV | | violent homes | | | | | | | |
| WELL | PREV | SNUR | school emphasis on wellness/prevention | | | | | | | |
| WELL | SNUR | PREV | wellness emphasis in schools | | | | | | | |

| | lohna | Community Health Needs Assessment |
|-------|--------|---|
| | JUITIS | Son County, KS SMMC PSA (Feedback Cards -Things to Improve/Change) Are there healthcare services in your community / neighborhood that you feel need to be |
| CODE1 | CODE2 | improved and / or changed? |
| ACC | | Access to health care |
| ACC | | Continuity of care |
| ADM | | Integration of services (parenting, nutrition, mental health, chronic condition) |
| ADM | | Need more complete and accurate data |
| ADM | | Nursing shortage |
| ADM | | Patient and family support |
| AGE | НН | Services to elderly living alone to keep them independent |
| ВН | | Mental health |
| СОММ | WELL | Encourage personal responsibility (population knows what is good for them, but they are not doing it) |
| COMM | | Health care information exchange |
| DENT | AGE | Oral care for seniors in nursing facilities |
| DENT | | Oral health for all |
| DOCS | | Amount of time providers are providing care vs. administrative work (documenting, getting audited, meeting regulatory requirements, etc) |
| DOCS | | Number of physicians |
| DOCS | SPEC | Number of providers willing and able to provide specialty services |
| DRUG | | Substance abuse |
| ED | | Education |
| ED | | Non-English patient education |
| FIT | | Physical activity |
| H20 | | Water quality |
| HRT | | Heart disease education |
| INSU | | More providers that serve Medicaid/uninsured population |
| INSU | | Resources/funding for programs (ex: Health Partnership, Head Start) |
| INSU | | Rising number of uninsured |
| NUTR | | Access to low-cost, healthy food |
| NUTR | | Nutrition |
| OBES | | Obesity |
| PHY | | Number of PT's |
| POV | | Make sure needy are getting the care they need/access to programs that serve increasing number of poverty |
| POV | | Poverty |
| STRK | | Stroke education |
| TRAN | | Transportation, mass transit |
| VIO | | Domestic abuse |



NEWS

Date: October 4, 2012 For Immediate Release Media Contact: XXXX

In order to gauge the overall health needs of Johnson County residents, Shawnee Mission Medical Center is working together with other Johnson County KS health providers to conduct a community health needs assessment. Results of the survey will provide guidance to address health care needs in SMMC primary service area and fulfill both federal and state mandates.

To gather the necessary information for this assessment, a comprehensive paper / online survey has been created to measure Johnson County resident's views regarding health care perceptions of delivery, access, and health practices. Starting the week of Oct 8th, surveys will be mailed to 2800 randomly selected SMMC primary service area residents. <Note: If you would like to participate & did not receive a mailed survey, please log into https://www.surveymonkey.com/s/CHNA_SMMC to take survey online. Additionally, there will be a limited supply of paper surveys that can be obtained at Shawnee Mission Medical Center. > VVV Research & Development, Inc. an independent research firm from Olathe Kansas, has been retained to conduct this county wide research.

It is important that these surveys be completed and returned by Wednesday October 31st, 2012. Participants who choose to take the survey will answer questions dealing with health related topics such as diet/nutrition, exercise, health concerns, access to care, etc. All survey responses are anonymous and completing the survey takes less than 10 minutes. To encourage a high level of response, a SMMC drawing will occur on 11/1/12 to give away ten (10) \$80 Best Buy gift cards.

In addition, residents interested in discussing and prioritize future health initiatives that live in and around SMMC will have their chance on Tuesday, November 13th, 2012. Note: a Town Hall meeting will be held at Matt Ross Community Center from 5:30-7pm. More information on how to participate will be released in a few weeks.

What do you think about Johnson County's health care practices and services?

The Johnson County Department of Health and Environment is partnering with Olathe Medical Center and Shawnee Mission Medical Center (SMMC) to assess community health needs. As part of the new federal healthcare reform law (the Patient Protection and Affordable Care Act), non-profit hospitals are required to perform a community health needs assessment (CHNA) every three years. Results of this assessment will provide guidance to address current and future healthcare needs for each hospital's primary service area. Assessment topics include current health practices and healthcare perceptions such as delivery and access to services.

There are three ways to give your opinion:

- 1. Complete an online survey by 10/31. Johnson County residents living near Shawnee Mission Medical Center can win a \$80 Best Buy gift card by completing this survey by 10/31: https://www.surveymonkey.com/s/CHNA_SMMC
- 2. Town Hall Dinner Meeting on Nov. 1st from 5:30-7pm at the Olathe Health Education Center, 21201 W. 152nd St., Olathe, KS 66061
- 3. Town Hall Dinner Meeting on Nov. 13th from 5:30-7pm at the Matt Ross Community Center, 8101 Marty St., Overland Park, KS 66204

Website and Facebook: Johnson County residents living near Shawnee Mission Medical Center can win a \$80 Best Buy gift card by completing an online survey regarding health practices and access to care. Complete survey by Oct. 31st to be entered to win one of 10 gift cards:

https://www.surveymonkey.com/s/CHNA SMMC

Twitter: Live near Shawnee Mission Medical Center? Complete survey by 10/31 and be entered to win \$80 Best Buy gift card: ow.ly/epgdo

Oct 31,2012

Community health assessment helps set priorities for services | 913
13 at Matt Ross Community Center, 8101 Marty St., Overland Park. For more information on the community health assessment, visit the health department's ... joco913.com/.../community-health-assessment-helps-set-priorit...

Community health assessment helps set priorities for services

Town hall sessions, KC STAR 913 News, pages 8-9 10/31/12

Town hall meetings will take place from 5:30 to 7 p.m. Thursday at the Olathe Health Education Center, 21201 W. 152nd St. in Olathe and from 5:30 to 7 p.m. Nov. 13 at Matt Ross Community Center, 8101 Marty St., Overland Park.

For more information on the community health assessment, visit the health department's website at health.jocogov.org, and click on community health assessment and health improvement plan.

To take the survey, go to https://www.surveymonkey.com/s/CHNA SMMC.

Oct.30, 2012

Beth Lipoff

Special to The Star - 913 News

Imagine this: You walk into the clinic and see a doctor for the first time in 20 years. She says that you have diabetes, and you've got to change everything about your lifestyle, or you could lose a leg or go blind. The clinic has some support groups, but those may not be enough.

That's why the Johnson County Health Department is partnering with Shawnee Mission Medical Center and Olathe Medical Center to assess the health needs of the community and determine what services need additional resources.

"I think it's going to benefit the community in general and raise more awareness in the community about these problems," said Jason Wesco, president and CEO of the Health Partnership of Johnson County.

Wesco sees this sort of situation unfold regularly at the partnership's clinics and says the survey will help draw attention to needs such as behavioral health services, which provide counseling to such patients.

As part of the provisions of the Patient Protection and Affordable Healthcare Act, surveying the community is mandatory. Area health care providers are welcoming the chance to hear the public's concerns.

"We hope that the survey and the town hall will allow us to determine what the community members see as the biggest needs throughout Johnson County," said Shannon Cates, a spokesperson for Shawnee Mission Medical Center. "This is a good chance for us to talk with them directly."

The assessment process includes two town hall meetings and mail-in and online surveys. Both hospitals stress that citizens should not base their answers on a particular hospital or clinic's offerings but look at what is available in the community as a whole.

Shawnee Mission Medical Center is mailing 2,500 surveys to citizens all over Johnson County, but any Johnson County resident can take the survey online at https://www.surveymonkey.com/s/CHNA SMMC.

None To boost survey turnout, the hospital is giving away Best Buy gift cards to three randomly selected survey respondents. Participants must return their surveys by today.

"It's the first step in determining what community members feel their health needs are or where services are lacking in the community," Cates said.

Olathe Medical Center spokeswoman Stephanie Manning said the town hall meetings would use a structured approach, featuring a short presentation. After that, participants will have discussions in small groups to come up with a list of their top community health concerns. By the end, the group will have a larger discussion, concluding with a vote to determine a final list of concerns to present to the county.

Officials are hoping that about 150 people will attend each meeting. Manning said the hospital has invited a variety of community leaders and elected officials in addition to the general public.

Some of the issues that health department director Lougene Marsh expects to rise to the top are obesity, nutrition, dental care, mental health and substance abuse.

"Knowing we're never going to have all the resources we need to address all the needs in the community, (this helps by) giving a more razor-sharp focus on what are the highest priorities," Marsh said.

Not all the issues are ones you'd normally associate with health care.

Other items being addressed in the assessment include the affordability of healthy food and the availability of green spaces, such as parks, where people can go to exercise. Marsh said that, in a broad sense, all of these things affect a community's health.

The county is already working on a program to provide free dental screenings to all children through the schools, with the help of local dental professionals, Marsh said.

Read more here: http://joco913.com/news/community-health-assessment-helps-set-priorities-for-services/#storylink=cpy



Much more than medicine.



October 31, 2012

Dear NAME,

Shawnee Mission Medical Center (SMMC) and the Johnson County Department of Health & Environment (JCDHE) are working together to create the Johnson County Community Health Needs Assessment, a public report that will be used to shape health care delivery in Johnson County.

You are invited to a public Town Hall meeting on **Tuesday**, **November 13, 5:30-7 p.m., at** Matt Ross Community Center, 8010 Marty, in downtown Overland Park. This gathering will allow you to voice your opinion about our community's top health care needs and the most efficient way for SMMC and JCDHE to deliver those services. A light dinner will be provided.

SMMC and JCDHE are working with Vince Vandehaar from VVV Research and Development, Inc., to facilitate this meeting and assist in creating the final report.

We would appreciate your input at this important meeting. To RSVP, or if you have questions, contact Shannon Cates, SMMC Marketing Manager, at 913-789-5565.

We hope to see you on November 13.

Sincerely,

Ken Bacon President & CEO Shawnee Mission Medical Center

Lougene Marsh, HED Director

Johnson County Department of Health & Environment

Eating right, staying fit top health needs of Johnson Co. residents

By Mike Sherry for KHI News Service, Nov. 15, 2012



On Tuesday evening, Linda Leeper (left), chief executive with the Shawnee Chamber of Commerce, and Cherie Boxberger, of the American heart and stroke associations in Overland Park, discussed the health needs of residents in northern Johnson County. They were among about 40 participants gathered by Shawnee Mission Medical Center to help it comply with a mandate of the Affordable Care Act.

OVERLAND PARK, Kan. - Help with eating right and staying fit are two top health needs for residents of northern Johnson County, according to a group of community leaders.

At the invitation of Shawnee Mission Medical Center, the officials gathered Tuesday evening at the Matt Ross Community Center in downtown Overland Park.

Other significant needs cited by the participants included improved access to mental health services and options for senior care. About 40 people were at the forum.

Trevor Wright, the hospital's chief operating officer said the feedback at the forum was invaluable.

Hospital administrators can look at data and survey results to determine community needs, "but this puts a face and voice behind that," he said.

The medical center organized the meeting to help it compile a community health needs assessment for its service area, which includes 23 ZIP codes within about 10 miles of the hospital.

The assessments are required under the Affordable Care Act for nonprofit hospitals, according to Vince Vandehaar, the hospital's consultant who facilitated the meeting. He said the health-care reform law broadened reporting requirements to justify hospitals' nonprofit status.

Beginning next year, the rules will require nonprofit hospitals to do a similar review every three years. According to information provided by Vandehaar, hospitals must also have an implementation strategy in place by next year to address the needs determined in the assessment process.

The new requirements also apply to Olathe Medical Center. Vandehaar facilitated a public meeting for that hospital earlier this month.

He said participants at that forum raised similar concerns to those identified in the northern part of the county, including the need for more behavioral health services and help with attacking chronic diseases by addressing problems such as obesity.

It's important to discuss these issues, Vandehaar told the group Tuesday evening.

"Most people don't think about health numbers every day," he said.

The Johnson County Department of Health and Environment also is part of the discussion.

The department issued an updated Community Health Improvement Plan in May as part of its effort to earn certification through the Public Health Accreditation Board.

The priorities of that plan were mirrored in the issues raised at the hospital forums:

- Increased physical activity and better nutrition for residents.
- Improved access to health care.
- And better availability of treatment for substance abuse and mental health problems.

Vandehaar presented data that included the results of a survey Shawnee Mission Medical Center recently conducted of residents in its service area.

About 10 percent of the approximately 630 respondents listed access to mental health care as "poor" or "very poor." That was the highest negative rating of the availability of services from the survey. The second biggest service gap turned up in the survey was availability of nursing home care; 7.8 percent of respondents ranked access to those services as "poor" or "very poor."

Vandehaar also cited data from the annual county health rankings compiled by the Robert Wood Johnson Foundation and the Population Health Institute at the University of Wisconsin.

In that report, Johnson County ranked first among Kansas' 105 counties in several categories last year, but it came in 63rd for "physical environment."

Vandehaar attributed that mostly to the relatively poor air quality in the Kansas City metropolitan area, but that category also included resident's access to recreational facilities, which play a role in the physical fitness of a community.

Nothing presented at the forum suggested that Shawnee Mission Medical Center needed to radically shift directions, Wright said. The comments, he said, validated the hospital's focus on wellness and mental health services.

The priorities identified by the group might seem fairly obvious, said participant Cherie Boxberger, quality and system improvement director with the American Heart Association and the American Stroke Association in Overland Park.

But, she said, it helped to see all the facts and figures in one presentation to "get a pulse" for the county's status and to take a "foundational step" toward addressing the needs.

Johnson County might have plenty of parks and a highly educated population that knows the importance of eating right and exercising, Boxberger said, but that doesn't mean everyone takes advantage of the amenities or lives a healthy lifestyle.

The hospital and its physicians, she said, can play an important role in driving home the need for personal responsibility.

Your spouse might bug you for years to quit smoking, she said, but it's different coming from your doctor. "People will listen to their physician," Boxberger said.

The Health Care Foundation of Greater Kansas City is proud to partner with the Kansas Health Institute news service to provide weekly health stories about health and policy issues impacting the greater Kansas City region. This News Service is an editorially independent program of the Kansas Health Institute and the Health Care Foundation of Greater Kansas City and is committed to objective coverage of health issues.

Assessment to check on community health 913

Oct.9, 2012 Steve Rosen The Kansas City Star

A public- and private-sector partnership has begun taking the temperature of Johnson County's community health needs as part of federal health care reforms.

The Johnson County Department of Health and Environment is working with Olathe Medical Center and Shawnee Mission Medical Center over the next two months to gather information on community health issues.

Under the federal Affordable Care Act, nonprofit hospitals are required to perform a community health needs assessment every three years. The results are expected to guide current and future health care needs for each hospital's primary service area, the county health department said.

Last week, Shawnee Mission Medical Center mailed a survey to residents asking about health care practices and access to services. Survey returns are due by Oct. 31.

NOTE: If you would like to take survey online please connect with below link:

https://www.surveymonkey.com/s/CHNA SMMC

In addition, two other fact-finding programs are planned: Olathe Medical Center will host a town hall dinner meeting on Nov. 1 at the Olathe Health Education Center, 21201 W. 152nd St.. The event runs from 5:30 p.m. to 7 p.m.

Shawnee Mission Medical Center will hold a public town hall dinner meeting on Nov.
 13, at the Matt Ross Community Center, 8101 Marty St., Overland Park. The meeting is scheduled from 5:30 p.m. to 7 p.m.

Vince Vandehaar, managing consultant from VVV Research & Development Inc. in Olathe, has been hired to oversee the research assessment.

To reach Steve Rosen, call 816-234-4879, or send email to srosen@kcstar.com.

Detail Primary Research

[SMMC Community Health Needs Assessment]

| Community Healthcare Needs Assessment 2012 | | | | | | | | | | |
|--|-----------------------------------|----------------|-------------------------------|--------------|-----------------------------|--------------|--|--|--|--|
| What is your age? | KS CHNA NORM N=2891 | % | Total CHNA N=606 | % | SMMC PSA N=469 | % | | | | |
| Under 18 (omit) | 2 | 0.1% | 0 | 0.0% | 0 | 0.0% | | | | |
| 18 - 44 | 765 | 29.1% | 185 | 33.9% | 144 | 31.0% | | | | |
| 45 - 64 | 1169 | 44.4% | 245 | 45.0% | 209 | 45.0% | | | | |
| 65 - 74 | 366 | 13.9% | 64 | 11.7% | 63 | 13.6% | | | | |
| Over 75 | 328 | 12.5% | 51 | 9.4% | 48 | 10.3% | | | | |
| Totals | 2630 | 100.0% | 545 | 0.470 | 464 | 101070 | | | | |
| Your gender? | KS CHNA NORM N=2891 | % | Total CHNA N=606 | % | SMMC PSA N=469 | % | | | | |
| Male | 642 | 25.0% | 121 | 22.7% | 113 | 25.1% | | | | |
| Female | 1927 | 75.0% | 412 | 77.3% | 338 | 74.9% | | | | |
| How would you identify yourself? | 2569 KS CHNA NORM N=2891 | 100.0% % | 533 Total CHNA N=606 | % | 451 SMMC PSA N=469 | % | | | | |
| a) Caucasian / White American | 2520 | 95.7% | 494 | 90.3% | 420 | 90.3% | | | | |
| b) African American / Black American | 28 | 1.1% | 19 | 3.5% | 18 | 3.9% | | | | |
| c) Latino / Hispanic American | 31 | 1.2% | 17 | 3.1% | 13 | 2.8% | | | | |
| d) American Indian / Native Alaskan | 9 | 0.3% | 5 | 0.9% | 3 | 0.6% | | | | |
| e) Asian American / Pacific Islander | 13 | 0.5% | 6 | 1.1% | 6 | 1.3% | | | | |
| f) Multicultural / Multiracial | 10 | 0.4% | 1 | 0.2% | 1 | 0.2% | | | | |
| Other (please specify) Totals | 23 2634 | 0.9% 100.0% | 5 547 | 0.9% | 4 465 | 0.9% | | | | |
| How would you describe your | KS CHNA | 100.0% | Total | | SMMC | | | | | |
| household? | NORM N=2891 | % | CHNA N=606 | % | PSA N=469 | % | | | | |
| Single | 444 | 16.9% | 94 | 17.3% | 87 | 18.8% | | | | |
| Married | 617 | 23.5% | 111 | 20.4% | 99 | 21.4% | | | | |
| Married with children at home | 665 | 25.4% | 162 | 29.8% | 122 | 26.4% | | | | |
| Married with children no longer at home Divorced | 528 183 | 20.1% 7.0% | 89 45 | 16.4% | 77 38 | 16.7% | | | | |
| Other | 185 | 7.0% | 43 | 8.3% 7.9% | 38 | 8.2% 8.4% | | | | |
| Totals | 2622 | 100.0% | 544 | 7.370 | 462 | 0.470 | | | | |
| Regarding your health insurance coverage | KS CHNA NORM N=2891 | % | Total CHNA N=606 | % | SMMC PSA N=469 | % | | | | |
| Private Insurance you purchased | 364 | 13.2% | 46 | 8.1% | 40 | 9.0% | | | | |
| Medicare | 545 | 19.7% | 81 | 14.2% | 77 | 17.3% | | | | |
| Medicaid Covered by Employer (employer pays total cost) | 264 | 1.2% 9.5% | 3 30 | 0.5% 5.3% | 24 | 0.7% 5.4% | | | | |
| Covered by Employer (you & employer share cost) | 1267 | 45.8% | 342 | 60.0% | 283 | 63.6% | | | | |
| No Coverage (Uninsured) | 106 | 3.8% | 23 | 4.0% | 18 | 4.0% | | | | |
| Other (please specify) | 189 | 6.8% | 45 | 7.9% | 0 | 0.0% | | | | |
| Totals | 2768 | 100.0% | 570 | | 445 | | | | | |

| | | | | Total | 0/- | |
|------------------------------------|----------------|---------------|----------|---------------|----------------|--------------------|
| CHNA Returns by zip | | SMMC | DCA | CHNA N=606 | % | |
| CITY | ZIP | HHolds 11 | | | % | Country |
| CHNA Survey Totals - SMMC PSA only | ZIP | 139791 | Sent | Replies | | County |
| MISSION | 66202 | | 3000 | 437 | 14.6% 13.7% | TOUNCON |
| SHAWNEE | 66203 | 8138 | 175 | 24 | | JOHNSON |
| | | 8551 | 180 | 36 | 20.0% | JOHNSON |
| OVERLAND PARK | 66204 | 8705 | 189 | 44 | 23.3% | JOHNSON |
| MISSION | 66205 | 6163 | 136 | 11 | 8.1% | JOHNSON |
| LEAWOOD OVERLAND PARK | 66206 66207 | 4220 | 90 | 10 | 11.1% | JOHNSON |
| | | 5541 | 121 | 14 | 11.5% | JOHNSON |
| PRAIRIE VILLAGE | 66208 | 9140 | 199 | 27 | 13.6% | JOHNSON |
| OVERLAND PARK | 66210 | 8550 | 182 | 19 | 10.4% | JOHNSON |
| LEAWOOD | 66211 | 2334 | 52 | 7 | 13.5% | JOHNSON |
| OVERLAND PARK | 66212 | 14160 | 310 | 64 | 20.6% | JOHNSON |
| OVERLAND PARK | 66214 | 4923 | 104 | 12 | 11.5% | JOHNSON |
| LENEXA | 66215 | 10449 | 222 | 41 | 18.5% | JOHNSON |
| SHAWNEE | 66216 | 9509 | 209 | 43 | 20.6% | JOHNSON |
| SHAWNEE | 66217 | 2041 | 44 | 5 | 11.3% | JOHNSON |
| SHAWNEE | 66218 | 2558 | 57 | 9 | 15.7% | JOHNSON |
| LENEXA | 66219 | 4300 | 96 | 9 | 9.3% | JOHNSON |
| LENEXA | 66220 | 2496 | 58 | 11 | 19.0% | JOHNSON |
| SHAWNEE | 66226 | 4071 | 87 | 18 | 20.6% | JOHNSON |
| LENEXA | 66227 | 1786 | 40 | 11 | 27.6% | JOHNSON |
| DE SOTO | 66018 | 2110 | 44 | 3 | 6.8% | JOHNSON |
| KANSAS CITY | 66101 | 4743 | 94 | 8 | 8.5% | WYANDOTTE |
| KANSAS CITY | 66102 | 9183 | 188 | 6 | 3.2% | WYANDOTTE |
| KANSAS CITY | 66103 | 6120 | 123 | 5 | 4.1% | WYANDOTTE |
| Other Zips OOA | ZIP | HHolds 11 | Sent | Replies | % | CNTYNAME |
| OLATHE | 66061 | 20165 | NA | 28 | NA | |
| OLATHE | 66062 | 26096 | NA NA | 23 | NA NA | JOHNSON |
| OVERLAND PARK | 66213 | | | 16 | | JOHNSON |
| GARDNER | 66030 | 10609 7289 | NA NA | 6 | NA NA | JOHNSON |
| OVERLAND PARK | 66221 | 5200 | NA NA | 5 | NA NA | JOHNSON JOHNSON |
| OVERLAND PARK | 66223 | | | 3 | | |
| LEAWOOD | 66209 | 8228 | NA NA | 2 | NA NA | JOHNSON |
| STILWELL | | 8010 | | | NA NA | JOHNSON |
| SPRING HILL | 66085 | 2755 | NA NA | 2 | NA NA | JOHNSON |
| | 66083 | 3285 | NA NA | 2 | NA NA | JOHNSON |
| OVERLAND PARK | 66224 | 3910 | NA NA | 1 | NA NA | JOHNSON |
| EDGERTON PONNER CRRINGS | 66021 | 952 | NA NA | 1 | NA NA | JOHNSON |
| BONNER SPRINGS | 66012 | 4130 | NA | 6 | NA NA | WYANDOTTE |
| KANSAS CITY | 66106 | 8456 | NA | 3 | NA NA | WYANDOTTE |
| KANSAS CITY | 66109 | 7796 | NA | 2 | NA | WYANDOTTE |
| KANSAS CITY | 66111 | 3569 | NA | 1 | NA | WYANDOTTE |
| KANSAS CITY | 66105 | 877 | NA | 1 | NA | WYANDOTTE |
| Other Zips | | | | 16 | | |



October 2012

Dear Johnson County KS Resident:

With U.S. Healthcare Reform, comes legislation to collect public opinion regarding community health care needs. Over the next two months, the Johnson County Department of Health and Environment is partnering with Shawnee Mission Medical Center to conduct a community health needs assessment. We need your input today.

In order to gather this information, a confidential survey has been developed (for research purposes only) by VVV Research & Development INC, a Kansas City area based marketing research consulting firm. Results of this assessment work will be presented at an upcoming CHNA Town Hall hosted by Shawnee Mission Medical Center on Tuesday Nov 13th at Matt Ross Community Center from 5:30-7pm.

To encourage a high level of response, a SMMC drawing will be held on 11/2/12 to give away ten (10) \$80 Best Buy gift cards. For more information go to: www.shawneemission.org/.

Note: If an online survey is better for you, please enter the follow address into your online browser: https://www.surveymonkey.com/s/CHNA_SMMC

Thank you in advance for your help in completing this confidential survey. Survey return deadline is Tuesday Oct 31st 2012.

Yours truly,

Vince V. Vandehaar MBA
Managing Consultant
VVV Research & Development INC
Olathe KS 66061
913.302.7264

2012 Community Health Needs Assessment: Shawnee Mission Medical Center Service Area

We need your input. Shawnee Mission Medical Center and the Johnson County Department of Health are working together to conduct a Community Health Needs Assessment. With U.S. Healthcare Reform, comes legislation to collect public opinion regarding community health care needs. In order to gather this information a confidential survey has been developed (for research purposes only). To encourage a high level of response, a SMMC drawing will be held to give away ten (10) \$80 Best Buy gift cards.

NOTE: If you prefer, you can complete this same survey online by copying the following link into your browser: https://www.surveymonkey.com/s/CHNA_SMMC

All survey returns are due on Wed October 31st, 2012. Thank you.

Part I: HEALTHCARE PERCEPTIONS & SATISFACTION

| | Very Good | Good | F | air | Poor | Very Poor |
|------------------------------|---------------|-----------------|-----------|-------------|-----------|-----------|
| OVERALL Quality of Care | • | • | (|) | 0 | 0 |
| How satisfied are yo | u with each o | f the following | ı: (Check | one box per | row) | |
| | Very Good | Good | Fair | Poor | Very Poor | N/A |
| a) Ambulance Service | • | • | 0 | • | 0 | 0 |
| b) Child Care | 0 | • | • | • | • | 0 |
| c) Chiropractor | • | • | 0 | 0 | 0 | 0 |
| d) Dentists | 0 | • | 0 | 0 | • | 0 |
| e) Emergency Room | 0 | • | 0 | 0 | • | 0 |
| f) Eye Doctor / Optometrist | • | • | 0 | • | 0 | • |
| g) Family Planning Services | • | • | 0 | • | • | 0 |
| h) Home Health | 0 | • | 0 | • | • | 0 |
| i) Hospice | 0 | • | 0 | 0 | • | 0 |
| j) Inpatient Services | • | • | 0 | • | • | 0 |
| k) Mental Health Services | • | • | 0 | • | • | 0 |
| I) Nursing Home | • | • | 0 | • | • | 0 |
| m) Outpatient Services | • | • | 0 | • | • | 0 |
| n) Pharmacy | • | • | 0 | • | • | 0 |
| o) Primary Care | 0 | • | • | • | 0 | • |
| p) Public Health Department | 0 | • | 0 | 0 | 0 | 0 |
| q) School Nurse | 0 | • | 0 | • | 0 | 0 |
| r) Specialist Physician Care | • | • | 0 | • | 0 | 0 |
| Other (please specify) | | | | | | |

| . In your opinion, how | much of a r | roblem are | the followin | g causes of (| diseases or d | isability |
|--|--------------|------------|------------------|---------------|----------------|-----------|
| our community? (Chec | | | | 9 00.000 01 0 | | .co.c. |
| | Not a Proble | m Some | what of a Proble | m Major Prol | olem D | on't Know |
| a) Cancer | 0 | | 0 | 0 | | 0 |
| b) Diabetes | 0 | | 0 | 0 | | 0 |
| c) Drugs / Alcohol | 0 | | 0 | 0 | | 0 |
| d) Heart Disease | • | | 0 | 0 | | • |
| e) HIV / AIDS | 0 | | 0 | 0 | | 0 |
| f) Mental Disorders | 0 | | 0 | 0 | | 0 |
| g) Obesity | 0 | | 0 | 0 | | 0 |
| h) Pneumonia / Flu | 0 | | 0 | 0 | | 0 |
| i) Respiratory Disease | 0 | | 0 | 0 | | 0 |
| j) Sexually Transmitted Disease | es O | | 0 | 0 | | • |
| k) Stroke | • | | 0 | 0 | | • |
| I) Suicide | 0 | | 0 | 0 | | 0 |
| m) Trauma | 0 | | 0 | 0 | | 0 |
| Other (please specify) | | | | | | |
| . How well do you feel of the following age g | | | | doing in add | lressing the h | nealth ne |
| , | Very Good | Good | Fair | Poor | Very Poor | N/A |
| | 0 | 0 | • | 0 | • | 0 |
| Infants | \circ | _ | _ | • | • | 0 |
| Infants Age 1- 12 | 0 | 0 | • | | _ | 0 |
| | 0 | 0 | 0 | O | 0 | |
| Age 1- 12 | _ | _ | _ | O O | 0 | 0 |
| Age 1- 12 Age 13 - 17 | 0 | 0 | 0 | _ | _ | 0 |
| Age 1- 12 Age 13 - 17 Age 18 - 44 | 0 | 0 | 0 | 0 | 0 | _ |
| Age 1- 12 Age 13 - 17 Age 18 - 44 Age 45 - 64 | 0 | 0 | 0 | 0 | 0 | 0 |

8. In your opinion, what areas need additional education or attention in our community? (Check all that apply) a) Abuse / Violence i) Mental Illness q) Sexually Transmitted Diseases b) Aging (Dementia) r) Suicide i) Neglect c) Alcohol k) Nutrition s) Teen Pregnancy d) Alternative Medicine I) Obesity t) Tobacco Use e) Child Care m) Ozone u) Uninsured / Underinsured f) Chronic Diseases n) Pain Management v) Vaccinations g) Family Planning / Birth Control o) Poverty w) Water Quality h) Lead Exposure p) Preventative Healthcare x) Wellness Education Other (please specify) **PART II: YOUR HEALTH PRACTICES** 9. In general, how would you best describe your health? (Choose one) O Very Good O Good ○ Fair O Very Poor 10. Compared to a year ago, how would you rate your overall health now? O About the same O Much better than a year ago Much Worse than a year ago 11. Does your household have a provider you use for primary care? Yes O No If Yes, Please give Physician's name / Specialty / City 12. Have you had a physical in the past 12 months? If no, why not? (Be specific) 13. Check which health practices you follow: (Check one box per row) N/A Yes No 0 If over 50, have you had a colonoscopy? 0 0 If male over 40, do you have annual 0 0 prostate exams? If female over 30, do you have annual 0 0 0 mammograms? If female, do you have a pap smear 0 0 0 every other year? 0 Do you get 2.5 hours a week of 0 0 Moderately intense physical activity?

| | | Are you: | | | | |
|---|----------|--|--|---------------------|--|--|
| | Yes | | No | N/A | | |
| a) Eating right (Daily5+servings-fruits/veg/wheat)? | | | • | 0 | | |
| b) Using tobacco products weekly? | | | O | | | |
| c) Exercising 2-3 times weekly? | • | | O | 0 | | |
| d) Consuming alcohol (more than 1 drink daily)? | | | 0 | 0 | | |
| e) Receiving an annual flu shot? | 0 | | 0 | 0 | | |
| art III: A LITTLE MORE A | BOUT Y | DU | | | | |
| 5. What is your age? | | | | | | |
| Q Under 18 Q 18 - 44 | | Q 45 - 64 | () 65 - 74 | Over 7 | | |
| 6. Your gender? | | | | | | |
| ○ Male ○ Female | | | | | | |
| 7. How would you identify ye | ourself? | | | | | |
| O a) Caucasian / White American | | O d) American Indian / Native Alaskan | | | | |
| O b) African American / Black American | | O e) Asian American / Pacific Islander | | | | |
| O c) Latino / Hispanic American | | Of) Multicultural / Multiracial | | | | |
| Other (please specify) | | | | | | |
| | | | | | | |
| 8. How would you describe y | our hous | ehold? | | | | |
| O Single | | | Married with children no longer at home | | | |
| Q Married | | | O Divorced | | | |
| Married with children at home | | | Other | | | |
| 9. Regarding your health ins | urance c | overage. v | what type of health co | verage is vou | | |
| primary plan? (Choose one) | | 3 , | | , | | |
| O Private Insurance you purchased | | | O Covered by Employer (employer pays total cost) | | | |
| O Private Insurance you purchased | | | O Covered by Employer (you & employer share cos | | | |
| O Private Insurance you purchased Medicare | | | O Covered by Employer (you & | employer share cost | | |
| | | | O Covered by Employer (you & O No Coverage (Uninsured) | employer share cost | | |

Thank you. Please return completed survey with enclosed business reply envelope.

CHNA Report contact:

Shannon Cates
Shawnee Mission Medical Center
9100 W. 74th Street
Shawnee Mission, KS 66204

Phone: 913-676-2000