

Become a Fundraiser

How do I join?

STEP ONE: Register for your Fundraiser - Complete

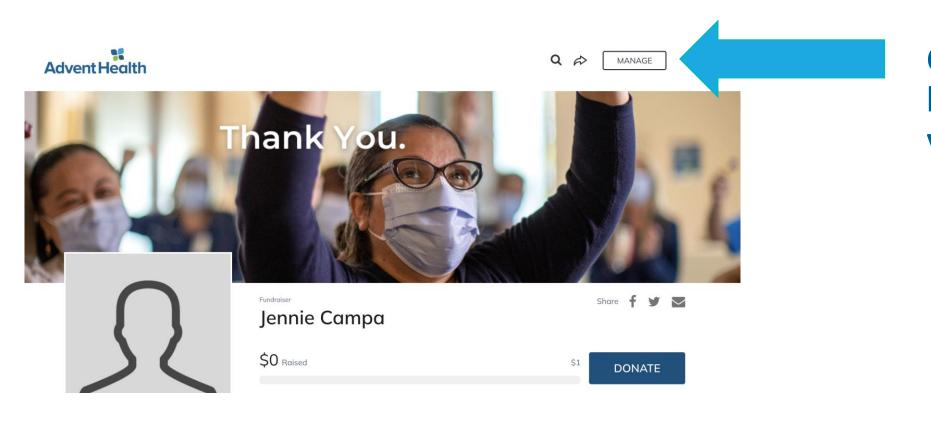
STEP TWO: Personalize

your Fundraiser

STEP THREE: Share your

Fundraiser



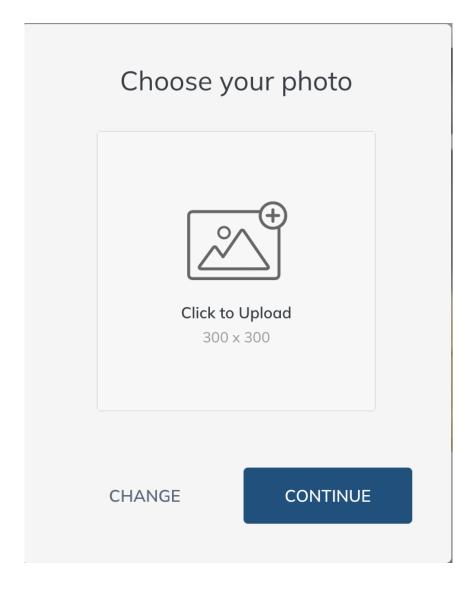


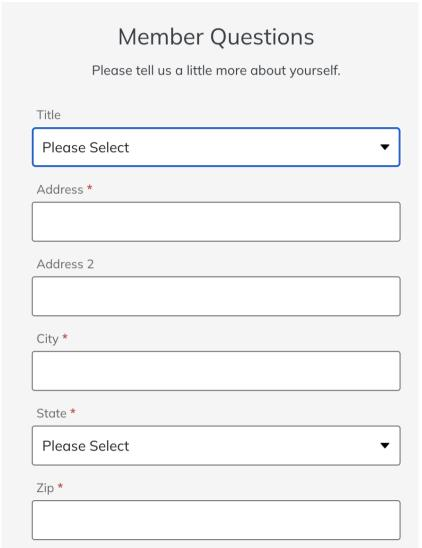
Click "manage" to begin personalizing your fundraiser.

Create your own short link to share with your community.



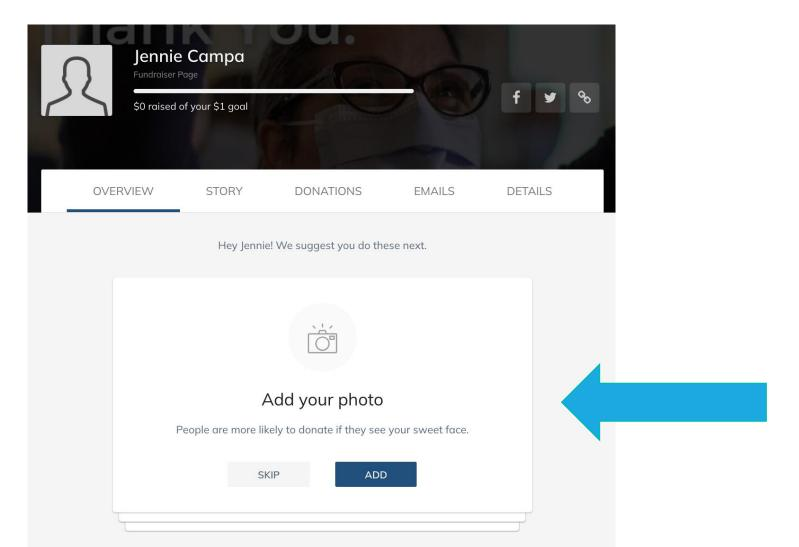
Set your	Fundraising Page's Short URL (optional)
https://giv	e.adventhealth.com/ExampleShortUrl
Start t	yping
☐ It's o	kay to contact me in the future.
	FINISH





Choose a photo and fill out your profile information.

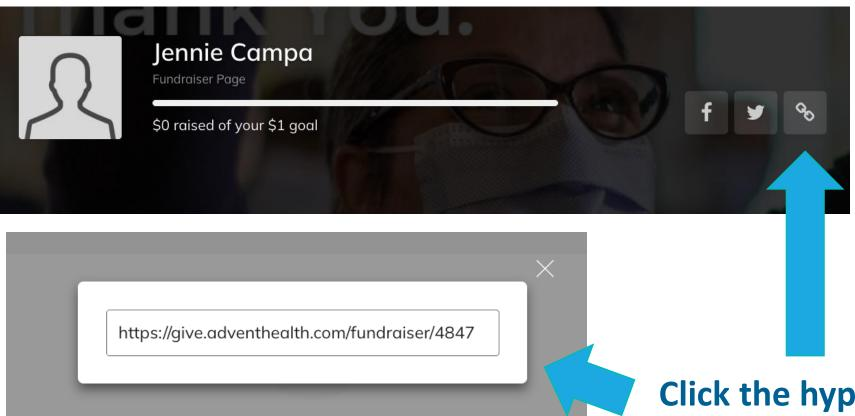




Complete the suggestion cards to finish personalizing your fundraiser.

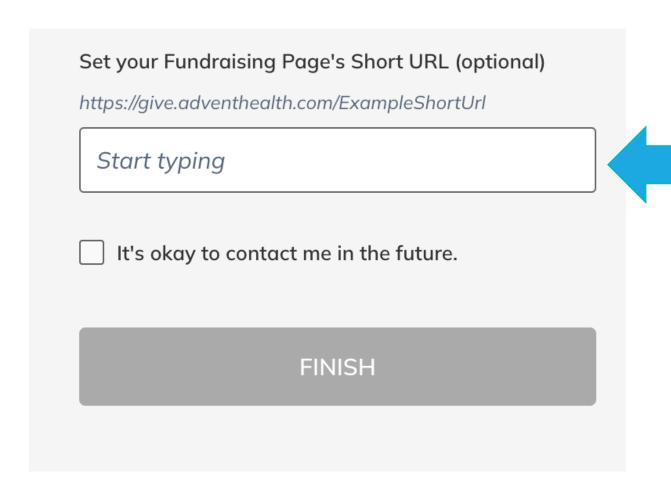
We recommend including a photo, your story, and starting your fundraiser with your own donation.

STEP THREE: Share your fundraiser



Click the hyperlink icon to access the custom link for your fundraiser and select "copy"

STEP THREE: Share your fundraiser



OR you can use the custom short link to share with your friends and family.

STEP THREE: Share your fundraiser



Copy the link to your fundraiser and share on social media (LinkedIn, Facebook, etc)



Encourage friends, family, and others in the community to donate to your fundraiser or start their own.



Share the link you created: http://give.adventhealth.com/ExampleshortUrl