Castle Rock Adventist Hospital

2022 COMMUNITY HEALTH NEEDS ASSESSMENT

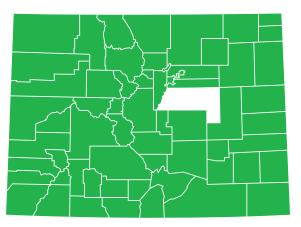


AT A GLANCE: Castle Rock Adventist Hospital

AREA SERVED: DOUGLAS AND ELBERT COUNTIES

PRIORITIES:





Zip Codes: 80101, 80104, 80107, 80108, 80109, 80116, 80117, 80118, 80124, 80125, 80126, 80129, 80130, 80131, 80134, 80135, 80138, 80163, 80830, 80832, 80835

Food Security

WHY ARE THESE PRIORITIES?

Mental Health: Mental Health: In Douglas and Elbert Counties, suicide and depression rates remain high.

Primary Care: Elbert County has healthcare provider shortage designations in primary care. The geographic scope of our service area and limited public transportation can be challenging.

Substance Use: Substance abuse rates have not improved in the last three years.

Food Security: Although food security has improved, the cessation of benefits and extra services during the COVID pandemic, means that this is likely to worsen again in 2022.

These identified priority areas of need will be addressed through developing a community health implementation plan in collaboration with our community partners to be published in November 2022.



Castle Rock Adventist Hospital

TABLE OF CONTENTS

Mission, Vision and Values
Executive Summary 5
Our Services, History and Community 11
Our Approach 15
Health in Our Community
Conclusion 24
Appendices

OUR MISSION, OUR VISION, AND OUR VALUES

Mission	We extend the healing ministry of Christ by caring for those who are ill and by nurturing the health of the people in our communities.	
Vision	Every community, every neighborhood, every life – whole and healthy.	
Values	<section-header>CompassionRespectIntegritySpiritualityStewardshipImaginationExcellence</section-header>	
	magnetic centura	

Executive Summary

The purpose of this CHNA is to identify and prioritize significant health needs of the community served by Castle Rock Adventist Hospital. The priorities identified in this report help to guide the hospital's community health improvement programs and community benefit activities, as well as collaborative efforts with other organizations that share a mission to improve health. This report meets the requirements of the Patient Protection and Affordable Care Act that not-for-profit hospitals conduct a CHNA at least once every 3 years.

The hospital's dedication to engaging with the community, assessing priority needs, and helping to address them with community health program activities is in keeping with its mission. This process presents an opportunity for Castle Rock Adventist Hospital to fulfill our commitment to our organizational mission to "extend the healing ministry of Christ by caring for those who are ill and by nurturing the health of the people in our communities."

INPUT OF PUBLIC HEALTH AND COMMUNITY STAKEHOLDERS

Castle Rock Adventist Hospital collaborated with Douglas and Elbert County Public Health Departments to inform our Community Health Needs Assessment Steering Committee as these public health departments cover the hospital service area. Each public health department shared their current community health priorities to inform the decision of our Steering Committee. Castle Rock Adventist Hospital associates also participated in this process through meeting participation. We have aligned strategies with our public health departments and community to ensure greater movement toward the same goals and complementary efforts. In addition to local partnerships, Centura Health sits on the Metro Denver Partnership for Health, a partnership between nonprofit hospitals, Metro Denver public health departments, Regional Accountable Entities and Human Services departments to align community health efforts across the seven-county region, of which Douglas County is a part.

Castle Rock Adventist Hospital received input from community-based organizations focused on health and social determinants of health regarding medically underserved, low-income and minority populations in the service area. Organizations were identified based upon their connection with the community, including those serving people who are medically underserved and at greater risk of poor health and those organizations with influence on overall health in the community. Stakeholders provided input based upon quantitative and qualitative data to rank and prioritize health issues and to identify community assets and gaps. Appendix B contains a list of public agencies and community organizations that collaborated with us in this process.

SERVICE AREA DEFINITION

To define Castle Rock Adventist Hospital's service area for the CHNA, we followed a process focused on ensuring that the defined service area was inclusive of medically underserved, low-income and minority populations in the geographical areas from which the hospital draws its patients. We considered four factors:

- Opportunities to viably expand outreach of programs to medically underserved populations
- Inpatient admissions
- Coverage of the County by another Centura facility
- Opportunities for collaboration among facilities and with community-based organizations

The counties of Douglas and Elbert were considered as the service area. This includes zip codes: 80101, 80104, 80107, 80108, 80109, 80116, 80117, 80118, 80124, 80125, 80126, 80129, 80130, 80131, 80134, 80138, 80830, and 80835.

PROCESS AND METHODS USED TO CONDUCT CHNA

QUANTITATIVE AND QUALITATIVE DATA COLLECTION:

We began the data collection process by selecting quantitative indicators for analysis. Our Data and Informatics department was utilized throughout the quantitative data collection process. This department compiled data from the US Census, the Behavioral Risk Factor Surveillance System, the CDC, the National Vital Statistics System, and the American Community Survey, among others. Specific health indicator data were selected, including community demographic information, behavior and environmental health drivers and outcomes indicators, as well as coverage, quality, and access data. These indicators were selected because they most accurately describe the community in terms of its demographics, disparities, population, and distinct health needs. We engaged our community by presenting these quantitative data to inform the process of identifying and prioritizing significant health needs.

PRIORITIZATION PROCESS:

Castle Rock Adventist Hospital collaborated with both Douglas and Elbert County public health departments to review the qualitative and quantitative health data to prioritize health needs in our communities. This committee was made up of both hospital staff and community stakeholders. The committee engaged in the following efforts to develop recommendations for the top health needs of the region:

- Conducted an environmental scan of Douglas and Elbert Counties to determine health needs
- Reviewed qualitative and quantitative data and provided insight
- Learned about top health concerns from residents and community leaders

The committee reviewed data, discussed and identified the top community health needs based on the qualitative and quantitative data received. Key considerations in prioritizing CHNA health needs included:

- The Size of the Health Problem as compared to the Colorado benchmark
- The Seriousness of the Health Problem on a scale from "very serious" to "not serious"
- Alignment of the Problem with efforts in the community and hospital and health system strengths

The committee ultimately reached consensus regarding the health needs that should be prioritized for the CHNA provided their recommendations to Castle Rock Adventist Hospital.

PRIORITIZED DESCRIPTION OF HEALTH NEEDS AND POTENTIAL RESOURCES

When we look at community health needs, we use a model that looks to address both immediate health problems and concerns and then considers how we can affect the root causes of these health problems. Additionally, we looked at differences in health by different socio-demographics to identify any health inequities. Utilizing this data helps us to focus efforts on those who experience inequities in care. Appendix A includes the sources of data used for our CHNA process.

For Castle Rock Adventist Hospital, the community prioritized needs of: Mental Health, Access to Primary Care, Substance Use and Food Security.

Prioritized Need: Mental Health

In Douglas and Elbert counties, suicide and depression rates remain high. 75.7 per 100,000 patients were hospitalized in the ED for suicidal ideation and attempts. 1249.7 per 100,000 patients were hospitalized fro other mental health problems. 16.3 per 100,000 population completed suicide in 2020. Rates of postpartum depression are rising as well. Stigma surrounding mental illness in our communities also prevents patients from seeking out care due to fear. There is a tension between immediate care and prevention that needs to be considered. It was very clear that Douglas and Elbert Counties have different types of resources. Additional research regarding Elbert County resources will be done during the CHIP process.

Potential resources in the community identified included the following:

- Douglas County has many strong collaboratives through which mental health is addressed, including Douglas County Mental Health Initiative, Douglas County Suicide Prevention Alliance, and efforts to coordinate mental health care throughout the county
- Douglas County Public Health has prioritized mental health within the newly established Community Health Assessment
- Doctors Care provides integrated care for patients
- Mental Health First Aid training available through several organizations
- Castle Rock Adventist Hospital staff training (Zero Suicide, Alternatives to Opioids)
- Improving behavioral health service with Behavioral Health technician pilot program and expanding Integrated Behavioral Health in primary care clinics
- Douglas County School District has many programs to address mental health among students
- Stigma reduction efforts are occurring through Metro Denver Partnership for Health to reduce stigma so people access care early and connect to build social cohesion

Prioritized Need: Access to Primary Care

In Douglas and Elbert Counties, the community feels as though it is difficult to access primary care due to the location in relation to the majority of care and transportation presenting challenges. There are 0.65 primary care physicians per 1,000 residents. Elbert County has healthcare provider shortage designations in primary care. The barriers to accessing limited care prevents people from receiving care before it becomes urgent or emergent.

Potential resources in the community identified included the following:

- Federally Qualified Health Centers and non-Federally Qualified Health Centers provide care in these communities
- Primary care networks are expanding within this service area
- The Hospital Transformation Program establishes systems through which people are connected to a primary care physician upon hospital discharge
- Enrollment assistance into health coverage programs through Centura Health and through community partners
- The community feels this is an important area of focus

Prioritized Need: Substance Abuse

Douglas and Elbert Counties report that substance use has increased over the past three years and is important to address along with mental health. Adult smoking is 10.9% and excessive drinking is 20.8%. The community is experiencing an increase since the pandemic, as well.

Potential resources in the community identified include the following:

- Centura Health has implemented the Alternatives to Opioids program within the hospital
- The Hospital Transformation Program will screen people for substance use disorder and refer them to available resources
- Mental health centers and substance use treatment centers provide services to community members and wait times
- Resources in the community are available to provide substance abuse services
- Douglas County is coordinating care for people so that they can access the appropriate resources at the appropriate time

Prioritized Need: Food Security

Although food security has improved, the cessation of benefits and extra services during the COVID pandemic, means that this is likely to worsen again in 2022. The community would like to continue existing efforts to ensure families have access to healthy foods and enough to eat.

Potential resources in the community identified included the following:

- Hunger Free Colorado, Colorado's anti-hunger leading organization, is available to connect people experiencing food insecurity with available resources in the community, including enrollment assistance into SNAP/WIC
- Blueprint to End Hunger Colorado coalition is working to increase local food stores' acceptance of SNAP and WIC benefits especially in food deserts, improve enrollment practices into SNAP and WIC and ensure food systems support people experiencing hunger
- Nourish Colorado is working to increase farm and grocery retail acceptance of Double Up Food Bucks
- Screening for food insecurity at Castle Rock Adventist Hospital and clinics with referral to resources through United Way 211
- Nonprofit organizations in the community connect people experiencing hunger to available immediate resources and support them on a path to self-sufficiency
- Food pantries within the community provide access to emergency food for community members

EVALUATION OF ACTIONS TO ADDRESS 2019 SIGNIFICANT HEALTH NEEDS

Prior areas of focus for the Castle Rock Adventist Hospital 2019 CHNA and some of the actions and progress to dates include the following:

Food Security

- Patient food security screening and referrals (327 people through 213 SNAP applications)
- Social needs screening projects with integration of United Way 2-1-1 resources into EMR
- Emergency food response to COVID-19
- Good Food Purchasing Program assessment of Centura system purchasing to move toward more locally produced foods
- Bilingual SNAP Outreach with Hunger Free Colorado assisted 21,336 households and resulted in 4,816 SNAP applications
- Nourish Colorado Partnership: Double Up Food Bucks Outreach to increase number and frequency of use (701 new sign ups and 10 new stores interested)
- Blueprint to End Hunger: Increase # Stores Accepting SNAP/WIC
- Castle Rock Adventist Hospital Community Garden
- SECOR Cares: Technology, Food Security, and Mobile Food Van

Behavioral Health

- Zero Suicide Framework, including training for staff
- ALTO Program
- Let's Talk Stigma Reduction Campaign reached over 2.5M people
- School Mental Health Community of Practice Virtual forum for school administrators and teachers to learn about mental health
- Initiated Mental Health Tech Recruitment & Training
- School Behavioral Health Inventory and Funding to Douglas County School District for GoZen Resiliency and Social Emotional Learning tool (4000 elementary/middle school students), Maintenance of Sources of Strength, SMARTS Executive Function Strategies (2400 elementary and 6000 middle school students)





Our Services, History and Community

EXPERT AND COMPASSIONATE CARE, HONORING AND RESPECTING PATIENTS AND THEIR FAMILIES.

Castle Rock Adventist Hospital opened in 2011 and continues to be the only hospital in Castle Rock. We offer advanced services in many specialties, allowing countless families to receive expert medical care close to home. Our comprehensive medical teams deliver high-quality outcomes and unparalleled patient satisfaction among a wide variety of medical specialties, services and programs.

At Castle Rock Adventist Hospital, our community has access to emergency care, heart and stroke care, outpatient services, breast care and our Birth Center. Services are also provided in sleep disorders, gastroenterology, diabetes and vein care.

Distinctive Services Noteworthy areas of care include:

• Emergency Care

- Level III Trauma Center
- Board-certified emergency physicians, specialty trained emergency nurses, trauma-trained surgeons, orthopedists and anesthesiologists
- Pediatric emergency care

• Orthopedics & Spine Care

- Award winning orthopedic care provided in sports medicine, spine care and joint replacement

• Stroke Care

- Primary Stroke Center

• Breast Care

- Genetic counseling is offered through the Women's Imaging Center
- 3D mammography is offered in Colorado's first Sensory Suite for a calming and inviting mammography experience
- Screening and diagnostic breast care is offered onsite

• Labor & Delivery/Postpartum

- Only Baby & Me model in the Denver Metro area to win Best Maternity Hospital in 2020 & 2021
- Resources from prenatal classes to delivery and lactation clinics
- Our LDRP suites have plenty of natural light and panoramic views of the Rocky Mountains

• Cardiac Care

- State-of-the-art Cardiac Catheterization Lab
- Significant radiation dose reduction to the patients and physicians

Outpatient Services

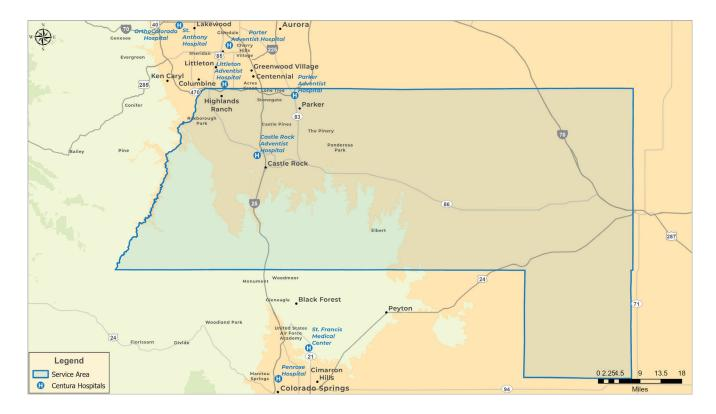
- Medical Imaging, including MRI, CT and X-Ray are located in facilities accredited by the American College of Radiology
- The Center for Rehabilitation is a one-stop-shop for physical and occupational therapy, and speech language pathology

Honors

In addition to being Joint Commission Accredited, Castle Rock Adventist Hospital is a Primary Stroke Center, designated by the Joint Commission's Gold Seal of Approval® and the American Heart Association/American Stroke Association's Heart-Check mark for Advanced Certification for Primary Stroke Centers, and is recognized as a Leapfrog Grade A Hospital and Top General Hospital, one of the most prestigious recognitions nationwide, for two consecutive years. We have implemented a higher standard of care for heart attack and stroke patients and have reached an aggressive goal of treating these patients to best practices as outlined by the American College of Cardiology/American Heart Association clinical guidelines and recommendations.

Castle Rock Adventist Hospital has been nationally recognized with the following awards:

- Leapfrog Top General Hospital 2020 & 2021
- Leapfrog Hospital Safety Grade A 2021
- Best Hospitals Women's Choice Award for Obstetrics, Emergency Care, Stoke Center, Outpatient Experience 2021
- Best of the Best Castle Rock Hospital 2020 & 2021
- US News High Performing Hospital
- CMS 4-Star Rating



POPULATION DEMOGRAPHICS IN CASTLE ROCK ADVENTIST HOSPITAL'S SERVICE AREA

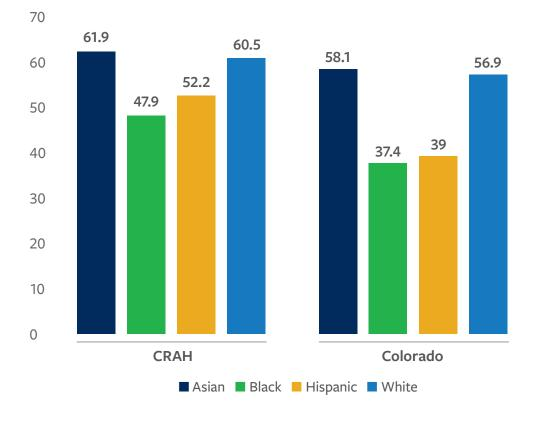
Race



Ethnicity

Non-Hispanic 91.1%	Hispanic 8.9%
---------------------------	----------------------

Median Household Income as Percent of 80th Percentile



Our Approach

INPUT OF PUBLIC HEALTH AND COMMUNITY STAKEHOLDERS

Castle Rock Adventist Hospital collaborated with Douglas and Elbert County Public Health with their representation on our Steering Committee. In addition to serving on our Steering Committee, we agreed with the public health departments to align community-based efforts in order to avoid duplication and address community health holistically. We have intentionally aligned strategies, as applicable, to ensure greater movement toward same goals and complementary efforts. In addition to the partnerships with local public health departments, Centura Health sits on the Metro Denver Partnership for Health, a partnership between nonprofit hospitals and public health departments to align efforts across the seven-county region.

Our hospital Steering Committee is comprised of public health, organizations in the community representing the broad interest of our community and hospital team members. Please see Appendix B for a list of Castle Rock Adventist Hospital's Steering Committee members. Our Steering Committee:

- Reviewed the quantitative data and provided insight
- Prioritized health needs using the Centura Health prioritization method

Our Steering Committee met to rank and prioritize health needs, assets and gaps. All stakeholders were invited to the meetings, which were held via Zoom at times accessible for community members and offering translation upon request. Additionally, we provided the data and a survey to over 40 community organizations and members to get additional feedback for those unable to join the Zoom meeting.

STAGE 1: SCANNING THE DATA LANDSCAPE

Using the 2019 Community Health Assessment as a template, data collection of existing measures commenced in November 2021 and spanned until January 2022. The Community Health team pulled existing data on 10 overarching areas including: population, the economy and employment, education, the built environment, physical environment, social factors, health behaviors and conditions, mental health, access, utilization and quality of health care, population health outcomes, as well as leading causes of death. Additional measures in each of these areas that were linked to the social determinants of health were also collected and categorized by the five Healthy People 2030 SDOH domains. Existing data came from a variety of sources including the U.S. Census Bureau, the Center for Disease Control and Prevention's (CDC) Behavioral Risk Factor Surveillance System (BRFSS), and the Colorado Department of Public Health and Environment (CDPHE). Limitations involved lack of real-time data and limited data sets available for county-level data. Appendix A summarizes the data used.

STAGE 2: DELVING INTO THE DATA TO IDENTIFY SIGNIFICANT HEALTH NEEDS

Using the 2019 Community Health Assessment as a template, data collection of existing measures commenced in November 2021 and spanned until January 2022. The Community Health team pulled existing data on 10 overarching areas including: population, the economy and employment, education, the built environment, physical environment, social factors, health behaviors and conditions, mental health, access, utilization and quality of health care, population health outcomes, as well as leading causes of death. Additional measures in each of these areas that were linked to the social determinants of health were also collected and categorized by the five Healthy People 2030 SDOH domains. Existing data came from a variety of sources including the U.S. Census Bureau, the Center for Disease Control and Prevention's (CDC) Behavioral Risk Factor Surveillance System (BRFSS), and the Colorado Department of Public Health and Environment (CDPHE). Limitations involved lack of real-time data and limited data sets available for county-level data. Appendix A summarizes the data used.

STAGE 3: PROCESS TO PRIORITIZE HEALTH NEEDS

The Centura Health prioritization method was adapted from the *Hanlon Method for Prioritizing Health Problems*. First, members individually ranked each identified need against the size of the problem, the seriousness of the problem and how much the need aligned with the community's efforts and Centura Health and Castle Rock Adventist Hospital's efforts and strengths. These scores were averaged and summed to identify the health needs in order of priority.

Castle Rock Adventist Hospital identified four needs as priority areas that we have the ability to impact. These include:

- Mental Health
- Access to Primary Care
- Food Insecurity
- Substance Use

ENGAGING OUR COMMUNITY TO UNDERSTAND AND ACT

We actively engaged our valued community members throughout the CHNA process. Douglas and Elbert County Public Health shared their insights from their community assessments and work. Additionally, community partners shared that which they are hearing within the communities. We determined it was best to use existing qualitative data rather

than asking communities similar questions more than one time due to the thorough nature of the work by our public health partners. Lastly, during our CHNA process, the State of Colorado launched the Hospital Transformation Program's Community and Health Neighborhood Engagement process, which focused on data collection to understand the priorities of those insured through Medicaid. This process includes ongoing focus groups and the evaluation of Medicaid data. These data were also considered in the finalization of our health priorities.



Health in Our Community

CASTLE ROCK ADVENTIST HOSPITAL

IDENTIFIED HEALTH NEEDS

A community health need is defined as either:

- A poor health outcome and its associated health drivers
- A health driver associated with a poor health outcome, where the outcome itself has not yet arisen as a need

We used a specific set of criteria to identify the health needs in our communities. Specifically, we sought to ensure that the identified needs fit the above definition, and that the need was confirmed by more than one indicator and/or data source. Finally, we determined that the indicators related to the health need performed poorly against either the Colorado state average or the Healthy People 2030 benchmark. We utilized the Centura Health Prioritization Method to determine our prioritized needs.

The health needs identified in this CHNA included:

- Mental Health
- Access to Primary Care
- Food Security
- Substance Use

Due to feedback during an annual Community Benefit meeting, we will consciously integrate health equity into all strategies to address these needs, as the community explained that health equity was a priority during that meeting.

PRIORITIZED HEALTH NEEDS

After careful consideration of the available quantitative and qualitative indicators and our Centura Health Mission, Vision, and Values, Castle Rock Adventist Hospital identified Mental Health, Access to Primary Care, Food Security and Substance Use as priority focus areas.

At Castle Rock Adventist Hospital, we are collectively unified by our Centura Health Mission: We extend the healing ministry of Christ by caring for those who are ill and by nurturing the health of the people in our communities. This Mission guides and inspires our shared desire to make a difference — one whole person and one healthy neighborhood at a time. We believe that our focus on Mental Health, Access to Primary Care, Food Security and Substance Use will have the greatest impact on our organizational commitment to whole person health.

PRIORITIZED NEED: MENTAL HEALTH

Both quantitative and qualitative data drove the prioritization of Mental Health for Castle Rock Adventist Hospital. The community health data that led to identification of Mental Health as a priority included that there are 989 Emergency Department hospitalizations per 100,000 population due to mental health and 74.5 due to suicide ideation. The percent of women with postpartum depressive symptoms has risen to 10.1 percent. The suicide rate is at 16.3 per 100,000 population.

Quantitative population health data was validated and strengthened by qualitative data. Mental health was identified as a priority within community conversations among our CHNA Advisory Committee and

conversations in the community. Mental health is a large concern due to the awareness of suicides. The recognition of the hidden mental health needs. The community emphasized this is a tough issue to address and believe in the importance of coordinating work to have an impact, with solutions spanning from prevention, stigma reduction, screening, and treatment.

Potential resources in the community to address mental health include the following:

• Douglas County has many strong collaboratives through which mental health is addressed, including Douglas County Mental Health Initiative, Douglas County Suicide Prevention Alliance, and efforts to coordinate mental health care throughout the county



- Douglas County Public Health has prioritized mental health within the newly established Community Health Assessment
- Doctors Care provides integrated care for patients
- Mental Health First Aid training available through several organizations
- Castle Rock Adventist Hospital staff training (Zero Suicide, Alternatives to Opioids)
- Improving behavioral health service with Behavioral Health technician pilot program and expanding Integrated Behavioral Health in primary care clinics
- Douglas County School District has many programs to address mental health among students
- Stigma reduction efforts are occurring through Metro Denver Partnership for Health to reduce stigma so people access care early and connect to build social cohesion

PRIORITIZED NEED: ACCESS TO ACCESS TO PRIMARY CARE

In Douglas and Elbert Counties, the community feels as though it is difficult to access primary care due to the location in relation to the majority of care and transportation presenting challenges. There are 0.65 primary care physicians per 1,000 residents. Elbert County has healthcare provider shortage designations in primary care. The barriers to accessing limited care prevents people from receiving care before it becomes urgent or emergent.

Potential resources in the community identified included the following:

• Federally Qualified Health Centers and non-Federally Qualified Health Centers provide care in these communities

- Primary care networks are expanding within this service area
- Enrollment assistance into health coverage programs through Centura Health and through community partners
- The community feels this is an important area of focus

PRIORITIZED NEED: FOOD SECURITY

According to Hunger Free Colorado, 1 in 3 people are struggling with hunger during the pandemic. A high cost of living exacerbates the gap between federal poverty guidelines and a living wage. In our service area, almost one in 10 people are food insecure. Blacks and Hispanics have greater rates of food insecurity at 14 and 13.4 percent, respectively.

Food insecurity means that someone is experiencing inconsistent access to adequate food. This could mean uncertain availability of nutritionally-adequate and safe foods or having to choose cheaper, nutrient-deficient, high-calorie, or processed foods due to the easy and cheap availability of those foods. Food-insecure populations may be at a higher risk of obesity and are more likely to experience stress. Data reviewed included the prevalence of food insecurity and the eligibility and enrollment rates into the Supplemental Nutrition Assistance Program (SNAP), an existing supplemental income program for purchasing food.

Congress made many temporary improvements to SNAP during the COVID-19 pandemic to take advantage of the program's ability to deliver benefits quickly in response to job and income losses, including by authorizing emergency allotments and certain eligibility and administrative changes. These changes have either already ended or will expire when the public health emergency ends. As of April 2022, about 40 states still issue emergency allotments, including Colorado. According to the Center on Budget and Policy Priorities, 10.1% of households were food insecure. 79% of eligible households participated in SNAP in 2018, and 65% of eligible workers participated.

Potential resources in the community to address food security include:

- Hunger Free Colorado, Colorado's anti-hunger leading organization, is available to connect people experiencing food insecurity with available resources in the community, including enrollment assistance into SNAP/WIC
- Blueprint to End Hunger Colorado coalition is working to increase local food stores' acceptance of SNAP and WIC benefits especially in food deserts, improve enrollment practices into SNAP and WIC and ensure food systems support people experiencing hunger
- Nourish Colorado is working to increase farm and grocery retail acceptance of Double Up Food Bucks

- Screening for food insecurity at Castle Rock Adventist Hospital and clinics with referral to resources through United Way 211
- Nonprofit organizations in the community connect people experiencing hunger to available immediate resources and support them on a path to self-sufficiency
- Food pantries within the community provide access to emergency food for community members

PRIORITIZED NEED: SUBSTANCE USE

Douglas and Elbert Counties report that substance use has increased over the past three years and is important to address along with mental health. Adult smoking is 10.9%, and teen vaping is rising, which leads to more use among adults. Excessive drinking is 20.8%, and it is believed this increased during the pandemic. In addition to these two drugs, there is also addiction to other drugs such as opioids. The social isolation and stress associated with the pandemic is believed to have increased substance use as a whole, and the community believes we

are just now beginning to see the impacts of this.

Potential resources in the community identified include the following:

- Centura Health has implemented the Alternatives to Opioids program within the hospital
- The Hospital Transformation Program will screen people for substance use disorder and refer them to available resources
- Mental health centers and substance use treatment centers provide services to community members and wait times



- Resources in the community are available to provide substance abuse services
- Douglas County is coordinating care for people so that they can access the appropriate resources at the appropriate time

IDENTIFIED HEALTH NEEDS NOT PRIORITIZED

We reviewed data across the spectrum of health outcomes and health behaviors. Seven health issues rose to the top in the following order: 1) Mental Health, 2) Access to Primary Care, 3) Intentional Injury, 4) Substance Use, 5) Access to Oral Health, 6) Health Equity, and 7) Food Security. We narrowed down our priorities as outlined below, recognizing we wanted to narrow our focus to increase intensity of efforts and associated outcomes.

IDENTIFIED HEALTH NEED NOT PRIORITIZED: INTENTIONAL INJURY

Intentional Injury was prioritized recognizing the impact of injuries such as suicide, homicide and violence. Through discussions with the Steering Committee, it was recognized that a focus on Mental Health and Substance Abuse would be a prevention strategy for Intentional Injury.

The Committee felt strongly that we address those issues that align closely with Intentional Injury, recognizing we could impact both with this common focus. We are, therefore, addressing Intentional Injury through prevention related to Mental Health and Substance Use.

IDENTIFIED HEALTH NEED NOT PRIORITIZED: ACCESS TO ORAL HEALTH

Access to Oral Health Care was identified as a priority, in alignment with access to primary care in that there are fewer services and transportation can be a barrier. While oral health is an important part of human health, there was not alignment with community efforts nor hospital efforts or capacity. We will monitor this over time and share with the community that this arose as an important health need.

IDENTIFIED HEALTH NEED NOT PRIORITIZED: HEALTH EQUITY

Differences in health outcomes among all of the health needs by race/ethnicity were evident when looking at the data. Not only was Health Equity identified as a priority during this process, but it also arose as a priority during one of our annual Community Benefit reports to the community. Centura Health has launched a Diversity, Inclusion and Social Justice Framework within our system of care. We will use this framework and consciously apply Health Equity into all strategies designed to address Castle Rock Adventist Hospital priorities.



Conclusion

EVALUATION

Progress since our last CHNA

At Centura Health and Castle Rock Adventist Hospital, we remain committed to advancing vibrant and flourishing communities. The CHNA helps fuel our caregivers to continuously engage with, understand, and contribute to whole person health in our shared neighborhoods. In FY21, Castle Rock Adventist Hospital provided over \$14.7 million in total community benefit.

Prior areas of focus for the Castle Rock Adventist Hospital 2019 Community Health Needs Assessment and the actions and progress to date include the following:

2019 PRIORITIZED NEED: FOOD SECURITY

Food Security

- Patient food security screening and referrals (327 people through 213 SNAP applications)
- Social needs screening projects with integration of United Way 2-1-1 resources into EMR
- Emergency food response to COVID-19
- Good Food Purchasing Program assessment of Centura system purchasing to move toward more locally produced foods
- Bilingual SNAP Outreach with Hunger Free Colorado assisted 21,336 households and resulted in 4,816 SNAP applications
- Nourish Colorado Partnership: Double Up Food Bucks Outreach to increase number and frequency of use (701 new sign ups and 10 new stores interested)
- Blueprint to End Hunger: Increase # Stores Accepting SNAP/WIC
- Castle Rock Adventist Hospital Community Garden
- SECOR Cares: Technology, Food Security, and Mobile Food Van

Behavioral Health

- Zero Suicide Framework, including training for staff
- ALTO Program
- Let's Talk Stigma Reduction Campaign reached over 2.5M people
- School Mental Health Community of Practice Virtual forum for school administrators and teachers to learn about mental health
- Initiated Mental Health Tech Recruitment & Training
- School Behavioral Health Inventory and Funding to Douglas County School District for GoZen Resiliency and Social Emotional Learning tool (4000 elementary/middle school students), Maintenance of Sources of Strength, SMARTS Executive Function Strategies (2400 elementary and 6000 middle school students)



EVALUATING OUR IMPACT FOR THIS CHNA


To assess the impact of our efforts in our communities, we remain dedicated to consistently evaluating and measuring the effectiveness of our implementation plans and strategies. Castle Rock Adventist Hospital will also track progress through implementation plans and community benefit reports.

IMPLEMENTATION STRATEGY

The CHNA allows Castle Rock Adventist Hospital to measurably identify, target, and improve health needs in our communities. From this assessment, we will generate an Implementation Strategy to carry out strategies for the advancement of all individuals in our communities. The Implementation Strategy will be completed by November 15, 2022.

COMMUNITY BENEFIT REPORTS

Every fiscal year, we publish our annual community benefit report that details our communities by county, their demographics, the total community benefit that we provided, and the community benefit services and activities in which we engaged. These reports are an important way to visualize the work we do in our communities and to show the programs and services we offer along with the number of people reached through them. We will continue to use these reports to track our progress with the CHNA implementation strategy because they clearly demonstrate the number of people reached through and services and the resources spent to achieve our goals.



FEEDBACK FROM PRIOR CHNAS

Castle Rock Adventist Hospital has not received any feedback on our previous Community Health Needs Assessment or Community Health Implementation Plan for FY20-22.

COMMUNITY FEEDBACK

We welcome feedback to our assessment and implementation plan. Any feedback provided on our plan is documented and shared in future reports. For comments or questions, please contact: David Martinez, Director of Mission Integration, at CRAHCommunitybenefit@centura.org

THANK YOU AND RECOGNITION

Our Community Health Needs Assessment is as strong as the partnerships that created it. It is through these partnerships that we were able to ensure we were leveraging the assets in our communities, getting the voices of those who are experiencing challenges with their health and social determinants of health and making a plan to which both the community and hospital are committed. Thank you to the following organizations which committed their time, talent and testimony to this process.

- Douglas County School District
- Town of Castle Rock
- Castle Pines Chamber of Commerce
- Denver Regional Council of Governments
- Doctors Care
- SECOR Cares
- Elbert County Public Health
- Douglas County Government
- Douglas County Housing Partners
- CRAH Team Members

APPENDIX A: DATA SOURCES

Additional Measures: Health Outcomes		
Measure	Source	Year(s)
Premature age-adjusted mortality	CDC WONDER mortality data	2013-2015
Infant mortality	Health Indicators Warehouse	2007-2013
Child mortality	CDC WONDER mortality data	2012-2015
Frequent physical distress	Behavioral Risk Factor Surveillance System	2015
Frequent mental distress	Behavioral Risk Factor Surveillance System	2015
Diabetes prevalence	CDC Diabetes Interactive Atlas	2013
HIV prevalence	National HIV Surveillance System	2013

Additional Measures: Health Behaviors		
Measure	Source	Year(s)
Food insecurity	Map the Meal Gap	2014
Limited access to healthy foods	USDA Food Environment Atlas	2010
Motor vehicle crash deaths	CDC WONDER mortality data	2009-2015
Drug overdose deaths	CDC WONDER mortality data	2013-2015
Insufficient sleep	Behavioral Risk Factor Surveillance System	2014

Additional Measures: Health Care		
Measure Source Year		Year(s)
Uninsured adults	Small Area Health Insurance Estimates	2014
Uninsured children	Small Area Health Insurance Estimates	2014
Health care costs	Dartmouth Atlas of Health Care	2014
Other primary care providers	CMS, National Provider Identification file	2016

Additional Measures: Social & Economic Factors		
Measure	Source	Year(s)
Disconnected youth	Measure of America	2010-2014
Median household income	Small Area Income and Poverty Estimates	2015
Children eligible for free or reduced price lunch	National Center for Education Statistics	2014-2015
Homicides	CDC WONDER mortality data	2009-2015
Firearm fatalities	CDC WONDER mortality data	2011-2015
Residential segregation—black/white	American Community Survey	2011-2015
Residential segregation—non-white/white	American Community Survey	2011-2015

Additional Measures: Demographics		
Measure	Source	Year(s)
Population	Census Population Estimates	2015
% below 18 years of age	Census Population Estimates	2015
% 65 and older	Census Population Estimates	2015
% Non-Hispanic African American	Census Population Estimates	2015
% American Indian and Alaskan Native	Census Population Estimates	2015
% Asian	Census Population Estimates	2015
% Native Hawaiian/Other Pacific Islander	Census Population Estimates	2015
% Hispanic	Census Population Estimates	2015
% Non-Hispanic white	Census Population Estimates	2015
% not proficient in English	American Community Survey	2011-2015
% Females	Census Population Estimates	2015
% Rural	Census Population Estimates	2010

HEALTH OUTCOMES		
Focus area	Measure	Source
Length of life	Life expectancy*	National Center for Health Statistics - Mortality Files
	Premature age-adjusted mortality*	National Center for Health Statistics - Mortality Files
	Child mortality*	National Center for Health Statistics - Mortality Files
	Infant mortality	National Center for Health Statistics - Mortality Files
Quality of life	Frequent physical distress	Behavioral Risk Factor Surveillance System
	Frequent mental distress	Behavioral Risk Factor Surveillance System
	Diabetes prevalence	United States Diabetes Surveillance System
	HIV prevalence	National Center for HIV/AIDS, Viral Hepatitis, STD, and TB Prevention

HEALTH BEHAVIORS

Focus area	Measure	Source
Diet and	Food insecurity	Map the Meal Gap
Exercise	Limited access to healthy foods	USDA Food Environment Atlas
Alcohol and	Drug overdose deaths*	National Center for Health Statistics - Mortality Files
Drug Use	Motor vehicle crash deaths	National Center for Health Statistics - Mortality Files
Other Health Behaviors	Insufficient sleep	Behavioral Risk Factor Surveillance System

CLINICAL CARE		
Focus area	Measure	Source
Access to Care	Uninsured adults	Small Area Health Insurance Estimates
	Uninsured children	Small Area Health Insurance Estimates
	Other primary care providers	CMS, National Provider Identification

SOCIAL & ECONOMIC FACTORS		
Focus area	Measure	Source
Education	High school graduation	EDFacts
	Disconnected youth	American Community Survey, 5-year estimates
	Reading scores*+	Stanford Education Data Archive
	Math scores*+	Stanford Education Data Archive
Income	Median household income*	Small Area Income and Poverty Estimates
	Children eligible for free or reduced price lunch	National Center for Education Statistics
Family and Social Support	Residential segregation - Black/White	American Community Survey, 5-year estimates
	Residential segregation - non-White/White	American Community Survey, 5-year estimates
Community	Homicides	National Center for Health Statistics - Mortality Files
Safety	Suicides*	National Center for Health Statistics - Mortality Files
	Firearm fatalities*	National Center for Health Statistics - Mortality Files
	Juvenile arrests+	Easy Access to State and County Juvenile Court Case Counts

PHYSICAL ENVIRONMENT

Focus area	Measure	Source
Housing and Transit	Traffic volume	EJSCREEN: Environmental Justice Screening and Mapping Tool
	Homeownership	American Community Survey, 5-year estimates
	Severe housing cost burden	American Community Survey, 5-year estimates
	Broadband access	American Community Survey, 5-year estimates

Demographics					
Focus area	Measure	Source			
All	Population	Census Population Estimates			
	% below 18 years of age	Census Population Estimates			
	% 65 and older	Census Population Estimates			
	% Non-Hispanic Black	Census Population Estimates			
	% American Indian & Alaska Native	Census Population Estimates			
	% Asian	Census Population Estimates			
	% Native Hawaiian/Other Pacific Islander	Census Population Estimates			
	% Hispanic	Census Population Estimates			
	% Non-Hispanic White	Census Population Estimates			
	% not proficient in English	American Community Survey, 5-year estimates			
	% Females	Census Population Estimates			
	% Rural	Census Population Estimates			

APPENDIX B: COMMUNITY HEALTH NEEDS ASSESSMENT STEERING COMMITTEE

- Douglas County School District
- Town of Castle Rock
- Castle Pines Chamber of Commerce
- Denver Regional Council of Governments
- Doctors Care
- SECOR Cares
- Elbert County Public Health
- Douglas County Government
- Douglas County Housing Partners
- CRAH Team Members

APPENDIX C: DATA PRESENTED



Welcome and Introductions

Jeremy Pittman, CEO of Castle Rock Adventist Hospital Mike Goebel, CEO of Parker Adventist Hospital David Martinez, Director of Mission Integration, Castle Rock Adventist Hospital

Leeroy Coleman, Director of Mission Integration, Parker Adventist Hospital Monica Buhlig Group Director, Community Health

After each section, we will pause for Q&A.

To ask a question, please use the Reactions Tab to raise your hand, and we will call on you to unmute.

POLLINATION:





Centura Health Overview

Centura Health connects individuals, families and neighborhoods across Colorado and western Kansas with more than 6,000 physicians and 21,000 of the best hearts and minds in health care.

Through our 17 hospitals, two senior living communities, neighborhood health centers, physician practices and clinics, home care and hospice services, and Flight for Life Colorado, our caregivers make the region's best health care accessible.

Agenda

- Our Healthcare System
- Community Health Priorities: Living Our Mission
- Hospital Transformation Program Updates
- Community Health Needs Assessment: Where we are headed



- Jeremy Pittman, Chief **Executive Officer**
- Devin Bateman, MD, **Chief Medical Officer**
- Audrey Pasvogel, Director of Human
- Resources • Lisa Hinton, Director of Business
 - Development

• Leanne Naso, Chief

- **Financial Officer** • Andrea Narvaez, Chief
- Nursing Officer

Who we are and why we matter

OUR MISSION:

We extend the healing ministry of Christ by caring for those who are ill and by nurturing the health of the people in our communities

OUR VISION:

Every community, every neighborhood, every life - whole and healthy



"I want to make a difference." David Archuleta, RN



Executive Officer • Devin Bateman, MD, **Chief Medical Officer**

• Mike Goebel, Chief

Operating Officer • Erin Ward, Chief



Parker Adventist Hospital: A Cornerstone of Care in This Community

Parker Adventist Hospital, located at E-470 and Parker Road, offers leading medical experts, cutting edge technology and a broad array of clinical services. We are committed to excellence in health care. Ranked among the top hospitals in the nation for patient satisfaction, Parker Adventist Hospital performs complex spine surgery along with weight-loss, orthopedic and joint replacement surgery. We have a Level II Trauma Center and are a designated primary stroke center. We also provide high-risk pregnancy care and deliver babies as young as 28 weeks. As a regional medical center, we offer the medical care you need, close to home.



Board Members, Parker Adventist Hospital

Dan Enderson, Board Chair

Chris Hillier Joni Johnson-Powe Beth Martin Chris Miller Darren Boe, MD Simone Ross Brian Taylor Bonnie Thomas Chanelle Watson Dr. Chris West Tim White ~

Community Benefit Fiscal Year 2021 Parker Adventist Hospital: \$30.9 Million $\int_{S_{2}}^{0} \int_{S_{2}}^{0} \int_{S_{2}$

Board Members, Castle Rock Adventist Hospital

Dan Enderson, Board Chair Carole Murray Stefen Ammon, MD David Archibald, MD Marcy Blair Rex Corr, EdD Rick Egitto

Jim Folkestad Devang Patel, MD Anthony Sanchez, MD John Sieber Carletta Steward, EdD Susan Thayer Melissa Zart, MD



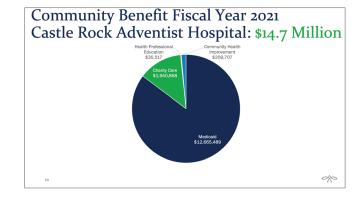


Castle Rock Adventist Hospital: A Cornerstone of Care in This Community

Castle Rock Adventist Hospital opened in 2011 and continues to be the only hospital in Castle Rock. We offer advanced services in many specialties, allowing countless families to receive expert medical care close to home. Our comprehensive medical teams deliver high-quality outcomes and unparalleled patient satisfaction among a wide variety of medical specialties, services and programs.

At Castle Rock Adventist Hospital, our community has access to emergency care, heart and stroke care, outpatient services, breast care and our Birth Center.







FY20-22 Community Health **Implementation Plan: Behavioral Health**

GOALS

- 1. Reach 80% of school-aged youth with social cohesion/resiliency strategy
- 2. Increase capacity of our community to support behavioral health needs through increased awareness and reduced stigma of behavioral health
- 3. Increase people reporting access to behavioral health services by 40%

FY20-22: System Accomplishments

Behavioral Health

- Zero Suicide Framework within all hospitals, including training for staff
- Design and Policy • ALTO Program within all hospitals Patient food security screening and referrals (327
- o Let's Talk Stigma Reduction Campaign
- o School Mental Health Community of Practice-Virtual forum for state's school administrators and teachers to learn about mental health- training & support
- o Mental Health Tech Recruitment & Training
- people through 213 SNAP applications) Social needs screening projects with integration of United Way 2-1-1 resources into EMR Emergency food response to COVID19

o Blueprint to End Hunger Partnership: Program

Food Security

- Local food production: Community Supported Agriculture, Community Gardens and Farm Box
- o Good Food Purchasing Program assessment of Centura system purchasing

FY21: Access to Healthy, Affordable Food Progress

- o SNAP Outreach with Hunger Free Colorado
- 730 PEAK eligibility; 1300 Users of Food Resource Map; 7100 new users to COFood Finder.org • 21,336 households assisted
- 4,816 SNAP applications completed
- ${\scriptstyle \circ}$ National Wester Center FarmBox (vertical hydroponic farm unit)placement as education tool for local Focus Points Family Resource Center
- o Nourish Colorado Partnership
- Double Up Food Bucks Outreach to increase number and frequency of use (701 new sign ups)
- Increase stores offering offering Double Up Food bucks (10 stores with interest)
- o Blueprint to end Hunger: Increase # Stores Accepting SNAP/WIC (7 anticipated)
- o Castle Rock Adventist Hospital Community Garden
- o SECOR Cares: Technology, Food Security, and Mobile Food Van

A Response to Community: Health Equity

Community Benefit Engagement in 2020: Prioritize Health Equity Released \$1M Request for Proposals in FY21

FY22 Grantees

21

- o Brother Jeff's Cultural Center
- o Catholic Charities of Colorado o Center for African American Health
- o Chanda Plan Foundation
- o Cleo Parker Robinson Dance
- o Coal Creek Meals on Wheels
- o Community Food Share
- o Finney County Community Health Coalition
- o Heart Mind Connect

OHomeward Pikes Peak oInternational Rescue Committee oPosada oProject Worthmore oRose Andom Center oSecond Chance through Faith oSide by Side oSolid Rock Community Development oThe Place **OVeterans Community Project** No

FY20-22 Community Health **Implementation Plan:** Access to Healthy Affordable Food

- Increase number of produce sites that accept SNAP and WIC by 20%
- 2. Decrease number of food deserts by 20%
- 3. Decrease number of community members eligible but not enrolled in SNAP by 60%
- 4. Increase use of locally sourced, healthy affordable foods within Centura Health by 50\%

FOOD AVAILABILITY FOOD USE FOOD ACCESS

FY21: Behavioral Health Progress

- o Let's Talk Stigma Reduction Campaign
- COVID modified: 2.5M Impressions
- LatinX and Black Community Ambassador Programs (42 messaging events) $_{\odot}$ School Behavioral Health Inventory and Gap Funding
- Maintenance of Sources of Strength
- GoZen Resiliency and SEL tool (4000 elementary/middle school students) • SMARTS Executive Function Strategies (2400 elementary and 6000 middle school students)
- o Christmas Store for FRL-Eligible Youth and Families

A Response to COVID-19 that

rom 200 vaccines to 500 vaccines

cines weekly

Pop-Up Equity Clinics
 Events ranging from 200

Supporting 3,000

• 17 Hospital Vaccine Locations

19 Ambulatory Clinics
 Supporting 13,000 vaccines weekly

• 2 Mass Vaccine State Clinics

• 1 Mass Vaccine Federal Clinic

Serves Our Communities' Needs

2 mass valchie 3 and Chinks – Dick's Sporting Goods Park in Commerce City Sunday-Thursday | 9 a.m. to 5 p.m. | Supports 15,000 vaccines weekly – Broadmoor World Arena in Colorado Springs – Friday-Monday | 10 a.m. to 6 p.m. | Supports 24,000 vaccines weekly

Colorado State Fairgrounds in Pueblo 7 days a week | 8 a.m. to 6 p.m. | Supports 21,000 vaccines weekly

o Douglas County Mental Health Coalitions







Program Updates

What's been done:

- Community and Health Neighborhood Engagement (CHNE) initial reports
- ✓Applications submitted and approved
- ✓Implementation plans submitted and approved
- ✓Technical gap analysis and needs assessment
- ✓ Begun work on operational and technical implementation

What's next:

- Data submission for COVID year data (October 2020 – September 2021) due March 2022
- Considered a "dress rehearsal"
- Ongoing work on quarterly action plans operational and technical
- Ongoing community engagement

HTP Update: Hospital-Specific Measures Parker

- Statins for Stroke Pts.- Identified technology updates required for increased compliance
- 30-Day Readmissions Specific Readmission Prevention Goals for HTN, Asthma, COPD, Heart Failure, and Diabetes -Risk tools evaluated and being adapted
- Pregnant and postpartum depression screening- Identified Edinburgh Depression Scale and administration method
- Medication prescriptions for Opioid Use disorder in the ED- Formal meetings with community partners
- **Castle Rock** • Statins for Stroke Pts.- Identified technology updates required for increased compliance • Pregnant and postpartum
- depression screening- Identified Edinburgh Depression Scale and administration method.





Hospital Transformation Program

- Quality improvement program specifically for Medicaid patients
- The State of Colorado has asked hospitals to focus on improving the health of people who have Medicaid insurance and to work on reducing Medicaid costs
- · Community engagement is a key component of our work



HTP Update: System Measures

Measures

- Screening for Social Needs- Completed platform for United Way 211
- Behavioral Health- RAE agreements on populations of focus • Alternatives to Opioids- Updated patient
- education/informational flyer
- Hospital Index (Improving Care Quality and Reducing **Cost)**- First LEAN Project delayed due to COVID survey. Other work continues
- Length of Stay- On hold for first six months of program
- **Readmissions** Risk tools evaluated and being adapted

Request for Feedback

- 1. Are these still your community's concerns?
- 2. Is there anything the hospital should be doing differently to address these concerns?
- 3. Would you like to be involved?
- 4. Questions for us?


Identifying Local Needs: Performing Community Health Needs Assessment (CHNA)

- IRS requirement of all non-profit hospitals
- Every three years Identify health needs within the community
- Centura Health Values in Action Through CHNA - Identify health needs important to community
- Identify areas that cannot be addressed by one organization alone and collaborate to address
- Leverage community strengths, fill gaps, catalyze transformative efforts

Activating and living our Mission in a meaningful way in our communities!



'We are neighbors serving neighbors.' Amy Arthur, RN



Listen to community to design implementation plan

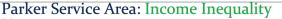


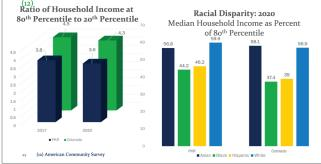


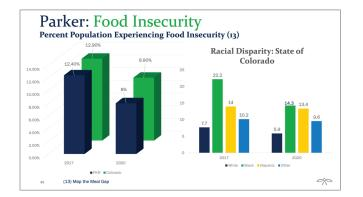


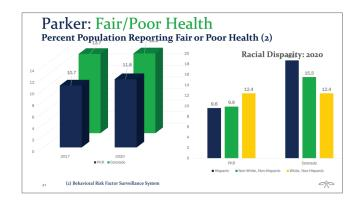
Health indicator	2017 CRAH	2020 CRAH	2017 PKR	2020 PKR	State of CO 2017	State of CO 2020
Air pollution (Avg Daily Particulate Matter) (6)	7.0	4.9	7.7	7.0	5.4	4.9
Injury Deaths (per 1000) (7)	2.2	2.6	2.6	3.1	3.3	3.8
Violent Crime (per 100,000) (8)	79.0	108.0	224.6	253.4	308.7	326.1
Homicides (per 100,000) (7)	0.9	0.9	3.0	3.3	3.6	4.0
Motor Vehicle Crash and Alcohol Impaired Deaths (per 1000) (7)	0.4	0.4	0.4	0.5	0.8	0.8

Health indicator	2017 CRAH 6.4%	2020 CRAH 4.9%	2017 PKR 13.2%	2020 PKR 9.3%	State of CO 2017 14.0%	State of CO 2020 10.3%
Uninsured Adults (9)						
Uninsured Children (9)	4.0%	2.9%	5.4%	4.7%	5.9%	4.8%
Primary Care Physicians (per 1000) (10)	0.6	0.65	0.74	0.75	0.76	0.80
Federally Qualified Health Centers (per 100,000) (11)	51.4	78.4	81	108.9	86.3	115.3
Mental Health Providers (per 1000) (10)	0.82	1.27	1.95	2.86	2.7	3.7
Dentists (per 1000) (10)	0.58	0.63	0.81	0.93	0.72	0.81









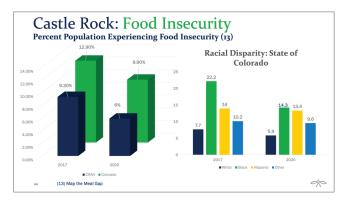


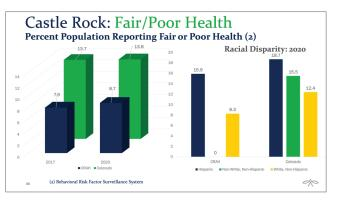
Castle Rock Service Area: Income

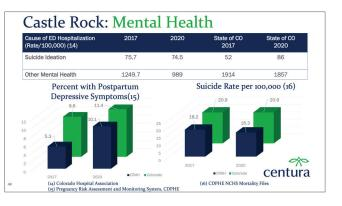


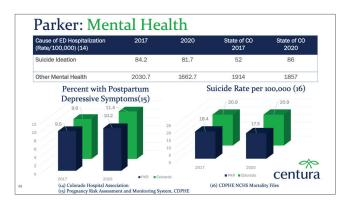
3.5 3 2.5 1.5 1 0.5











Prioritization Method: Hanlon Method

- Please rank these health issues based upon the following, Scale of 1(low) to 4(high): • Size
- oSeriousness
- oAlignment with Community Efforts
- We will use formula to calculate rankings of health issues in order of priority

Questions and DiscussionWhat stood out for you among the health indicators? Are the health priorities we previously identified still a priority in our community?

Ranking Time (Size, Seriousness, Alignment)

- Mental Health and Access
- to Care • Substance Use
- (Tobacco/Alcohol/Other)
- Food Insecurity/Access to Healthy Affordable Food
- Intentional

 Access to Care Primary Care
 Access to Care - Oral

• Health Equity

Health

• Injury Prevention –

Injury Prevention –

Unintentional

- Physical Activity
- Air Pollution
- https://www.surveymonkey.com/r/CenturaCHNA



Next Steps

53

- Survey sent out electronically with presentation for additional input
- Asset and Gap Analysis of Top Priorities
- By June 30: CHNA Priorities Approval by Hospital Board of Directors
- Develop Community Health Implementation Plan (CHIP) with Community
- By November 15: CHIP Approval by Hospital Board of Directors



We extend the healing ministry of Christ by caring for those who are ill and by nurturing the health of the people in our communities. centura

